GLASGOW CITY COUNCIL ANNUAL ACCOUNTS

For the year ended 31 March 2021

GLASGOW CITY COUNCIL

Annual Accounts for the Year ended 31 March 2021

Со	ntents	Page
•	Management Commentary	3
•	Statement of Responsibilities	17
•	The Financial Statements	19
•	Comprehensive Income and Expenditure Statement	21
•	Movement in Reserves Statement	22
•	Balance Sheet	23
•	Cash Flow Statement	24
•	Notes to the Financial Statements	
	Note 1 - Statement of accounting policies Note 2 - New standards issued but not yet adopted Note 3 - Critical judgements made in applying accounting policies Note 4 - Assumptions about the future and other sources of estimation uncertainty Note 5 - Expenditure and Funding Analysis Note 6 - Reserves Note 7 - Adjustments between accounting basis and funding basis under regulation Note 8 - Transfers to or from statutory reserves Note 9 - Subjective analysis Note 10 - Material items Note 11 - Education Services - Public Private Partnership Note 12 - Trading Operations Note 13 - Pension costs Note 14 - Grant income Note 15 - Agency income and expenditure Note 16 - Auditor remuneration Note 17 - Related party transactions Note 18 - Operating leases Note 19 - Long-term assets Note 20 - Property, Plant and Equipment Note 21 - Heritage assets Note 22 - Intangible assets Note 23 - Assets held for sale	25 36 36 37 38 39 43 45 46 47 47 48 49 55 55 56 56 57 58 62 63 63 64
	Note 24 - Net short-term debtors Note 25 - Cash and cash equivalents Note 26 - Short-term creditors Note 27 - Provisions Note 28 - Financial instruments Note 29 - Deferred liabilities Note 30 - Contingent liabilities Note 31 - Events after the balance sheet date Note 32 - Cash flow statement - Operating activities Note 33 - Cash flow statement - Investment activities Note 34 - Cash flow statement - Financing activities	65 65 65 66 66 71 71 72 73 73

Co	entents (continued)	Page
•	Council Tax Income Account	74
•	Non-Domestic Rates Income Account	75
•	Common Good Fund	76
•	Sundry Trusts and Funds	81
•	Group Financial Statements	85
•	Group Comprehensive Income and Expenditure Statement	87
•	Group Movement in Reserves Statement	88
•	Group Balance Sheet	89
•	Group Cash Flow Statement	90
•	Notes to the Group Financial Statements	
•	Note 1 - Group accounting policies Note 2 - Assumptions about the future and other sources of estimation uncertainty Note 3 - Group Expenditure and Funding Analysis Note 4 - Combining entities Note 5 - Nature of combination Note 6 - Reporting authority adjustments to align to IFRS Note 7 - Financial impact of consolidation Note 8 - Non-material interest in subsidiaries, associates and joint committees Note 9 - Group subjective analysis Note 10 - Pension costs Note 11 - Minority interest Note 12 - Taxation Note 13 - Long-term assets Note 14 - Investment property Note 15 - Fair value measurement of assets and liabilities Note 16 - Investments / Liabilities in associates and joint boards Note 17 - Cash and cash equivalents Note 18 - Deferred grants Note 19 - Charitable reserves Annual Governance Statement	91 92 93 95 101 101 102 104 105 109 110 111 112 113 113 113
•		
•	Remuneration Report	124
•	Independent Auditors Report	140
•	The Scottish Public Services Ombudsman	149

Management Commentary

Introduction

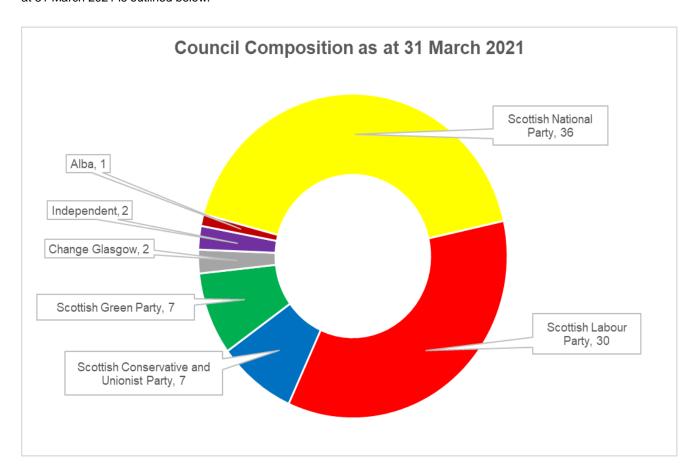
Glasgow City Council is the main provider of services to the city's growing population of 633,120 residents and those who visit, work and do business in the city. Our resources are focused on the provision of Education, Social Work and other services, as well as supporting investment in the city's infrastructure.

This publication represents the Annual Accounts of both Glasgow City Council (the council) and its group for the year ended 31 March 2021, which have been compiled in accordance with the Code of Practice on Local Authority Accounting in the United Kingdom 2020/21 (the Code). The Code is based on International Financial Reporting Standards (IFRS), with interpretation appropriate to the public sector.

These accounts reflect the impact of Covid-19 and the various restrictions implemented during the year.

Political Structure

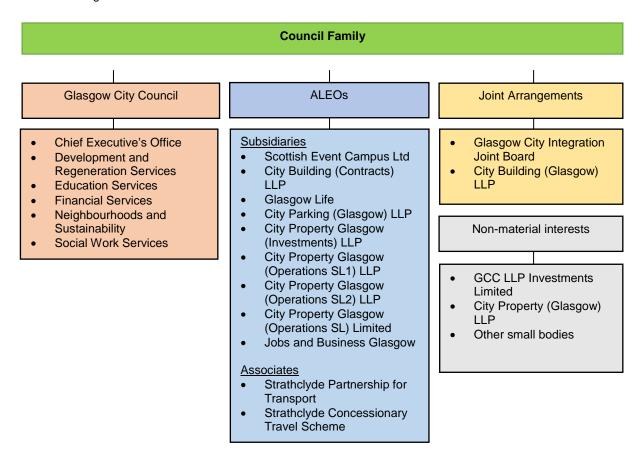
The city council is made up of 23 multi-member wards, electing 85 councillors. The make-up of the council as at 31 March 2021 is outlined below.



No formal coalition agreements are in place and the Scottish National Party have formed a minority administration.

Organisational Structure

The city council is organised to deliver its services through direct service provision, arms-length external organisations (ALEOs) and various partnership arrangements. This structure reflects the most effective means of delivering services and is governed through the management structures of the council. The council refers to this structure as the "Council Family". The financial results of each member of the council family are incorporated within the council's group accounts in line with proper accounting practice. The key elements of the current organisational structure of the council is as follows.



Full details of the ALEOs, joint arrangements and non-material interests can be found in the council's group accounts on pages 85 to 113.

Strategic Objectives

The council's <u>Strategic Plan 2017 to 2022</u> was approved at Council on 2 November 2017. This sets out the council's vision to have a world class city with a thriving, inclusive economy where everyone can flourish and benefit from the city's success. The Plan sets out 7 cross cutting themes:

Council Strategic Plan							
A Thriving Economy	A Virbrant City	A Healthy City	Excellent and Inclusive Education	A Sustainable and Low carbon City	Resilient and Empowered Neighbourhoods	A Well Governed City that listens and responds	

Each theme has a number of outcomes that we wish to achieve over the life of the plan and in turn is supported by a number of detailed actions.

The <u>Glasgow Community Plan</u> sets out 3 focus areas (economic growth, resilient communities and a fairer more equal Glasgow) and 2 priority areas (childcare and transport). These are the important issues where we believe we can make a difference by acting with our partners.

Alignment of the Strategic and Community Plan

Community Plan Theme	ECONOMIC GROWTH	RESILIENT COMMUNITIES	A FAIRER MORE EQUAL GLASGOW
Lead Strategy	GLASGOW ECONOMIC STRATEGY	RESILIENT CITY STRATEGY	FAIRER GLASGOW STRATEGY
Specific Aspects of the Strategy Community Planning will focus on	 Raising Health Skills for all Linking Education to Employment opportunities Ensuring Inclusive Growth is part of city deal/master planning of projects 	 Mental health and wellbeing Social isolation Empowering Glaswegians 	 Attitudes Child poverty Participation Work and worth
Linked Council Strategic Plan Themes	 A Thriving Economy A Healthier City Excellent and Inclusive Education A Vibrant City A Sustainable and Low Carbon City 	 Resilient and Empowered Neighbourhoods A Healthier City Excellent and Inclusive Education A Well Governed City that Listens and Responds 	A Healthier City A Thriving Economy A Well Governed City that Listens and Responds Excellent and Inclusive Education A Vibrant City
Linked Council Strategic Plan Commitments that Deliver Community Plan Priorities	Deliver Economic Strategy and City Deal Ensure Benefits to Glaswegians Improve Attainment Improve % Positive Destination Employer Connections Community Learning Tourism and Visitor Strategy Cultural Strategy	Neighbourhood Empowerment Participatory Budgeting Invest in Community Facilities Community Asset Management Volunteers/skills City Charter Consult on Service Redesign Review Funding to 3rd Sector Liveable communities Planning and licensing decisions Local festivals fund Housing	Address Child Poverty, Summer Schemes and Free School Meals Support for Carers Age Friendly Financial Inclusion Strategy Employment Programmes Cost of the School Day Outdoor Play Equality and Diversity in Education Financial inclusion

Performance Management

Our <u>Corporate Performance Management Framework</u> sets out our approach to reporting on performance at both a corporate and service level to ensure that we can monitor and report progress against the council's commitments and programmes, improve benchmarking reporting and activity, and streamline how we gather residents' views on services.

The target audience for much of the reporting output is the City Administration Committee (CAC), the Operational Performance and Delivery Scrutiny Committee (OPDSC), the Finance and Audit Scrutiny Committee (FASC) and the Council Management Team (CMT). Information is also provided to other committees and to the public, as part of our Public Performance Reporting arrangements.

A number of reports form the core of the framework including the council's Strategic Plan and the Annual Performance Report (APR), Annual Service Plan and Improvement Reports (ASPIRs), the Glasgow Community Plan and associated performance reports, Equality Outcomes, Equality Monitoring reports and Local Government Benchmarking Framework Indicators and activity. Our performance information is hosted on a performance page on our website.

In March 2020 the council introduced revised decision making arrangements in response to Covid-19. This resulted in the suspension of all committees except CAC for a temporary period and an increase in delegations to officers. As we emerged from the emergency response phase of the pandemic, CAC agreed at its meeting of 6 June 2020 to the reinstatement of the OPDSC and FASC. FASC worked within its current remit without amending the terms of reference and continued to focus on monitoring the financial performance of the council and the ALEOs and the performance of audit and inspection, including the impact of Covid-19 on those areas. OPSDC also continued to work within its current terms of reference and focussed its scrutiny on the current operational response and recovery. In line with the Centre for Public Scrutiny guidance, OPDSC's work plan focused initially on the service areas under most pressure in response and recovery. Meeting papers were short and the business conducted remotely mainly through oral presentations.

Services have reviewed the impact of the pandemic on the current Council Plan commitments and timescales, particularly in light of the impact of Covid-19; in order to better reflect strategies, decisions and policies agreed by council since 2017. This process identified no significant revisions or amendments to commitments and actions have been updated as they are every year. Services will report changes to city policy committees as part of their ASPIRs over May and June 2021.

In response to the pandemic the Chief Executive's Renewal and Recovery Plan was produced and is currently monitored by a cross council Board. It is a high level plan incorporating the council's established vision, values and outcomes, the original Council Strategic Plan, the Renewal framework and council decisions. In addition outcomes have been expanded to reflect the key priorities of tackling child poverty, driving inclusive growth and tackling the climate emergency through existing strategies.

On 15 September 2021 OPDSC received the <u>Council Strategic Plan Progress Report 2020/21</u> which outlined progress across each of the council's 105 strategic plan commitments and the 231 associated actions. A summary of the status of each of these actions is outlined below:

Status	No	
Complete – Action completed	99	43%
Green - Progress is as expected. It is estimated that the agreed commitment will be achieved by 2022 or earlier	106	45%
Amber - There are some areas of slippage in targets and/or timescales.	25	11%
Red - Progress does not appear to be as originally agreed in the action or there are circumstances that have prevented delivery of the action.	0	0%
Unavailable at the time of reporting	1	1%
Total	231	100%

Further detail on the progress of individual commitments is contained within this report.

The Council Plan 2017 to 2022 will continue to be monitored through the Annual Performance Report and through service reporting to OPDSC until March 2022.

Best Value Audit Report

Audit Scotland's Best Value Assurance Report (BVAR) was presented to full council on 13 September 2018 with the findings and recommendations noted and the Best Value Action Plan approved. The report contained seven recommendations across the following themes:

- Continued refinement of the corporate Performance Management Framework
- Continued partnership working to implement the Homelessness Strategy; to further strengthen relationships with the third sector, and to deliver locality planning and encourage community engagement
- Further consideration of the potential impact of Equal Pay claims
- Monitoring of benefits realised from transformation activity and changes to the Council Family structure.

The final action plan update was provided to FASC on 11 March 2020. The report noted that progress has been made in each of the seven recommendations and the majority of the specific agreed actions are complete. In some areas the actions form part of longer-term ongoing plans and strategies, the progress of which will continue to be overseen by, and reported to, existing governance structures, including the CMT and CAC.

Risk Management

In May 2018, a new <u>Corporate Risk Management Policy and Framework</u> was launched which refreshed the council's approach to risk management and its importance as a core part of strategic planning, decision making, programme and project management, business continuity and Health and Safety.

The Corporate Risk Register contains a total of 26 risks and each has been aligned to the seven strategic themes within the Council's Strategic Plan. A primary alignment has been identified but, given their crosscutting nature, a number of risks align to several strategic themes. The corporate risk register has also been updated to reflect the uncertainties and threats to the council's strategic objectives arising from Covid-19.

There are 8 risks assessed as very high i.e. those with a risk score of 15 and over, as listed below by theme:

Theme: A Vibrant City

Title: Failure to maximise Glasgow's cultural and sporting assets to aid the City's social and economic recovery and advance the health and wellbeing of Glaswegians

Risk:

Glasgow's cultural and sporting assets are not maximised to contribute to the social and economic recovery of the city and advance the health and

- Glasgow Life Business and Budget Plan,
- Glasgow's Tourism and Visitor Plan
- Glasgow's Cultural Plan

wellbeing of Claswagians	Classica Frants Charles
wellbeing of Glaswegians	Glasgow Events Strategy
	Heritage Strategy
•	Burrell Collection Refurbishment
	Kelvin Hall Phases I and II
	Pollok Park Heritage Strategy
	Mackintosh 2018-28
	Sport and Active Glasgow
	Co-location of Local Services Strategies
	Reading and Literacy programmes.
	Contemporary Art Strategy
	Music Strategy
	Euro 2020
	Cycling World Championships 2023

Theme: A Healthier City
Title: Poverty and Inequal

The council and citizens may be impacted by
continued social inequality and poverty

Mitigating Actions and Strategies:

- Implementation of key economic and development strategies
- Re-provisioning of Care Homes
- Sustainable Glasgow
- Poverty Leadership Panel
- Local Child Poverty Action Plan
- Holiday Food Programme
- The Financial Inclusion Strategy 2020 to 2025
- Covid-19 Renewal Programme
- Glasgow Employability Strategy
- Young Person's Guarantee

Title: Duty of care to children and vulnerable adults

Risk:

Risk:

Failure to fulfil duty of care to children and vulnerable adults

- Local Social Work performance management and supervision systems in place
- Adult and Child Protection Committees
- Quarterly meeting of HSCP Chief Officers' group
- Monthly review of adult and child protection management information at appropriate HSCP leadership and governance groups
- Half yearly local management review process overseen and coordinated by Child Protection team
- Multi-agency adult and child protection training programmes
- Regular Criminal Justice review of practice
- Liaison with national and local partners to review activity

 Memorandum of Understanding in place between statutory agencies and reviewed annually

Theme: Excellent and Inclusive Education

Title: Educational Attainment

Risk:

Young people leaving council education establishments may not have achieved their full potential or secure positive destinations

Mitigating Actions and Strategies:

- Attainment funding included in Glasgow's Improvement Challenge 2015-2020
- Raising Attainment and Closing the Gap Toolkit-Local Improvement Groups
- Effective use of Education Scotland quality frameworks

Theme: A Sustainable and Low Carbon City

Title: Inaction / insufficient response to climate and ecological emergency

Risk:

The council may fail to take sufficient action in response to the declared climate and ecological emergency and to meet the revised carbon neutrality target by 2030

- Declaration of climate and ecological emergency
- Development of an implementation plan to respond to the Climate Emergency Working Group
- Investment in a new fleet of 63 e-bikes for hire under the Next Bike scheme
- Partnership working with Scottish Power to focus on installation of more electric vehicle charging points
- Glasgow has already met and exceeded carbon reduction targets for 2020 under the Energy and Carbon Masterplan
- Implementation of the Zero Waste Plan
- Implementation of Sustainable Glasgow initiatives including establishment of four thematic hubs
- Operation of Glasgow Recycling and Renewable Energy Centre will divert up to 90% of input waste from landfill
- Development of Low Emission Zone
- Spaces for People programme
- Circular Economy Route Map
- · Carbon literacy training
- Climate Ready Clyde adaptation partnership

Theme: Well Governed City That Listens and Responds

Title: Fiscal Uncertainty

Risk:

There may be a reduction in funding / income to the council

Mitigating Actions and Strategies:

- Robust budgetary control and reporting to CAC and FASC including the financial impact of Covid-19
- Assurance framework supported by Internal and External Audit
- Financial Regulations and Financial Management Code of Practice
- Dialogue with the Scottish Government
- Continuing development of more effective partnership working
- · Spending controls and monitoring
- Financial Management Steering Group
- VAT oversight by the council's VAT Officers
- Outturn report shows contribution to reserves
- Funding Strategy for Equal Pay obligations to phase financial impact over time
- Additional funding from the Scottish Government to mitigate the financial impact of Covid-19
- Through COSLA, the council is lobbying for further funding to mitigate the full ongoing impact of Covid-19

Title: Significant Industrial Action

Risk:

There may be significant industrial action

Mitigating Actions and Strategies:

- Regular meetings with Trade Unions
- Involvement of external bodies
- Staff communication
- Close monitoring of budget options going forward

Title: Failure to deliver the Capital Investment Programme

Risk:

The council may fail to deliver the Capital Investment Programme, to time, budget and specification

- The council's model for monitoring the Capital Investment programme is robust and mature
- A robust programme governance framework is in place, underpinned by the Corporate Project Management Toolkit
- The financial performance monitored and reported to CAC and FASC
- All potential funding sources are explored
- CAC has approved a process for the engagement with contractors regarding the impact of Covid-19.

All risks are reviewed on a six monthly basis by the Corporate Governance Unit and informed by the Corporate Risk Management Forum which consists of service representatives.

Individual Services maintain and report their own risk registers to their management teams with the corporate risk register reported to the Corporate Management Team and thereafter to FASC. The latest report was considered by FASC on 5 May 2021. The full report can be found here: <u>Half Yearly Corporate Risk</u> Management Report.

Financial review

The financial review outlines some of the key financial issues affecting the council during the year and the overall financial position of the council, in line with the reporting requirements of the Code.

Council Services

In 2020-21 the council managed its operational net expenditure within its overall budget. During the year service budgets were adjusted to remove any variances related to Covid-19 and focus on operational performance. At outturn, overspends were reported within Education Services and Neighbourhoods and Sustainability offset by underspends within Development and Regeneration Services.

The key reasons for these variances are outlined below:

- Education Services reflect overspends relating to increasing pupil rolls affecting employee costs offset by savings in early years graduate recruitment
- Neighbourhoods and Sustainability reflects overspends due to a downturn in national recycling income and an underlying shortfall in commercial refuse collection income
- Development and Regeneration Services reflect underspends in the property and land services division
 mainly due to supplies and services and increased income within building standards and planning
 services

Financial pressures across service budgets were closely monitored and corrective action was identified by Executive Directors to contain net expenditure within approved budgets as far as possible. This process was supported by the establishment of the probable outturn and the provision of updates throughout the year.

Services have spent between 97.9% and 101.0% of their final budget resulting in a net overspend in total net direct service expenditure of £1.0m.

These costs are inclusive of £83.0m net financial implications within services associated with Covid-19. These implications have been fully funded by the Scottish Government in 2020/21.

Integration Joint Board

The Glasgow City Integration Joint Board (IJB) assumed responsibility for the planning and commissioning of health and social care services within the city on 1 April 2016. While the financial position of Social Work Services continues to be monitored through the council's existing reporting structures the overall financial position is now the responsibility of the IJB.

The financial outturn for the IJB reflects an underspend of £75.2m. This reflects an operational underspend of £17.9m within the IJB related mainly to vacancies, the impact of Covid-19 on demand and delivery of services including prescribing. Of this sum £10.0m relates to health services and £7.9m relates to council services. In addition there are £57.3m of local and national priorities which will not be completed until future financial years and require funding to be carried forward. This relates to ring-fenced funding which has been received to meet specific commitments and must be carried forward to meet the conditions attached to the receipt of this funding. This is higher than normal and reflects both the scale of the funding received and the timing of this funding. In the second half of the financial year £115m of funding was received, compared to £8.0m the year before. The timing of this funding has made it difficult to secure full spend before the financial year end.

Additional costs associated with the impact of Covid-19 amounted to £45.8m for the financial year 2020/21. These costs are being met by the Scottish Government and therefore have no impact on the financial position outlined above.

In line with proper accounting practice this underspend is reflected within the council's accounts as a prepayment of income from the IJB. This has no net impact on the council's overall financial position.

Funding

The principal sources of finance utilised by the council in 2020/21 were General Revenue Grant of £1,197.255 million, Non-Domestic Rate Income of £238.445 million and capital grants and contributions of £125.927 million provided by the Scottish Government and Council Tax of £231.895 million raised from local taxpayers.

Council Tax income is the only significant funding source within the council's control, albeit restricted by the Scottish Government's budget commitments in recent years. This funding represents only around 14% of total revenue funding, limiting the council's capacity to vary expenditure through raising Council Tax income.

In year collection levels for Council Tax amounted to 92.13% (2019/20 94.36%). This will have been affected by the impact of Covid-19 and the suspension of recovery activity in the early part of 2020/21. The actual value of Council Tax income received was £231.895 million, £4.237 million less than budgeted (2019/20 £6.390 million more than budgeted). This shortfall has however been offset by additional Scottish Government grant to support lost income due to the impact of Covid-19.

The Scottish Government operates a pooling arrangement for the collection and re-distribution of Non-Domestic Rates Income, whereby the council acts as an agent, collecting income on its behalf. A 'pool' account is maintained and reported by the Scottish Government, outlining the amount collected on its behalf by councils and the amount re-distributed to authorities. The amount retained by local authorities reflects the amount raised within their local area. The balance of government funding is provided by amending the amount of General Revenue Grant received to meet the total government funding available.

The council received a total of £238.445 million in 2020/21. In year collection amounted to 89.42% (2019/20 98.00%). This again reflects the impact of Covid-19 on collection levels during the year.

Trading Accounts and Related Companies

The Local Government in Scotland Act 2003 created a requirement to maintain statutory trading accounts and report on the performance of significant Trading Operations in a best value environment. The Area Operations Trading Operation reported a surplus of £1.954 million, and the Transport Trading Operation reported a surplus of £0.785 million, both of which are ahead of budget.

In terms of the statutory requirement to break-even over a three year period, both Trading Operations reported a surplus over the current cycle. Note 12 on page 48 summarises the performance of the Trading Operations.

The council estimated receiving surpluses totalling £6.000 million from City Building (Glasgow) LLP and City Building (Contracts) LLP, however, due to the impact of Covid-19 no surplus was returned. This shortfall has however been offset by additional Scottish Government grant to support lost income due to the impact of Covid-19.

Financing Costs

Financing costs (see note 1.11 on page 27) associated with the council's debt portfolio were underspent by £12.325 million. This reflects the application of capital receipts from asset sales (£9.785 million) and the ongoing impact of lower interest rates. The capital interest rate charged by the council's Loans Fund in the year was 3.73%. The application of asset sales in the year allowed for resources to be contributed to the Culture and Recreational Fund (£5.000 million) to support ongoing cultural activities and to the Insurance Fund (£4.785 million) to meet potential future insurance liabilities.

Covid-19

During 2020/21 Covid-19 had a significant impact on the council and its operations. The council's response was to sustain as far as possible existing service provision, and specifically to target support at the most vulnerable within our community. The restrictions imposed to mitigate the impact of the pandemic resulted in council facilities being closed for long periods, a redesign of existing and new services to operate safely and the introduction of new working methods including home working to ensure continuity of services.

The financial impact of this response resulted in additional expenditure related to staffing, supplies, information technology and some planned savings for 2020/21 were also delayed. Income levels reduced significantly particularly in relation to sports and cultural activities, parking, returns from City Building and Council Tax.

Through the Convention of Scottish Local Authorities (COSLA) all councils analysed the financial impact of Covid-19 and entered discussions with the Scottish Government in relation to additional financial support. This resulted in additional funding being provided by the Scottish Government to support specific activities and general funding to meet the overall impact identified by councils.

The total amount of additional funding provided to Glasgow City Council amounted to over £400 million and was mainly focused on:

- · Business support grants to various types of businesses to sustain them during lockdown periods
- Education additional teaching and support staff, ICT, supplies and school meals
- Vulnerable people food provision for children and vulnerable groups, hardship payments, Scottish
 Welfare Fund and the Council Tax Reduction Scheme
- Lost income reflecting the reduction in income levels particularly in relation to sport and cultural, parking, and other income streams

In addition to the above the Scottish Government introduced a Non-Domestic Rates (NDR) relief for 2020/21 for businesses in the retail, hospitality, leisure and airport sectors. This is estimated to have been worth £159 million to this sector within Glasgow.

Comprehensive Income and Expenditure Statement

The Comprehensive Income and Expenditure Statement records an accounting net income of £6.983 million. This is represented by a decrease in Unusable Reserves of £95.193 million and an increase in Usable Reserves of £102.176 million (as shown in the Movement in Reserves Statement and detailed in note 6, page 39 to 42).

The Financial Statements show an increase in the General Fund Reserve balance of £84.715 million for the year. This results in a total General Fund Reserve balance of £240.121 million. Having accounted for earmarked reserves of £205.646 million, General Fund unearmarked reserves total £34.475 million, which represents 2.1% of the net budgeted expenditure. The council's policy remains to maintain balances at 2% of the net budgeted expenditure over the medium term.

Balance Sheet

The council's Balance Sheet shows Net Assets of £1,620.672 million as at 31 March 2021 (2019/20 £1,613.689 million).

Long-term assets amount to £4,877.646 million as at 31 March 2021 (2019/20 £4,868.721 million) and mainly reflect Property, Plant and Equipment and Heritage assets.

The Financial Statements reflect provisions for anticipated future liabilities including the estimated costs of former landfill site decommissioning, equal pay settlements and the council's schools PPP scheme. Council Tax debtors of £14.682 million (2019/20 £14.893 million) have been written off in accordance with the council's policy of writing off such debt more than five years old from the Balance Sheet. In addition, sundry debtors over two years old totalling £3.571 million (2019/20 £4.180 million) have been written off in the year in accordance with the council's accounting policy. In both cases these debts were fully provided for in previous years and the council continues to pursue collection.

The council's total debt outstanding amounts to £1,447.587 million (2019/20 £1,498.703 million). The majority of the council's borrowing comes from the Public Works Loans Board (PWLB), with the remainder coming from Lender Option Buyer Options (LOBOs), market borrowing and temporary borrowing from various public bodies and financial institutions. The management of this debt is governed by the council's Treasury Management Strategy which is approved annually by the City Administration Committee.

Council employees are entitled to join the Local Government Pension Scheme (LGPS) or, for teachers, the Scottish Teachers' Superannuation Scheme (STSS). The STSS is accounted for as a defined contribution scheme and, therefore, the Annual Accounts show the amounts contributed by the council to the scheme in the year. The LGPS is a defined benefit scheme, requiring an actuarial assessment of the council's overall assets and liabilities to be included in the Annual Accounts. The 2020/21 actuarial report shows a £97 million increase in the net pension liability, which is £1,147 million as at 31 March 2021.

Capital expenditure and sources of finance

The council's capital expenditure and sources of finance are detailed in note 19.5 on page 59. Gross capital expenditure for the year totalled £140.938 million. Of the total expenditure, £127.603 million was met from government grants, revenue contributions and other receipts. This results in a balance of £13.335 million to be met from borrowing. The council has an capital reserve fund to provide resources for tackling investment priorities within the authority. The balance on this fund at 31 March 2021 was

£15.364 million (see note 8 on page 45). Capital receipts from asset sales achieved during the year totalled £9.785 million.

Prudential indicators

The Capital Financing Requirement (CFR) defines the underlying need to borrow for capital purposes. As at 31 March 2021, the CFR was £2,344 million, while gross external borrowing stood £257 million lower at £2,087 million. This is a measure of prudence, demonstrating that borrowing has only been undertaken for capital investment purposes and to meet short-term cash flow requirements. It is also reflective of the council's Treasury Management Strategy, where it has been deemed prudent to make use of internal funds held for longer-term purposes, to minimise exposure to investment risk.

The Ratio of Financing Costs to Net Revenue Stream provides an indication of affordability of capital investment. As at 31 March 2021, the ratio of financing costs to net revenue stream was 7.10%. The council's ability to service the borrowing costs is integral to capital investment decisions. Both capital and revenue budget forecasts are therefore inextricably linked, with the revenue implications of capital investment plans reflected within the council's revenue budget forecasts.

Group accounts

The Code requires the council to include summary Group Accounts in the Annual Accounts, showing the joint financial position of the council and its subsidiaries and associates. The Group Balance Sheet shows Net Assets of £1,722.359 million as at 31 March 2020 (2019/20 £1,720.310 million).

The 2020/21 Annual Accounts show an overall group pension liability of £1,282.243 million. These liabilities, falling due in future years, will be financed by future years' annual pension contributions and returns on investments. It is expected that future revenue streams, aligned with the group's budget process and service reform programme, will provide sufficient resources to finance future liabilities.

Outlook

Moving into 2021/22 the council will focus on recovery from Covid-19. The council renewal programme will reflect on the experiences of the previous year and identify how our workforce, infrastructure, technology and processes need to adapt to meet the needs of the city in a post Covid-19 environment. Underpinning all of these activities will be a process of customer and community engagement and prudent control of the council's financial resources.

The council will continue to face significant financial challenges from anticipated funding gaps between revenues from central government and local taxation and increasing demand for council services and other cost pressures. The latest projection identifies gaps of £38.2m and £38.0m in 2022-23 and 2023-24 respectively. The council will be preparing its financial forecasts for the next three years and undergoing the normal budget process to consider the appropriate action to address any projected financial shortfalls.

The ongoing council family review will see a number of structural changes in 2021/22 with economic development activities currently within Development and Regeneration Services and elements of business support within Jobs & Business Glasgow being consolidated and incorporated within the Chief Executive's Office and catering and facilities management currently within Development and Regeneration Services being incorporated within Financial Services. The remaining elements of Development and Regeneration Services will be combined with Neighbourhoods and Sustainability to create a new service named Neighbourhoods, Regeneration and Sustainability. These changes will be implemented from 1 April 2021. In addition, the activities, assets and liabilities of City Parking (Glasgow) LLP will be transferred to the council and managed by Neighbourhoods, Regeneration and Sustainability during 2021/22. Full details of these proposals can be

found here: Council Family Review - Development and Regeneration Services and Neighbourhoods and Sustainability and Council Family Review - City Parking and Jobs and Business Glasgow

Glasgow is a host city for the postponed Euro 2020 football championships which will see Hampden host 4 matches over the summer. In parallel the city has planned a cultural programme of music, comedy and family entertainment all in a Covid-19 secure environment.

Later in the year will see world leaders meet in Glasgow for the COP26 conference at the Scottish Event Campus. The conference will aim to reach agreement on how to tackle climate change. More than 190 world leaders are expected to arrive in Scotland, together with tens of thousands of negotiators, government representatives, businesses and citizens for twelve days of talks.

Councillor Susan Aitken
Leader of the Administration

Annemarie O'Donnell
Chief Executive

Martin Booth BA FCPFA MBA Executive Director of Finance

Further information on the Annual Accounts, or on any aspect of the council's finances, can be obtained from the Executive Director of Finance, City Chambers, Glasgow G2 1DU. Telephone 0141 287 3837 or e-mail financial@glasgow.gov.uk.

Statement of Responsibilities

1. The Council's Responsibilities

The council is required to:

- Make arrangements for the proper administration of its financial affairs and to ensure that the proper
 officer of the council has responsibility for the administration of those affairs (section 95 of the Local
 Government (Scotland) Act 1973). In this council, that officer is the Executive Director of Finance;
- Manage its affairs to secure economic, efficient and effective use of resources and safeguard its assets;
- Ensure the Annual Accounts are prepared in accordance with legislation (the Local Authority Accounts (Scotland) Regulations 2014 and the Coronavirus (Scotland) Act 2020), and so far as is compatible with that legislation, in accordance with proper accounting practices (section 12 of the Local Government Scotland Act 2003); and
- Approve the Annual Accounts for signature.

I certify that the Annual Accounts have been approved for signature by the City Administration Committee at its meeting on 2 December 2021.

Councillor Susan Aitken Leader of the Administration

2. The Executive Director of Finance Responsibilities

The Executive Director of Finance is responsible for the preparation of the council's Annual Accounts, in accordance with proper practices, as required by legislation and as set out in the Code of Practice on Local Authority Accounting in the United Kingdom (the Code).

In preparing the Annual Accounts, the Executive Director of Finance has:

- Selected suitable accounting policies and then applied them consistently;
- Made judgements and estimates on a reasonable basis;
- · Complied with legislation; and
- Complied with the Code (in so far as it is compatible with legislation).

The Executive Director of Finance has also:

- Kept adequate accounting records, which were up to date; and
- Taken reasonable steps for the prevention and detection of fraud and other irregularities.

I certify that the financial statements give a true and fair view of the financial position of Glasgow City Council and its group as at 31 March 2021 and the transactions for the year then ended.

Martin Booth BA FCPFA MBA Executive Director of Finance

The Financial Statements

A summary of the main financial statements is provided below.

Comprehensive Income and Expenditure Statement - shows income and expenditure incurred in the year relating to the provision of council services, financing and investing activities, taxation and grant income, and other unrealised gains and losses. In total, this reflects the movement in the overall council reserves shown in the Balance Sheet but excludes the statutory adjustments to the General Fund balance.

Movement in Reserves Statement - summarises the movement in the different reserves held by the council, analysed into Usable Reserves (that is, those that can be applied to fund expenditure or reduce local taxation) and Unusable Reserves, required by statute or regulation to adjust between proper accounting practice and the funding basis (these reserves are not available to fund expenditure or reduce local taxation). The 'Surplus or (Deficit) on the Provision of Services' line shows the true economic cost of providing the council's services, more details of which are shown in the Comprehensive Income and Expenditure Statement. This is different from the statutory amounts required to be charged to the General Fund balance for Council Tax setting purposes. The main statutory adjustments to the General Fund balance relate to capital investment (which is accounted for as it is financed, rather than when the fixed assets are consumed) and retirement benefits (which are charged as amounts become payable to pension funds and pensioners, rather than as future benefits are earned). The 'Net Increase or (Decrease) before transfers to other statutory reserves' line shows the statutory General Fund balance before any discretionary transfers to or from statutory reserves undertaken by the council. The opening and closing reserves reflect the balances shown in the Balance Sheet.

Balance Sheet - represents the value of the assets and liabilities of the council as at 31 March. The Net Assets (assets less liabilities) are matched by the total Usable and Unusable Reserves. Usable Reserves are those that the council may use to fund expenditure or reduce local taxation, subject to the need to maintain a prudent level of reserves and any statutory limitations on their use (for example the Capital Reserve Funds may only be used to fund capital expenditure or repay debt).

Unusable Reserves are those that the council is not able to use to provide services and include reserves that hold unrealised gains and losses (for example, the Revaluation Reserve), where amounts would only become available to provide services if the assets are sold; and reserves that hold timing differences (for example, the Pension Reserve), where amounts will fall to be paid when they are due and not when they are earned. The effect of these reserves is shown in the 'Adjustments between accounting basis and funding basis under regulations' line within the Movement in Reserves Statement.

Cash Flow Statement - details the changes in cash and cash equivalents of the council during the reporting period. The statement shows how the council generates and uses cash and cash equivalents by classifying cash flows as operating, investing and financing activities. The amount of net cash flows from operating activities is a key indicator of the extent to which the operations of the council are funded by way of taxation and grant income, or from the recipients of services provided by the council. Investing activities represent the extent to which cash outflows have been made for resources which are intended to contribute to the council's future service delivery. Cash flows arising from financing activities are useful in predicting claims on future cash flows by providers of capital to the council.

Other statements - there are a number of other statements included in the Annual Accounts, which provide more detail behind the main statements outlined above.

Statement	Information provided
Council Tax Income Account	Council Tax collectable by the council and the basis on which it is levied.
Non-Domestic Rates Income Account	Non-Domestic Rates Income collectable by the council and the amount contributable to the national pool.
Common Good Fund	Funds held under statute for the people of Glasgow. Expenditure from the fund does not represent a charge to council tax payers and primarily meets the costs of civic ceremonies and hospitality for distinguished visitors to the city.
Sundry Trusts and Funds	The income and expenditure in respect of donations made by individuals and organisations. The Balance Sheet shows the balance on these funds as at 31 March, represented by investments and other net assets.
Group Financial Statements	Consolidates the Financial Statements of the council and its subsidiaries, associates and joint boards. The Group Financial Statements comprise the same primary statements as the council: Comprehensive Income and Expenditure Statement, Movement in Reserves Statement, Balance Sheet and Cash Flow Statement.

Comprehensive Income and Expenditure Statement for the Year ended 31 March 2021

2019/20 Expenditure £000	2019/20 Income £000	2019/20 Net Expenditure £000	Service	Note	2020/21 Expenditure £000	2020/21 Income £000	2020/21 Net Expenditure £000
113,807	(15,598)	98,209	Chief Executive's Office		128,684	(20,163)	108,521
218,240	(173,401)	44,839	Development and Regeneration Services		203,351	(152,271)	51,080
691,347	(83,497)	607,850	Education Services		748,155	(106,064)	642,091
380,783	(313,300)	67,483	Financial Services		358,247	(293,764)	64,483
234,498	(60,503)	173,995	Neighbourhoods and Sustainability		228,962	(37,786)	191,176
1,096,229	(647,329)	448,900	Social Work Services		1,127,980	(654,079)	473,901
111,230	(2,045)	109,185	Related Companies and Joint Boards		135,292	(1,721)	133,571
1,806	0	1,806	Equal Pay Obligations		438	0	438
2,847,940	(1,295,673)	1,552,267	Cost of Services		2,931,109	(1,265,848)	1,665,261
0	(3,402)	(3,402)	(Gain) or loss on the disposal of Property, Plant and Equipment		0	(5,088)	(5,088)
0	(3,402)	(3,402)	Other Operating (Income) and Expenditure		0	(5,088)	(5,088)
613	(2,815)	(2,202)	(Surplus) or deficit on Trading Operations (where not included elsewhere)	12	(499)	(2,240)	(2,739)
96,242	0	96,242	Interest payable		103,812	0	103,812
0	(102,476)	(102,476)	Interest and investment income		0	(7,525)	(7,525)
36,000	0	36,000	Net interest on the net defined benefit liability	13	26,000	0	26,000
0	0	0	Income, expenditure and changes in the fair value of investment properties		0	(557)	(557)
132,855	(105,291)	27,564	Financing and Investment (Income) and Expenditure		129,313	(10,322)	118,991
0	(879,572)	(879,572)	Non-ring fenced government grants	14	0	(1,197,255)	(1,197,255)
0	(356,234)	(356,234)	Non-Domestic Rates	14	0	(238,445)	(238,445)
0	(231,668)	(231,668)	Council Tax		0	(231,895)	(231,895)
0	(113,154)	(113,154)	Capital grants and contributions	14	0	(125,927)	(125,927)
0	(1,580,628)	(1,580,628)	Taxation and Non-specific Grant Income		0	(1,793,522)	(1,793,522)
2,980,795	(2,984,994)	(4,199)	(Surplus) or Deficit on the Provision of Services		3,060,422	(3,074,780)	(14,358)
		(39,806)	Items that will not be reclassified to the (Surplus) or Deficit on the Provision of Services (Surplus) or deficit on revaluation of Property, Plant and				(10,625)
		(497,000)	Equipment Actuarial (gains) or losses on Pension Assets and Liabilities	13			18,000
		(536,806)	Other Comprehensive (Income) and Expenditure				7,375
		(541,005)	Total Comprehensive (Income) / Expenditure				(6,983)

Movement in Reserves Statement for the Year ended 31 March 2021

	General Fund Reserve £000	Revenue Reserve Funds £000	Capital Reserve Fund £000	Capital Grants Unapplied Account £000		Total Unusable Reserves £000	Total Reserves £000
Balance at 31 March 2019	71,022	37,703	12,563	16,153	137,441	935,243	1,072,684
Movement in reserves during 2019/20:							
Total Comprehensive Income and (Expenditure)	4,199	0	0	0	4,199	536,806	541,005
Adjustments between accounting basis and funding basis under regulations (note 7)	85,267	0	0	11,582	96,849	(96,849)	0
Net Increase or (Decrease) before transfers to other statutory reserves	89,466	0	0	11,582	101,048	439,957	541,005
Transfers (to) or from other statutory reserves (note 8)	(5,082)	2,646	2,436	0	0	0	0
Increase or (Decrease) in the year	84,384	2,646	2,436	11,582	101,048	439,957	541,005
Balance at 31 March 2020	155,406	40,349	14,999	27,735	238,489	1,375,200	1,613,689
Movement in reserves during 2020/21:							
Total Comprehensive Income and (Expenditure)	14,358	0	0	0	14,358	(7,375)	6,983
Adjustments to usable reserves permitted by accounting standards	16,536	0	0	0	16,536	(16,536)	0
Adjustments between accounting basis and funding basis under regulations (note 7)	60,891	0	0	10,391	71,282	(71,282)	0
Net Increase or (Decrease) before transfers to other statutory reserves	91,785	0	0	10,391	102,176	(95,193)	6,983
Transfers (to) or from other statutory reserves (note 8)	(7,070)	6,705	365	0	0	0	0
Increase or (Decrease) in the year	84,715	6,705	365	10,391	102,176	(95,193)	6,983
Balance at 31 March 2021	240,121	47,054	15,364	38,126	340,665	1,280,007	1,620,672

Notes 6 to 8 on pages 39 to 45 provide further details on the Movement in Reserves Statement

Balance Sheet as at 31 March 2021

31 March 20 £000		Note	£000	31 March 21 £000
2,313,894	Other land and buildings		2,242,617	
88,371	Vehicles, plant, furniture and equipment		115,092	
733,875	Infrastructure assets		756,051	
23,359	Community assets		23,372	
103,111	Assets under construction		120,350	
33,524	Corporate surplus assets		43,297	
3,296,134	Property, Plant and Equipment	20		3,300,779
1,417,359	Heritage assets	21		1,417,490
0	Investment property			558
7,097	Intangible assets	22		13,263
23,512	Long-term investments	28		23,959
124,619	Long-term debtors	28		121,597
4,868,721	Long-term Assets			4,877,646
266	Short-term investments	28		30,712
2,694	Inventories			5,389
205,270	Net short-term debtors	24		260,786
55,800	Cash and cash equivalents	25		246,519
19,271	Assets held for sale	23		8,775
283,301	Current Assets			552,181
(162,869)	Short-term borrowing	28		(129,302)
(290,660)	Short-term creditors	26		(499,590)
(9,557)	Short-term provisions	27		(7,792)
0	Donated inventories account			(3,104)
(463,086)	Current Liabilities			(639,788)
(22,436)	Long-term provisions	27		(21,369)
(1,335,834)	Long-term borrowing	28		(1,318,285)
(1,050,000)	Net pensions liability	13		(1,147,000)
(666,977)	Deferred liabilities	29		(682,713)
(3,075,247)	Long-term Liabilities			(3,169,367)
1,613,689	Net Assets			1,620,672
155,406	General Fund Reserve	6,7		240,121
40,349	Revenue Reserve Funds	6,8		47,054
14,999	Capital Reserve Fund	6,8		15,364
27,735	Capital Grants Unapplied Account	6,7		38,126
238,489	Usable Reserves			340,665
1,375,200	Unusable Reserves	6,7		1,280,007
1,613,689	Total Reserves			1,620,672

The unaudited accounts were issued on 24 June 2021 and the audited accounts were authorised for publication on 2 December 2021

Martin Booth BA FCPFA MBA Executive Director of Finance

Cash Flow Statement for the Year ended 31 March 2021

2019/20 £000		Note	2020/21 £000
(4,199)	(Surplus) or Deficit on the Provision of Services		(14,358)
371,619	Adjustments to (Surplus) or Deficit on the Provision of Services for non-cash movements		(457,881)
12,892	Adjustments for items included in the (Surplus) or Deficit on the Provision of Services that are investing or financing activities		29,022
380,312	Net cash flows from operating activities	32	(443,217)
(390,658)	Investing activities	33	179,588
(17,439)	Financing activities	34	72,910
(27,785)	Net (increase) or decrease in Cash and cash equivalents		(190,719)
(28,015)	Cash and cash equivalents at the beginning of the reporting period		(55,800)
(55,800)	Cash and cash equivalents at the end of the reporting period		(246,519)

Notes to the Financial Statements

The main objective of these notes is to provide further explanation for certain aspects of the core Financial Statements.

1. Statement of accounting policies

The Financial Statements for the year ended 31 March 2021 have been prepared on the basis of recommendations made by the Local Authority (Scotland) Accounts Advisory Committee (LASAAC) and in accordance with the Code of Practice on Local Authority Accounting in the United Kingdom 2020/21 (the Code). The Code is based on International Financial Reporting Standards (IFRS), with interpretation appropriate to the public sector. The statements are designed to give a 'true and fair view' of the financial performance and position of the council and its group.

The accounting concepts of materiality, accruals, going concern and primacy of legislative requirements have been considered in the application of accounting policies. In this regard, the materiality concept means that information is included where the information is of such significance as to justify its inclusion. The accruals concept requires the non-cash effects of transactions to be included in the financial statement for the year in which they occur, not in the period in which the cash is paid or received. The going concern concept assumes that the council will not significantly curtail the scale of its operation. Wherever accounting principles and legislative requirements are in conflict, the latter shall apply.

The accounting convention adopted is historical cost modified by the revaluation of certain categories of longterm assets and the fair value of investments and pensions.

1.1. Income and debtors

Income includes all sums due to the council for the year of account. Government grants and other contributions are accounted for on an accruals basis and are recognised as income when the conditions of entitlement have been satisfied and there is reasonable assurance that the monies will be received. An impairment loss has been made for bad and doubtful debts and is recognised within Cost of Services.

Revenue is measured at the fair value of the consideration received or receivable and represents amounts receivable for goods and services provided in the normal course of business, net of discounts.

1.2. Supplies and services

Suppliers' invoices received up to 31 March 2021 are included, together with the specific accrual of invoices received after that date for material amounts, provided the goods or services were received in 2020/21. Where applicable, expenditure and income are reduced by the value of recharges to other council services under the heading inter-departmental recharges. This ensures that the cost is only reflected in the receiving service.

1.3. Long-term contracts

Where the outcome of a long-term contract can be estimated reliably, revenue and costs are recognised by reference to the stage of completion of the contract activity at the balance sheet date. This is normally measured by the proportion of contract costs incurred for work performed to date, as compared to the estimated total contract costs, except where this would not be representative of the stage of completion. Variations and incentive payments are included to the extent that they have been agreed with the customer.

Where the outcome of a long-term contract cannot be estimated reliably, contract revenue is recognised to the extent of contract costs incurred, where it is probable that they will be recoverable. Contract costs are recognised as expenses in the period in which they are incurred.

When it is probable that total contract costs will exceed total contract revenue, the expected loss is recognised as an expense immediately.

1.4. Overheads and support services

The full cost of overheads and support services are allocated to services in proportion to the benefits received, with the exception of charges to capital projects. Costs relating to capital projects incurred by services are charged to capital projects.

1.5. Employee benefits

Short-term employee benefits, such as wages and salaries and paid annual leave for current employees, are recognised as an expense in the year in which the employee renders service to the council. An accrual is made for the value of holiday entitlements earned by employees but not taken before the financial year end, which employees can carry forward into the next financial year.

Termination benefits are amounts payable as a result of a decision by the council to terminate an employment before the normal retirement date, or following an employee's decision to accept voluntary redundancy. Termination benefits are charged on an accruals basis to the Comprehensive Income and Expenditure Statement when the council is demonstrably committed to a termination.

1.6. Retirement benefits

The council participates in two formal pension schemes, the Local Government Pension Scheme, which is administered by Strathclyde Pension Fund, and the Scottish Teachers' Superannuation Scheme, which is administered by the Scottish Government.

The Local Government Pension Scheme is accounted for as a defined benefits scheme as follows:

- (i) Attributable assets are measured at fair value at the balance sheet date, after deducting accrued expenses. Attributable liabilities are valued on an actuarial basis using the projected unit method, which assesses the future liabilities of the fund discounted to their present value. Net pension assets are recognised only to the extent that the council is able to recover a surplus, either through reduced contributions in the future or through refunds from the scheme. Unpaid contributions to the schemes are recorded as creditors due within one year.
- (ii) For pension charges, the change in defined benefit asset or liability is analysed and charged to the Comprehensive Income and Expenditure Statement as follows:
 - Current service cost, past service cost and gains / losses on curtailments and settlements are included within Cost of Services;
 - Net interest on the net defined benefit liability is included within Financing and Investment Income and Expenditure; and
 - · Actuarial gains / losses are incorporated within Other Comprehensive Income and Expenditure.

The nature of the teachers' scheme prevents the council's individual share of the pension liability from being separately identified. The scheme is therefore accounted for as if it were a defined contribution scheme. Further details of pension costs can be found in note 13 on pages 49 to 54.

1.7. Value Added Tax

VAT payable is included as an expense only to the extent that it is not recoverable from Her Majesty's Revenue and Customs. VAT receivable is excluded from income.

1.8. Trading Operations

The Local Government in Scotland Act 2003 requires the council to maintain statutory trading accounts and report on Trading Operations in a best value environment. The Act requires the Trading Operations to breakeven over a rolling three year period.

Trading Operations form part of the council's overall activities and as such, their performance is reported within Financing and Investment Income and Expenditure supported by note 12 on page 48.

1.9. Service expenditure analysis

The Comprehensive Income and Expenditure Statement is presented in accordance with the council's management structure.

1.10. Charges to revenue for long-term assets

Services are debited with the following to recognise the cost of holding long-term assets during the year:

- · depreciation attributable to the assets used by the relevant service;
- revaluation and impairment losses on assets used by the service, where there are no accumulated gains in the Revaluation Reserve, against which the losses can be written off; and
- amortisation of intangible assets attributable to the service.

The council is not required to raise Council Tax to fund these items. However, it is required to make an annual loans fund principal repayment from revenue to reduce the overall borrowing requirement. Depreciation, revaluation and impairment losses and amortisation are therefore replaced by the loans fund principal, by way of an adjusting transaction between the General Fund and the Capital Adjustment Account within the Movement in Reserves Statement.

1.11. Financing costs

Repayment of debt to the consolidated Loans Fund is based on annuity principles. Repayment periods are in line with asset useful lives, for which debt has been incurred. They generally range from 5 to 10 years for major items of vehicles, plant, furniture and equipment to 40 years for infrastructure and buildings. The repayment of debt incurred in respect of significant components with specific useful lives is in line with the useful life of the component. Capital receipts from asset sales are applied in line with the council's overall financial planning model.

Interest is allocated by the Loans Fund on the basis of the debt outstanding at the start of the financial year with a proportionate adjustment in respect of borrowings or repayments during the financial year. Interest payable on external borrowings and interest receivable are accounted for on an accruals basis.

Financing costs comprise principal and interest. Interest is debited to the Financing and Investment Income and Expenditure section of the Comprehensive Income and Expenditure Statement, while the principal is debited to the General Fund through the Movement in Reserves Statement.

1.12. Leases and lease type arrangements

1.12.1. Finance leases

Leases are accounted for as finance leases when substantially all the risks and rewards relating to the leased asset transfer to the lessee. Finance leases have a number of characteristics, however, the council has determined the principal factor in defining a finance lease to be where the present value of the minimum lease payments amounts to substantially all of the fair value of the leased asset. Substantially all of the fair value will generally be at least 80%.

Property leases are classified and accounted for as separate leases of land and buildings. The council implements the requirements of International Financial Reporting Interpretations Committee 4 (IFRIC 4), to assess whether an arrangement contains the substance of a lease. This includes lease rental payments embedded within service payments, where this is significant.

The acquisition of the interest in assets under the terms of a finance lease is recognised in the Balance Sheet as a Deferred Liability at the inception of the lease, matched by a Long-term Asset. This liability is written down as rentals become payable. Rentals payable under finance leases are apportioned between principal and interest. Interest is debited to the Financing and Investment Income and Expenditure section of the Comprehensive Income and Expenditure Statement, while the principal is debited to the General Fund through the Movement in Reserves Statement.

The interest in assets disposed of under the terms of a finance lease is recognised in the Balance Sheet as a Long-term Asset. Rentals receivable under finance leases are apportioned between finance income and a reduction in the finance lease receivable. Finance income is credited to the Financing and Investment Income and Expenditure section of the Comprehensive Income and Expenditure Statement, with the balance applied to reduce the debtor.

Property, Plant and Equipment recognised under finance leases are accounted for using the policies applied generally to Long-term Assets, subject to depreciation being charged over the lease term if this is shorter than the asset's estimated useful life.

1.12.2. Operating leases

Leases that do not meet the definition of finance leases are accounted for as operating leases. Rentals payable are charged to the relevant service revenue account on a straight-line basis over the term of the lease, generally meaning that rentals are charged when they become payable.

1.13. Public Private Partnership

The Public Private Partnership (PPP) agreement for the provision of secondary school buildings, maintenance and other facilities is accounted for in accordance with IFRIC 12 'Service Concession Arrangements'. The standard recognises that the council is in control of services provided under the PPP scheme. As ownership of the Long-term Assets will pass to the council at the end of the contract for no additional charge, the council carries the assets on the Balance Sheet.

The amounts payable to the PPP operator, 3ED Glasgow Limited each year are analysed into 5 elements:

- Fair value of the services received during the year charged to the Comprehensive Income and Expenditure Statement within Education Services;
- Finance cost the interest charge of 8.37% on the outstanding Balance Sheet liability charged to the Comprehensive Income and Expenditure Statement within Financing and Investment Income and Expenditure;
- Contingent rent increase in the amount to be paid for the property arising during the contract charged to the Comprehensive Income and Expenditure Statement within Financing and Investment Income and Expenditure;
- Payment towards liability applied to write down the Balance Sheet liability towards the PPP operator;
 and
- Lifecycle replacement costs recognised as Long-term Assets on the Balance Sheet.

1.14. Revenue expenditure funded from capital under statute

Revenue expenditure incurred during the year that may be capitalised under statutory provisions has been charged to the relevant service in the Comprehensive Income and Expenditure Statement. However, this is reversed out to the Capital Adjustment Account through the Movement in Reserves Statement, so that there is no impact on the General Fund balance.

1.15. Property, plant and equipment

Assets that have physical substance and are held for use in the production or supply of goods and services, that are expected to be used during more than one financial year, are classified as Property, Plant and Equipment.

1.15.1. Recognition

Expenditure on the acquisition, creation or enhancement of Property, Plant and Equipment is capitalised on an accruals basis. Property, Plant and Equipment purchased from revenue in excess of the council's *de minimis* level of £6,000 is recognised as a Long-term Asset. Enhancement expenditure, which substantially lengthens the useful life, value or extent to which the council will receive benefits from the asset, is capitalised. Expenditure on repairs and maintenance that does not add to an asset's potential to deliver future economic benefits is charged to the appropriate service revenue account.

1.15.2. Measurement

Assets are initially measured at cost. The council does not capitalise borrowing costs incurred whilst assets are under construction. Where an asset is acquired via an exchange, the cost of the acquisition is deemed to be equivalent to the carrying amount of the asset given up by the council.

Donated assets are measured initially at fair value. The difference between fair value and any consideration paid is credited to the Taxation and Non-specific Grant Income line of the Comprehensive Income and Expenditure Statement, unless the donation has been made conditionally. Until conditions are satisfied, the gain is held in the Donated Assets Account. Where gains are credited to the Comprehensive Income and Expenditure Statement, they are reversed out of the General Fund balance to the Capital Adjustment Account in the Movement in Reserves Statement.

Assets are then carried in the Balance Sheet using the following measurement bases:

- Infrastructure assets, vehicles, plant, furniture and equipment assets and intangible assets depreciated historic cost.
- Community assets valued at £1 on 1 April 1994, with any additions or enhancement from that date included at cost. The major assets in this category are areas of open parkland.
- Assets held for sale lower of carrying value of the asset at the date it was declared held for sale and fair value less cost of sale.
- Corporate surplus assets (i.e. surplus assets that do not meet the criteria to be held for sale) fair value.
- Other land and buildings current value.

1.15.3. Componentisation

Componentisation refers to accounting separately for the different component parts of assets. A *de minimis* level of £1 million is applied to the overall asset value in this respect. The council separately accounts for significant components with substantially different useful economic lives. Components are deemed to be significant where the cost is more than 10% of the cost of the asset. In practice, the following components are accounted for separately, where material:

- Land (useful life not applicable);
- Buildings (useful life 40 years);
- Plant and equipment (useful life 5 to 10 years); and
- Other components with substantially different useful economic lives.

As assets under construction become operational and existing assets are revalued, componentisation will apply. Where a component is replaced, the carrying amount of the old component is derecognised to avoid double counting and the new component reflected in the carrying amount.

1.15.4. Revaluation

Assets held at current value, including significant components, are revalued on a five year rolling basis, in accordance with the guidelines provided within the Royal Institution of Chartered Surveyors Valuation Standards Manual. In addition, any material changes in the value of individual assets that arise between the periodic valuations are immediately reflected in the Balance Sheet.

Where a significant component of an existing asset is replaced, prior to the componentisation of the asset, as part of the five year rolling programme of revaluations, the carrying value of the component being replaced is assumed not to be material.

Increases in valuations are matched by credits to the Revaluation Reserve, to recognise unrealised gains, except where they arise from the reversal of a loss previously charged to a service revenue account.

In respect of decreases in value, where there is a balance of revaluation gains for the asset in the Revaluation Reserve, the carrying amount of the asset is written down against the balance, up to the amount

of the accumulated gains. Where there is no balance in the Revaluation Reserve, or an insufficient balance, the carrying amount of the asset is written down against the relevant service line in the Comprehensive Income and Expenditure Statement.

The Revaluation Reserve represents revaluation gains recognised since its formal implementation on 1 April 2007 only. Gains arising before that date have been consolidated into the Capital Adjustment Account.

1.15.5. Depreciation and impairment

Depreciation is calculated on a straight-line basis and is provided for on all Property, Plant and Equipment over their useful lives. An exception is made for assets without a determinable finite useful life, that is, freehold land, community assets and assets under construction. Where an item of Property, Plant and Equipment has significant components, the components are depreciated separately, in accordance with their useful lives. Depreciation is applied in the year from 1 April based on asset valuations as at 31 March of the previous financial year.

The useful lives of property assets are determined in consultation with City Property (Glasgow) LLP. Technical officers within services determine non-property asset lives.

Revaluation gains are also depreciated, with an amount equal to the difference between the current value and the historic cost depreciation transferred each year from the Revaluation Reserve to the Capital Adjustment Account.

An asset is tested for impairment whenever there is an indication that the asset might be impaired. All impairment losses are written off against any revaluation gains attributable to the relevant asset in the Revaluation Reserve, with any excess thereafter charged to the relevant service line within the Comprehensive Income and Expenditure Statement.

Where an impairment loss is subsequently reversed, the reversal is credited to the relevant service line in the Comprehensive Income and Expenditure Statement, up to the amount of the original impairment, and adjusted for depreciation that would have been charged if the loss had not been recognised in the first place.

1.15.6. Disposals and Long-term Assets held for sale

When it becomes probable that the carrying amount of an asset will be recovered principally through a sale transaction rather than through its continuing use, it is reclassified as an asset held for sale. The asset is revalued upon reclassification and held at the lower of the carrying value and fair value less cost of sale. Where there is a subsequent decrease in fair value less costs to sell, the loss is debited to the Cost of Services line in the Comprehensive Income and Expenditure Statement. Gains in fair value are only recognised up to the amount of any previous losses recognised in the Surplus or Deficit on Provision of Services. Depreciation is not charged on assets held for sale.

If assets no longer meet the criteria of assets held for sale, they are reclassified back to Property, Plant and Equipment assets and revalued the subsequent year at the lower of their carrying amount before they were classified as held for sale, adjusted for depreciation and revaluations that would have been recognised had they not been classified as held for sale, and their recoverable amount at the date of the decision not to sell.

When an asset is disposed of or decommissioned, the carrying amount of the asset is written off to the Other Operating Expenditure line in the Comprehensive Income and Expenditure Statement. Receipts from disposals are credited to the same line to give the gain or loss on disposal. Any accumulated revaluation gains are transferred from the Revaluation Reserve to the Capital Adjustment Account.

Amounts received for disposals are categorised as capital receipts and credited to the Capital Receipts Reserve. Receipts are appropriated to this reserve from the General Fund balance through the Movement in Reserves Statement. Similarly, the written-off value of disposals is appropriated to the Capital Adjustment Account from the General Fund balance in the Movement in Reserves Statement. Disposals have no impact on Council Tax as long-term assets are fully provided for under separate capital financing arrangements. Balances are transferred from the Capital Receipts Reserve to the Capital Adjustment Account as they are applied.

1.16. Intangible assets

Expenditure on assets that do not have physical substance but are controlled by the council as a result of past events (for example, software licences) is capitalised when it is expected that future economic benefits or service potential will flow from the intangible asset to the council. Internally generated assets would also be capitalised, where it could be demonstrated that a project will be able to generate future economic benefits by being able to sell or use the asset.

Intangible assets are measured initially at cost. Amounts are only revalued where the fair value can be determined by reference to an active market. In practice, no intangible asset held by the council meets this criterion, and they are therefore carried at amortised cost.

Intangible assets are amortised over their useful life to the relevant service lines in the Comprehensive Income and Expenditure Statement. Any impairment losses are recognised within the relevant service lines, while any gains or losses arising from disposal are recognised within the Other Operating Expenditure line in the Comprehensive Income and Expenditure Statement.

1.17. Heritage assets

Heritage assets have historical, cultural, artistic, scientific, geophysical or environmental qualities and are held and maintained for future generations for their contribution to knowledge and culture. Operational heritage assets that are also used to provide other services are accounted for as operational assets. The Code relaxes some of the measurement rules where information on cost or value is not available and where the cost of obtaining information outweighs benefit to users of the annual accounts.

The council's heritage assets comprise museum and gallery collections, which are held according to valuations for insurance purposes. The insurance policies are renewed annually and reviewed as part of the annual accounts closedown procedures. In addition there are external periodic revaluations of elements of the collections as necessary, the last of these was in 2017. Heritage assets also comprise civic regalia, held at fair value. These valuations include some pieces of artwork, which are held on long-term loan to the council but are not significant compared to the overall valuation. Where the council holds information on the cost of statues and fountains, these are included at cost.

Heritage assets are deemed to have indeterminate lives and high residual values; hence the council does not consider it appropriate to charge depreciation on these assets.

There are a number of other public space statues, monuments, memorials, fountains and outdoor artworks at various locations throughout the city. The council considers that obtaining valuations would involve disproportionate cost and that reliable cost or valuation information cannot be obtained for these items. This is because of the diverse nature of assets held, the number of assets held and the lack of comparable market values. Such assets are therefore excluded from the Balance Sheet.

The council's museum and gallery collections are managed by Culture and Sport Glasgow (trading as Glasgow Life) on behalf of the council, in accordance with the council's policy for acquisition, preservation, management and disposal of collections outlined within the Museums Acquisition and Disposal Policy.

1.18. Interest in companies and other entities

The council has interests in companies and other entities that have the nature of subsidiaries, associates and joint boards and these are included in the council's Group Financial Statements. In the council's single entity accounts, the interests in these companies are recorded as long-term investments at cost.

1.19. Valuation of other assets and investments

Inventories are included at the lower of cost and net realisable value of the separate items of inventory or of groups of similar items, calculated on the basis of weighted average cost.

1.20. Cash and cash equivalents

Cash is represented as cash in hand and deposits with financial institutions repayable without penalty on notice of not more than 24 hours. Cash equivalents are investments that mature within three months from the date of acquisition and that are readily convertible to known amounts of cash with insignificant risk of change in value.

In the Cash Flow Statement, cash and cash equivalents are shown net of bank overdrafts that are repayable on demand and form an integral part of the council's cash management.

1.21. Foreign currency translation

Where the council has entered into a transaction denominated in a foreign currency, the transaction is converted into sterling at the exchange rate applicable on the transaction date. Where amounts in foreign currency are outstanding at the year end, they are reconverted at the exchange rate as at 31 March. Resulting gains or losses are recognised in the Financing and Investment Income and Expenditure line in the Comprehensive Income and Expenditure Statement.

1.22. Provisions

The value of provisions is based upon the council's obligations arising from past events, the probability that a transfer of economic benefit will take place, and a reasonable estimate of the obligation. Provisions are charged to the appropriate service revenue account in the year the obligation becomes known and are reviewed at each balance sheet date. Any related reimbursement to be met by another party is only recognised where the receipt is virtually certain on settlement of the obligation.

Further details of provisions can be found in note 27 on page 66.

1.23. Contingent liabilities

Contingent liabilities are included in note 30 on page 71 to 72 and reflect possible liabilities facing the council where the potential amount is unable to be estimated, and/or it is still not deemed probable that an obligating event has arisen

1.24. Deferred liabilities

Deferred liabilities are released to the Comprehensive Income and Expenditure Statement to match future payments. Further detail on deferred liabilities can be found within note 29 on page 71.

1.25. Financial instruments

Financial assets comprising the investment portfolio currently managed for the council by Ruffer Limited Liability Partnership are recognised as fair value through profit or loss. Financial assets (investments and debtors) and financial liabilities (borrowing and creditors) are recognised at amortised cost.

The council has financial guarantees on loans taken out by City Parking (Glasgow) Limited Liability Partnership (LLP) and City Property Glasgow (Investments) LLP. It also has a financial guarantee in relation to bond returns for City Property Glasgow (Operations SL) Ltd. These financial guarantees are measured at fair value and estimated by considering the probability of the guarantee being called. Premiums and discounts arising from debt restructuring are written off through the Movement in Reserves Statement to the Financial Instruments Adjustment Account. Amortisation is undertaken in line with statutory instruction.

The interest receivable or payable that is recognised within Financing and Investment Income and Expenditure is based on the effective interest rate chargeable to the carrying amount.

The Financial Instruments Adjustment Account holds the accumulated difference between the financing costs included in the Comprehensive Income and Expenditure Statement and the accumulated financing costs required in accordance with the regulations to be charged to the General Fund balance.

Further details can be found in note 28 on pages 66 to 71.

1.26. Fair value measurement

Non-financial assets within the balance sheet such as surplus assets and assets held for sale are measured at fair value at each reporting date. Fair value is the price that would be received to sell an asset or paid to transfer a liability in an orderly transaction between market participants at the measurement date. The fair value measurement assumes that the transaction to sell the asset or transfer the liability take place either in the principal market for that asset or liability or, in the absence of a principal market, in the most advantageous market for the asset or liability.

The fair value of an asset or liability is measured using the assumptions that market participants would use when pricing the asset or liability, assuming that market participants act in their economic best interest.

When measuring the fair value of a non-financial asset, account is taken of a market participant's ability to generate economic benefits by using the asset in its highest and best use or by selling it to another market participant that would use the asset in its highest and best use.

Valuation techniques used are appropriate in the circumstances and have sufficient data available, maximising the use of relevant observable inputs and minimising the use of unobservable inputs.

Inputs to the valuation techniques in respect of assets and liabilities for which fair value is measured or disclosed in the financial statements are categorised within the fair value hierarchy, as follows:

- Level 1 quoted prices (unadjusted) in active markets for identical assets or liabilities that the authority can access at the measurement date
- Level 2 inputs other than quoted prices included within Level 1 that are observable for the asset or liability, either directly or indirectly

• Level 3 – unobservable inputs for the asset or liability.

1.27. Capital grants and contributions

Capital grants or contributions and donated assets are recognised as due to the council when there is reasonable assurance that the council will comply with any conditions attached to the payments and the grants or contributions will be received.

Amounts recognised as due to the council are credited to the Capital Grants and Contributions line in the Comprehensive Income and Expenditure Statement when grant conditions have been complied with. Amounts credited to the Comprehensive Income and Expenditure Statement are reversed out of the General Fund balance in the Movement in Reserves Statement. Where grant conditions have not been met, the grant will be accounted for as Capital Grants Receipts in Advance on the Balance Sheet and donated assets will be accounted for in the Donated Assets Account. Where grant conditions have been met but the grant has not yet been used to finance capital expenditure, the grant will be held within the Capital Grants Unapplied Account and transferred to the Capital Adjustment Account as expenditure is incurred.

1.28. Usable and unusable reserves

Usable Reserves represent funds available to the council. The Capital Fund and various Revenue Reserve Funds, such as the Repairs and Renewals Fund, the Culture and Recreational Fund and the Insurance Fund, are Usable Reserves which have been set up by the council for specific purposes.

Unusable reserves represent funds that are not available to the council. These balances are recognised as part of the accounting arrangements for capital, financial instruments, pensions and employee benefits. The Capital Adjustment Account contains entries relating to the financing of capital expenditure and the Revaluation Reserve reflects movements in the value of assets. The Financial Instruments Adjustment Account is required to permit the re-measurement of financial instruments. The Pension Reserve has been set up in accordance with statutory accounting requirements to absorb the timing differences arising from accounting and funding for post-employment benefits. The Employee Statutory Adjustment Account has been created to negate the impact of the employee benefits accrual on the General Fund and also includes the deferral of equal pay costs in accordance with statutory accounting requirements. Details of the movement in these reserves can be found in note 6 on pages 39 to 42, and in note 8 on page 45.

1.29. Material items

When items of income and expenditure are material, their nature and amount is disclosed separately, either on the face of the Comprehensive Income and Expenditure Statement or in the notes to the accounts, depending on how significant the items are to the understanding of the council's financial performance.

1.30. Events after the balance sheet date

Events after the balance sheet date are those events, both favourable and unfavourable, that occur between the end of the reporting period and the date when the statement of accounts is authorised for issue. Two types of events may be identified:

- Those that provide evidence of conditions that existed at the end of the reporting period the Financial Statements are adjusted to reflect such events; and
- Those that are indicative of conditions that arose after the reporting period the Financial Statements
 are not adjusted to reflect such events, but where this would have a material effect, the nature and
 estimated financial impact of such events is disclosed in the notes.

1.31. Prior period adjustments, changes in accounting policies and estimates

Prior period adjustments may arise as a result of a change in accounting policy or to correct a material error. Changes in accounting policy are only made when required by proper accounting practice or to provide more reliable or relevant information on the council's financial position. Where a change is made, it is applied retrospectively by adjusting opening balances and comparative amounts for the prior period, as if the new policy had always been applied. Changes in accounting estimation techniques are applied in the current and future years and do not give rise to a prior period adjustment.

2. New standards issued but not yet adopted

The Code requires the disclosure of information relating to the impact of an accounting change that will be required by a new standard that has been issued but not yet adopted. This applies to the adoption of the following new or amended standards within the 2021/22 Code:

- Amendments to IFRS3 Business Combinations.
- Amendments to IFRS9, IAS39, IFRS7, IFRS4 and IFRS16: Interest Rate Benchmark Reform.

The Code requires implementation from 1 April 2021 therefore there is no impact on the 2020/21 annual accounts.

Overall, these new or amended standards are not expected to have a significant impact on the Annual Accounts.

3. Critical judgements made in applying accounting policies

In applying the accounting policies set out in note 1, the council has had to make certain judgements about complex transactions or those involving uncertainty about future events. The critical judgements made in the annual accounts are as follows:

- Judgements made in assessing lease-type arrangements are set out in the accounting policy at 1.12.
- Judgements made in respect of accounting for asset components are set out in the accounting policy at 1.15.3.
- Assets held at current value are revalued on a five year rolling basis, as set out in the accounting policy at 1.15.4. Additional valuations may be carried out on an ad hoc basis outwith the rolling programme arrangements, for example, when assets change category. The authority asserts that at any point in time, the carrying amount does not differ materially from that which would be determined using current value.
- In assessing potential liabilities arising from legal claims against the council, legal opinion has been sought. Where it is judged that there is more than 50% chance of a liability arising and the amount can be reliably estimated, then a provision has been made. Where the council is challenging a claim through the legal system and is of the view that there is a less than 50% chance of a significant liability arising, then no provision has been made. However, such cases continue to be monitored for potential liabilities that require to be recognised, including any developments up to the point of signing the annual accounts.
- The annual unitary charge payable by the council in respect of the PPP contract for secondary schools is allocated across various expenditure headings based on a detailed financial model, in line with

assumptions contained within the service provider's operating model. The PPP contract has been judged to be a service concession arrangement.

• Covid-19 funding was received in 2020/21 from Scottish Government, the funding streams were assessed to judge whether funding was principal or agency.

4. Assumptions about the future and other sources of estimation uncertainty

The Financial Statements contain estimated figures that are based on assumptions made by the council about the future or that are otherwise uncertain. Estimates are made taking into account historical experience, current trends and other relevant factors. However, because balances cannot be determined with certainty, actual results could be materially different from the assumptions and estimates. The item in the council's Balance Sheet at 31 March 2021 for which there is a significant risk of material adjustment in the forthcoming financial year is as follows:

Item	Uncertainties	Effect if results differ from assumptions
Pensions liability	Estimation of the net liability to pay pensions	The effects on the net pension liability of changes in
	depends on a number of complex	individual assumptions can be measured. The
	judgements relating to the discount rate	actuary has estimated that a 0.5% decrease in the
	used, the rate at which pay is projected to	real discount rate would result in an increase to the
	increase, changes in retirement ages,	pension liability of £537 million. Similarly, a 0.5%
	mortality rates and expected returns on	increase in the rate of salary increase and pension
	pension fund assets. Strathclyde Pension	increase rates would increase the liability by
	Fund has engaged a firm of consulting	£79 million and £445 million respectively. In terms of
	actuaries to provide expert advice about the	life expectancy, an increase of 1 year is estimated to
	assumptions to be applied.	equate to an increased liability of between
	The value of the net pensions liability at 31	£182 million and £303 million.
	March 2021 is £1,147m, this consists of	
	pension assets £4,910m and pension	
	liabilities of £6,057m. A 1% movement on	
	assets and liabilities would be £49m and	
	£61m respectively, both significant sums.	
	Note 13 on page 49 provides further	
	disclosure on Pension costs.	

5. Expenditure and Funding Analysis

The Expenditure and Funding Analysis shows how annual expenditure is used and funded from resources (government grants, council tax and business rates) by local authorities in comparison with those resources consumed or earned by authorities in accordance with proper accounting practice. It also shows how this expenditure is allocated for decision making purposes between the council's services. The reportable segments have been identified to align with service structure. Income and expenditure accounted for under proper accounting practice is presented more fully in the Comprehensive Income and Expenditure Statement.

5.1. Expenditure and Funding Analysis for the Year ended 31 March 2021

2019/20 Net Expenditure Chargeable to the General Fund £000	2019/20 Adjustments £000	2019/20 Net Expenditure in the CIES £000	Service	2020/21 Net Expenditure Chargeable to the General Fund £000	2020/21 Adjustments £000	2020/21 Net Expenditure in the CIES £000
83,480	14,729	98,209	Chief Executive's Office	93,233	15,288	108,521
47,568	(2,729)	44,839	Development and Regeneration Services	57,121	(6,041)	51,080
554,293	53,557	607,850	Education Services	585,408	56,683	642,091
124,105	(56,622)	67,483	Financial Services	132,938	(68,455)	64,483
129,070	44,925	173,995	Neighbourhoods and Sustainability	152,519	38,657	191,176
417,257	31,643	448,900	Social Work Services	426,439	47,462	473,901
104,146	5,039	109,185	Related Companies and Joint Boards	130,268	3,303	133,571
464,516	(462,710)	1,806	Equal Pay Obligations	7,462	(7,024)	438
1,924,435	(372,168)	1,552,267	Net Cost of Services	1,585,388	79,873	1,665,261
(2,013,901)	457,435	(1,556,466)	Other (Income) and Expenditure	(1,677,173)	(2,446)	(1,679,619)
(89,466)	85,267	(4,199)	(Surplus) or Deficit on the Provision of Services	(91,785)	77,427	(14,358)
		74 000	Opening Coneral Fund Palance			1EE 406
		71,022	Opening General Fund Balance			155,406
		89,466 (5,082)	Surplus/(Deficit) on General Fund in Year Transfers (to)/from Other Statutory Reserves			91,785 (7,070)
		(5,082) 155,406	Closing General Fund Balance			(7,070) 240,121

5.2. Note to the Expenditure and Funding Analysis - Adjustments

2019/20 Adjustments for Capital Purposes £000	2019/20 Net Change for the Pensions Adjustments £000	2019/20 Other Differences £000	2019/20 Total Adjustments £000	Service		2020/21 Net Change for the Pensions Adjustments £000	2020/21 Other Differences £000	2020/21 Total Adjustments £000
13,304	3,511	(2,086)	14,729	Chief Executive's Office	14,883	1,963	(1,558)	15,288
(3,856)	1,867	(740)	(2,729)	Development and Regeneration Services	(11,372)	3,896	1,435	(6,041)
44,099	7,411	2,047	53,557	Education Services	51,845	8,984	(4,146)	56,683
524	6,542	(63,688)	(56,622)	Financial Services	587	4,537	(73,579)	(68,455)
31,536	14,221	(832)	44,925	Neighbourhoods and Sustainability	29,950	9,629	(922)	38,657
1,262	29,083	1,298	31,643	Social Work Services	22,024	24,691	747	47,462
0	0	5,039	5,039	Related Companies and Joint Boards	0	0	3,303	3,303
0	0	(462,710)	(462,710)	Equal Pay Obligations	0	0	(7,024)	(7,024)
86,869	62,635	(521,672)	(372,168)	Cost of Services	107,917	53,700	(81,744)	79,873
358,626	35,365	63,444	457,435	Other (Income) and Expenditure	(105,339)	25,300	77,593	(2,446)
				(O				
445,495	98,000	(458,228)	85,267	(Surplus) or Deficit on the Provision of Services	2,578	79,000	(4,151)	77,427

6. Reserves

The council holds a number of reserves in the Balance Sheet for a variety of purposes. These are classified as either 'Usable' or 'Unusable' Reserves. Usable Reserves are those that can be applied to fund expenditure or reduce taxation. Usable Reserves can also be earmarked for future spending plans. Unusable Reserves are generally required to comply with proper accounting practice or statute.

6.1. Usable Reserves

6.1.1. General Fund Reserve

The General Fund Reserve represents the accumulated surplus of the council. The balance on the General Fund Reserve as at 31 March 2021 stands at £240.121 million, an increase of £84.715 million from the previous year. A cumulative total of £205.646 million has been earmarked within the General Fund Reserve (31 March 2020 £124.356 million), this consists primarily of expenditure commitments in future years £204.916 million (31 March 2020 £124.261 million), £89.349 million of these expenditure commitments relate to Covid-19 (31 March 2020 £nil). There is also an unrealised gain relating to investments of £0.730 million (31 March 2020 £0.095 million). In line with proper accounting practice, any element of the earmarked reserve related to unrealised gains may only be used to meet future unrealised losses and is not available to support ordinary activities. The uncommitted balance of the General Fund Reserve is £34.475 million (31 March 2020 £31.050 million).

6.1.2. Revenue and Capital Reserve Funds

The council also has statutory powers to hold Revenue Reserve Funds (Repairs and Renewals, Culture and Recreational, and Insurance Funds) and Capital Reserve Funds to meet future service revenue costs and capital investment respectively. Note 8 on page 45 provides information on these reserves showing the purpose of the reserve and an analysis of the movement in reserves from 1 April 2019 to 31 March 2021.

6.1.3. Capital Grants Unapplied Account

In accounting for grants and other contributions related to capital investment, the Capital Grant Unapplied represents the total grant and other contributions received, for which expenditure has not yet been incurred.

6.2. Unusable Reserves

Unusable Reserves in the Balance Sheet comprises the following reserves:

2019/20 £000	Unusable Reserves	2020/21 £000
370,913	Capital Adjustment Account	373,808
2,138,725	Revaluation Reserve	2,129,039
(57,828)	Financial Instruments Adjustment Account	(53,381)
(1,050,000)	Pensions Reserve	(1,147,000)
(26,610)	Employee Statutory Adjustment Account	(22,459)
1,375,200	Total	1,280,007

6.2.1. Capital Adjustment Account

The Capital Adjustment Account absorbs the timing differences arising from the different arrangements for accounting for the consumption of long-term assets and for financing the acquisition, construction or enhancement of those assets under statutory provisions. The following table shows the movement on the Capital Adjustment Account during the year:

2019/20 £000	Capital Adjustment Account	2020/21 £000
809,629	Balance at 1 April	370,913
009,029	Items relating to capital expenditure debited or credited to	370,313
	the Comprehensive Income and Expenditure Statement:	
(124,452)	Charges for depreciation and impairment	(110,720)
(6,600)	Revaluation losses	(33,269)
(1,782)	Amortisation of Intangible assets	(1,672)
0	Movement in the fair value of investment property	557
(646)	Revenue expenditure funded from capital under statute	1,518
(461,055)	Disposals	(5,342)
22,625	Adjusting amounts written out of the Revaluation Reserve	3,775
	Capital financing applied in the year:	
93,777	Capital grants and contributions credited to the Comprehensive Income and Expenditure Statement that	112,092
	have been applied to capital financing	
7,795	Application of grants to capital financing from Capital Grant Unapplied	3,444
464,457	Use of the capital receipts reserve	9,785
0	Derecognition of lease liability	645
(435,223)	Loans Fund principal repayment	19,828
(20)	Home loans principal repayment	(16)
2,408	Capital expenditure charged against the General Fund Reserve	2,270
370,913	Balance at 31 March	373,808

6.2.2. Revaluation Reserve

The Revaluation Reserve contains the unrealised gains made by the council arising from the increases in the value of its Property, Plant and Equipment. The reserve contains only revaluation gains accumulated since 1 April 2007, the date that the reserve was created. The following table shows the movement on the Revaluation Reserve during the year:

2019/20 £000	Revaluation Reserve	2020/21 £000
2,121,544	Balance at 1 April	2,138,725
50,892	Upward revaluation of assets	28,011
(11,086)	Downward revaluation of assets and impairment losses not charged to (Surplus) or Deficit on the Provision of Services	(17,386)
39,806	Surplus or deficit on revaluation of Property, Plant and Equipment not posted to (Surplus) or Deficit on the Provision of Services	10,625
(15,825)	Difference between fair value depreciation and historical cost depreciation written off to Capital Adjustment Account	0
(6,800)	Accumulated gains on assets sold or scrapped	(3,775)
(22,625)	Amounts written off to the Capital Adjustment Account	(3,775)
0	Difference between fair value depreciation and historic cost	(16,536)
2,138,725	Balance at 31 March	2,129,039

6.2.3. Financial Instruments Adjustment Account

This account absorbs the timing differences arising from the different arrangements for accounting for income and expenses relating to certain financial instruments. The council uses the account primarily to manage premiums paid on the early redemption of loans in line with the Treasury Management Strategy. Over time the expense is posted to the General Fund Reserve balance in accordance with statutory arrangements to spread the burden on Council Tax. The following table shows the movement on the Financial Instruments Adjustment Account during the year:

2019/20 £000	Financial Instruments Adjustment Account	2020/21 £000
(62,092) 4,264	Balance at 1 April Amount by which finance costs charged to the Comprehensive Income and Expenditure Statement are different from finance costs chargeable in the year in accordance with statutory requirements	(57,828) 4,447
(57,828)	Balance at 31 March	(53,381)

6.2.4. Pension Reserve

The Pension Reserve absorbs the timing differences arising from the different arrangements for accounting for post-employment benefits and for funding benefits in accordance with statutory provisions. The Pension Reserve shows a significant shortfall in the benefits earned by past and current employees and the council's share of Strathclyde Pension Fund resources available to meet them. Employers' contribution rates and contribution strategy will be reviewed following the next formal valuation as at 31 March 2023. The following table shows the movement on the Pension Reserve during the year:

2019/20 £000	Pension Reserve	2020/21 £000
(1,449,000)	Balance at 1 April	(1,050,000)
497,000	Actuarial gains or (losses) on Pension Assets/Liabilities	(18,000)
(217,000)	Reversal of items relating to net charges for retirement benefits charged to (Surplus) or Deficit on the Provision of Services in the Comprehensive Income and Expenditure Statement	(183,000)
119,000	Employers' pension contributions paid to Strathclyde Pension Fund	104,000
(1,050,000)	Balance at 31 March	(1,147,000)

6.2.5. Employee Statutory Adjustment Account

This account absorbs the differences that would otherwise arise on the General Fund Reserve balance from accruing for compensated absences earned but not taken in the year, for example, annual leave entitlement accrued, but not taken as at 31 March and holds the value of deferral of the charge for the increase in equal pay provision. Statutory arrangements require that the impact of these adjustments on the General Fund Reserve balance is neutralised by transfers to or from the Employee Statutory Adjustment Account. The following table shows the movement on the Employee Statutory Adjustment Account during the year:

2019/20 £000	Employee Statutory Adjustment Account	2020/21 £000
(15,104)	Balance at 1 April for short term accumulating absences	(19,586)
15,104	Settlement or cancellation of accrual made for short term accumulating paid absences at end of preceding year	19,586
(19,586)	Amounts accrued in year for short term accumulating absences	(22,459)
(19,586)	Balance at 31 March for short term accumulating absences	(22,459)
(469,734)	Balance at 1 April for equal pay	(7,024)
464,516	Settlement or cancellation of accrual made for equal pay	7,024
,	1 1 7	
(1,806)	Amount accrued in year for equal pay	0
(7,024)	Balance at 31 March for equal pay	0
(26,610)	Total Balance at 31 March	(22,459)

7. Adjustments between accounting basis and funding basis under regulation

This note details the adjustments required to total Comprehensive Income and Expenditure for the year in accordance with either proper accounting practice or statutory provisions and applied to the General Fund Reserve. Figures for 2019/20 are provided in an additional table to allow comparison:

	Usable R	31 March 2021	
Accounting adjustments permitted under regulation during 2020/21	General Fund Reserve £000	Capital Grants Unapplied Account	Unusable Reserves £000
Adjustments primarily involving the Capital Adjustment Account:			
Charges for depreciation and impairment, and downward revaluation of Property, Plant and Equipment and Assets held for sale	143,989		(143,989)
Amortisation of Intangible assets	1,672		(1,672)
Capital grant and contributions applied to the Comprehensive Income and Expenditure Statement	(125,927)	10,391	115,536
Net gain on sale of Property, Plant and Equipment and Assets held for sale	(5,088)		5,088
Loans Fund principal	(29,597)		29,597
Capital receipts applied	9,785		(9,785)
Capital expenditure charged to General Fund Reserve	(2,270)		2,270
Revenue expenditure funded from capital under statute	(1,518)		1,518
Movement in market value of Investment Properties	(557)		557
Adjustments primarily involving the Financial Instruments Adjustment Account:			
Amounts by which finance costs charged to the Comprehensive Income and Expenditure Statement differ to that calculated under statute	(4,447)		4,447
Adjustments primarily involving the Pension Reserve:			
Amounts by which pension costs debited or credited to the Comprehensive Income and Expenditure Statement differ to that calculated under statute	79,000		(79,000)
Adjustments primarily involving the Employee Statutory Adjustment Account:			
Amount by which employees' remuneration charged to the Comprehensive Income and Expenditure Statement on an accruals basis is different from remuneration chargeable in the year in accordance with statutory requirements.	2,873		(2,873)
Deferral of equal pay obligations	(7,024)		7,024
Totals	60,891	10,391	(71,282)

Comparative Information 2019/20

		31 March 2020)
	Usable F	Reserves	
Accounting adjustments permitted under regulation during 2019/20	General Fund Reserve £000	Capital Grants Unapplied Account £000	Unusable Reserves £000
Adjustments primarily involving the Capital Adjustment Account:			
Charges for depreciation and impairment, and downward revaluation of Property, Plant and Equipment and Assets held for sale	131,052		(131,052)
Amortisation of Intangible assets	1,782		(1,782)
Capital grant and contributions applied to the Comprehensive Income and Expenditure Statement	(113,154)	11,582	101,572
Net gain on sale of Property, Plant and Equipment and Assets held for sale	(3,402)		3,402
Loans Fund principal	(29,214)		29,214
Capital receipts applied	464,457		(464,457)
Capital expenditure charged to General Fund Reserve	(2,408)		2,408
Revenue expenditure funded from capital under statute	646		(646)
Adjustments primarily involving the Financial Instruments Adjustment Account:			
Amounts by which finance costs charged to the Comprehensive Income and Expenditure Statement differ to that calculated under statute	(4,264)		4,264
Adjustments primarily involving the Pension Reserve:			
Amounts by which pension costs debited or credited to the Comprehensive Income and Expenditure Statement differ to that calculated under statute	98,000		(98,000)
Adjustments primarily involving the Employee Statutory Adjustment Account:			
Amount by which employees' remuneration charged to the Comprehensive Income and Expenditure Statement on an accruals basis is different from remuneration chargeable in the year in accordance with statutory requirements.	4,482		(4,482)
Deferral of equal pay obligations	(462,710)		462,710
Totals	85,267	11,582	(96,849)

8. Transfers to or from statutory reserves

Under statute, the council is permitted to hold a number of revenue and capital reserves to provide financing for future expenditure plans. These funds include Repairs and Renewals Funds, the Culture and Recreational Fund, Insurance Fund and Capital Reserve Fund. The table below provides an analysis of the movement in reserve funds from 1 April 2019 to 31 March 2021. The Code requires that all income and expenditure associated with statutory reserves is reported within the Comprehensive Income and Expenditure Statement and transferred to the appropriate reserve in the Movement in Reserves Statement.

				Balance			Balance	
Reserve	Balance at 1 April 2019	Transfers Out 2019/20	Transfers In 2019/20	at 31 March 2020	Transfers Out 2020/21	In 2020/21	at 31 March 2021	
	£000	£000	£000	£000	£000	£000	£000	Purpose of the reserve
Property Repairs and Renewals	5,072	(2,394)	1,537	4,215	(944)	1,525	4,796	For the repair and renewal of council property
Winter Gardens Appeal	39	0	1	40	0	0	40	For the upkeep of the Winter Gardens
Energy Efficiency	466	(334)	279	411	(351)	188	248	For energy efficiency initiatives in council properties
New Technology	8,953	0	716	9,669	(210)	3,206	12,665	To fund new technology projects
Douglas Flagpole Appeal	17	0	0	17	0	0	17	For maintenance of the flagpole in the Botanic Gardens
Botanic Book Fund Appeal	18	0	0	18	0	0	18	For the purchase of books for the Botanic Gardens
Winter Maintenance Reserve Fund	875	0	6	881	0	6	887	To equalise the effect of severe, mild and average winters
Total Repairs and Renewals Funds	15,440	(2,728)	2,539	15,251	(1,505)	4,925	18,671	
Culture and Recreational Fund	11,644	(6,828)	7,216	12,032	(4,882)	6,714	13,864	For the provision of social, cultural, and recreational activities
Insurance Fund	10,619	(9,675)	12,122	13,066	(11,550)	13,003	14,519	For property, motor and liability insurance
Total Revenue Reserves	37,703	(19,231)	21,877	40,349	(17,937)	24,642	47,054	
Capital Reserve Fund	12,563	(12,489)	14,925	14,999	(7,643)	8,008	15,364	To fund capital investment projects
Total Revenue and Capital Reserve Funds	50,266	(31,720)	36,802	55,348	(25,580)	32,650	62,418	

9. Subjective analysis

2019/20 £000	%	Subjective analysis	2020/21 £000	%
		Where the money came from		
(1,547,762)	51.9	Government grants and local taxation	(1,766,954)	57.4
(605,146)	20.3	Other grants, reimbursements and contributions	(702,911)	22.9
(613,010)	20.5	Customer and client receipts	(465,804)	15.1
(5,661)	0.2	Interest	(5,740)	0.2
(308,424)	10.3	Income from other departments	(296,670)	9.6
(96,859)	3.2	Other miscellaneous income	(2,356)	0.1
(3,402)	0.1	Gain on disposal of property, plant and equipment	(5,088)	0.2
308,424	(10.3)	Inter-departmental recharges	296,670	(9.6)
(113,154)	3.8	Capital grants and contributions	(125,927)	4.1
(2,984,994)	100.0	Total income	(3,074,780)	100.0
		How the money was spent		
4 040 055	04.4		4.055.000	04.4
1,016,255	34.1	Employee costs	1,055,208	34.4
204,960	6.9	Premises costs	212,858	7.0
299,512	10.1	Supplies and services	310,658	10.2
61,234	2.1	Transport and plant	49,195	1.6
944,987	31.7	Third party payments	944,483	30.9
504,841	16.9	Transfer payments	499,397	16.3
132,834	4.4	Depreciation, amortisation and impairment	162,197	5.3
96,242	3.2	Financing costs	103,812	3.4
(7,646)	(0.3)	Allocations	(6,716)	(0.2)
36,000	1.2	Net interest on the net defined benefit liability	26,000	0.8
(308,424)	(10.3)	Inter-departmental recharges	(296,670)	(9.7)
2,980,795	100.0	Total expenditure	3,060,422	100.0
(4,199)		(Surplus) or Deficit on the Provision of Services	(14,358)	

10. Material items

The Code requires disclosure of the nature and amount of material items. During 2020/21 the following items are regarded as material:

Nature	2020/21 £000
An increase in the net pension liability mainly arising from an increase in the present value of funded liabilities offset by an increase in the fair value of employer assets.	97,000

11. Education Services – Public Private Partnership

The council entered into a Public Private Partnership for the provision of school buildings, maintenance and other facilities. This agreement provides the council with 29 replacement or renovated secondary schools and one primary school. The provider is required to maintain these schools to a high standard. When the agreement ends in July 2030 the schools will be handed back to the council with a guarantee of no major maintenance requirements for a five year period. The value of the assets held under the PPP scheme are £345.689 million (2019/20 £355.760 million). The in year movement of £10.071 million comprises £1.787m of additions less £11.858 million depreciation. Under the agreement the council is committed to paying the following sums (in cash terms at today's prices):

2019/20 Total £000	Future repayment periods	Payment for services £000	Repayment of liability £000	Interest £000	2020/21 Total £000
55,279	Within 1 year	28,596	8,530	19,016	56,142
231,692	2 to 5 years	129,913	34,893	70,585	235,391
315,576	6 to 10 years	156,966	45,207	68,515	270,688
16,627	11 to 15 years	0	0	0	0
619,174	Total	315,475	88,630	158,116	562,221

12. Trading Operations

The council currently operates two Trading Operations, Area Operations and Transport. The service objectives of the Trading Operations are as follows:

Area Operations Trading Operation

To provide integrated neighbourhood services encompassing roads maintenance, grounds maintenance, cleansing and refuse collection functions. Specific services include roads, lighting, grounds and winter maintenance services, street sweeping and de-littering services, refuse collection and recycling services for household, commercial and industrial waste.

• Transport Trading Operation

To provide an efficient and competitive fleet management service including vehicle and plant maintenance, taxi inspection, chauffeur services, and drivers for the Additional Support for Learning Service.

The Local Government in Scotland Act 2003 places a statutory requirement on Trading Operations to breakeven over a rolling three year period. The calculation of the statutory performance of each of the Trading Operations is summarised as follows:

2018/19	2019/20			2020/21		
(Surplus)/ Deficit £000	(Surplus)/ Deficit £000	Trading Operations Financial Summary	Expenditure £000	Income £000	(Surplus)/ Deficit £000	3-year (Surplus)/ Deficit £000
(1,469)	(1,394)	Area Operations	82,154	(84,108)	(1,954)	(4,817)
(777)	(808)	Transport	24,315	(25,100)	(785)	(2,370)
(2,246)	(2,202)	(Surplus) / Deficit for year	106,469	(109,208)	(2,739)	(7,187)

On consolidating the Trading Operations into the Comprehensive Income and Expenditure Statement it is necessary to remove the impact of internal trading from the income and expenditure of the Trading Operations.

In 2020/21 the Area Operations Trading Operation and Transport Trading Operation each reported a surplus for the year. In relation to the statutory three year performance targets, both Trading Operations met the requirement to break-even.

13. Pension costs

13.1. Local Government Pension Scheme

Disclosure of information relating to pensions follows the reporting requirements of IAS19 'Employee Benefits'. The table on page 51 details the assumptions made in estimating the figures contained in this note. The council offers retirement benefits to its employees under the Terms and Conditions of Employment.

The Local Government Pension Scheme is the main vehicle for the provision of pensions to council staff. The Strathclyde Pension Fund Office, which is part of Glasgow City Council's Financial Services, administers the scheme for all local authorities in the West of Scotland. This scheme is a funded defined benefits scheme, meaning that the authority and employees pay contributions into a fund, calculated at a level intended to balance the pension liabilities with investment assets. The scheme provides pension benefits for councillors and local government employees (excluding teachers). For local government employees this is a defined benefit scheme calculated on a career average basis. This means that pension benefits are earned based on pensionable pay earned in the scheme year. There is a statutory requirement for the Strathclyde Pension Fund to publish a separate annual report, which can be accessed on their website: http://www.spfo.org.uk.

The principal risks to the authority of the scheme are the longevity assumptions, statutory changes to the scheme, structural changes to the scheme, changes to inflation, bond yields and the performance of the equity investments held by the scheme. These are mitigated to a certain extent by the statutory requirements to charge to the General Fund Reserve the amounts required by statute as described in the accounting policies note.

The council recognises the cost of retirement benefits within Cost of Services when employees earn them, rather than when the benefits are eventually paid as pensions. However, as the charge made when calculating Council Tax is based on the cash payable in the year, the cost of retirement benefits under IAS19 is reversed out of the General Fund Reserve in the Movement in Reserves Statement as an adjustment between the accounting basis and funding basis under regulation.

The following transactions have been made during the year in the Comprehensive Income and Expenditure Statement and the Movement in Reserves Statement:

2019/20 £000	Local Government Pension Scheme	2020/21 £000
	Comprehensive Income and Expenditure Statement Cost of Services:	
189,000	Current service cost	157,000
(8,000)	Past service cost	0
	Financing and Investment Income and Expenditure:	
36,000	Net interest cost	26,000
217,000	Total Post-employment Benefits charged / (credited) to the (Surplus) or Deficit on the Provision of Services	183,000
	Other Comprehensive Income and Expenditure Remeasurement of the net defined benefit liability:	
276,000	Return on assets	(902,000)
(555,000)	Actuarial (gains) / losses arising on changes in financial	1,200,000
(181,000)	assumptions Actuarial (gains) / losses arising on changes in demographic assumptions	(173,000)
(37,000)	Other experience	(107,000)
(280,000)	Total Post-employment Benefits charged / (credited) to the Comprehensive Income and Expenditure Statement	201,000
217,000	Net charge / (credit) to the Surplus or Deficit on the Provision of Services brought forward	183,000
	Movement in Reserves Statement	
(98,000)	Reversal of net (charge) / credit made to the Surplus or Deficit on the Provision of Services in accordance with IAS19	(79,000)
	Actual amount charged against the General Fund balance for pensions in the year:	
119,000	Employers contribution paid	104,000

13.1.1. Pension assets and liabilities

As explained in the Accounting Policies (see note 1.6, Retirement Benefits on pages 26 to 27) the council participates in two formal schemes, the Local Government Pension Scheme, which is administered by the Strathclyde Pension Fund Office, and the Scottish Teachers' Superannuation Scheme. The Strathclyde Pension Fund is a funded, multi-employer, defined benefit scheme in which it is possible for an employer to identify its share of the assets and liabilities on a consistent and reasonable basis. The Teachers' Scheme is also a defined benefit scheme but the assets and liabilities cannot be identified at individual employer level. The council is not required to record information related to the Teachers' Scheme as the liability for payment of pensions rests ultimately with HM Treasury. The council has additional liabilities for unfunded discretionary pension payments outside the main schemes.

Assets are valued at fair value. Liabilities are valued on an actuarial basis using the projected unit method which assesses the future liabilities of the fund discounted to their present value. The council's liabilities have been assessed by Hymans Robertson Limited Liability Partnership, an independent firm of actuaries. Calculations have been based on the triennial valuation of the scheme as at 31 March 2020.

The credit to the Surplus or Deficit on the Provision of Services from the Pension Reserve per note 13.1 is £79.000 million. The council's net liability in respect of pensions increased by £97.000 million in 2020/21 to £1,147.000 million. The pension liability represents the best estimate of the current value of pensions, which the council will have to fund. The real discount factor, which is used to express the benefits in current value terms rather than cash terms, has decreased from 0.4% at March 2020 to -0.8% at March 2021.

The decrease in the real discount factor has contributed to the increase in the reported pension liability. A lower real discount rate leads to a higher value being placed on the liabilities therefore the change in the real discount rate has a negative impact on the Balance Sheet.

The following table sets out the principal assumptions used by the actuary to arrive at a net liability to the council of £1,147.000 million at 31 March 2021:

2019/20	Actuarial assumptions	2020/21
	Long-term expected rate of return on assets in the scheme:	
2.3%	Equity investments	2.0%
2.3%	Bonds	2.0%
2.3%	Property	2.0%
2.3%	Cash and net debtors / creditors	2.0%
	Mortality assumptions:	
	Longevity at 65 for current pensioners:	
20.7	Men	19.8
22.9	Women	22.6
	Longevity at 65 for future pensioners:	
22.2	Men	21.2
24.6	Women	24.7
	General assumptions:	
1.9%	Rate of price increases	2.8%
3.0%	Rate of increase in salaries	3.6%
1.9%	Rate of increase in pensions	2.8%
2.3%	Rate for discounting scheme liabilities	2.0%
50.0%	Take-up of option to convert annual pension into retirement lump sum (pre-April 2009 service)	50.0%
75.0%	Take-up of option to convert annual pension into retirement lump sum (post-April 2009 service)	75.0%

The amount included in the Balance Sheet arising from the authority's obligation in respect of its defined benefit plans is as follows:

2019/20 £000	Pension Assets and Liabilities recognised in the Balance Sheet	2020/21 £000
5,021,000	Present value of the defined benefit obligation	6,057,000
(3,971,000)	Fair value of plan assets	(4,910,000)
1,050,000	Net liability arising from defined benefit obligation	1,147,000

The following tables set out the reconciliation of scheme assets and liabilities:

2019/20 £000	Reconciliation of present value of scheme liabilities	2020/21 £000
5,586,000	Opening balance at 1 April	5,021,000
189,000	Current service costs	157,000
135,000	Interest costs	117,000
32,000	Contributions by scheme participants	27,000
	Remeasurement (gains) and losses:	
(555,000)	Actuarial (gains) / losses arising from changes in financial assumptions	1,200,000
(181,000)	Actuarial (gains) / losses arising from changes in demographic assumptions	(173,000)
(37,000)	Other	(133,000)
(8,000)	Past service costs	0
(140,000)	Benefits paid	(159,000)
5,021,000	Closing balance at 31 March	6,057,000

2019/20 £000	Reconciliation of the movements in the fair value of scheme assets	2020/21 £000
4,137,000	Opening fair value of scheme assets	3,971,000
99,000	Interest income	91,000
	Remeasurement gain / (loss):	
(276,000)	Return on assets, excluding the amount included in the net interest cost	902,000
0	Other	(26,000)
119,000	Contributions by employer	104,000
32,000	Contributions by scheme participants	27,000
(140,000)	Benefits paid	(159,000)
3,971,000	Closing fair value of scheme assets	4,910,000

13.1.2. Analysis of Pension Fund's Assets

	2019/20				2020/21	
Quoted prices in active markets £000	Prices not quoted in active markets £000	Total £000	Local Government Pension Scheme assets	Quoted prices in active markets £000	Prices not quoted in active markets £000	Total £000
204,000	196,000	400,000	Cash and cash equivalents	79,000	3,000	82,000
			Equity Instruments:			
254,000	1,000	255,000	Consumer	283,000	0	283,000
206,000	1,000	207,000	Manufacturing	278,000	2,000	280,000
53,000	0	53,000	Energy and utilities	50,000	1,000	51,000
171,000	0	171,000	Financial institutions	174,000	0	174,000
101,000	1,000	102,000	Health and care	135,000	2,000	137,000
131,000	0	131,000	Information technology	227,000	0	227,000
916,000	3,000	919,000	Sub-total equity instruments	1,147,000	5,000	1,152,000
			Debt Securities:			
125,000	0	125,000	Corporate Bonds (investment grade)	0	0	0
			Private Equity:			
0	475,000	475,000	All	0	878,000	878,000
			Property:			
0	360,000	360,000	UK	0	398,000	398,000
			Other investment funds:			
1,128,000	98,000	1,226,000	Equities	46,000	1,672,000	1,718,000
174,000	285,000	459,000	Bonds	0	664,000	664,000
2,000	0	2,000	Commodities	0	2,000	2,000
0	0	0	Infrastructure	0	5,000	5,000
0	5,000	5,000	Other	0	10,000	10,000
1,304,000	388,000	1,692,000	Sub-total other investment funds	46,000	2,353,000	2,399,000
			Derivatives:			
0	0	0	Other	1,000	0	1,000
2,549,000	1,422,000	3,971,000	Total Assets	1,273,000	3,637,000	4,910,000

13.1.3. Investment Strategy

The investment strategy is set for the long-term but is monitored constantly and reviewed every 3 years using asset-liability modelling to ensure that it remains appropriate to the Fund's liability profile.

13.1.4. Impact on the Authority's Cash Flows

The objectives of the Fund are to keep employers' contributions at as constant a rate as possible. The Fund has agreed a strategy with the scheme's actuary to achieve a funding rate of 100% over time. Funding levels are monitored on an annual basis. The next triennial valuation is due to be completed as at 31 March 2023.

The total contributions expected to be made by the council to Strathclyde Pension Fund in the year to 31 March 2022 is £85.000 million.

The weighted average duration of the defined benefit obligation for scheme members is 18.3 years (2019/20 18.3 years).

13.2. Scottish Teachers' Superannuation Scheme

The Scottish Teachers' Superannuation Scheme is an unfunded multi-employer defined benefit scheme. The scheme is financed by payments from employers and from those current employees. As the scheme is not able to identify each body's share of the underlying liabilities on a consistent and reasonable basis, the pension costs are accounted for as if it were a defined contribution scheme. Glasgow City Council has no liability for other employer's obligations to the multi-employer scheme and as the scheme is unfunded there can be no deficit or surplus to distribute on the wind-up of the scheme or withdrawal from the scheme.

As a proportion of the total contributions into the Teachers' Pension Scheme during the year ending 31 March 2021, the council's level of participation in the scheme is approximately 9.7%.

The employer's rate of contribution for the teachers' pension scheme administered by the Scottish Government is set with reference to a funding valuation undertaken by the scheme actuary. The employer's contribution rate from 1 April 2019 to 31 August 2019 was 17.2%; this increased to 23.0% on 1 September 2019. The last four-yearly valuation was undertaken as at 31 March 2016. The employee rate was 9.9% throughout the year. The next valuation will be as at 31 March 2020 and this will set contribution rates from 1 April 2023. The amount paid over to the Scottish Public Pensions Agency was as follows:

2019/20 £000	Scottish Teachers Superannuation Scheme	2020/21 £000
46,885	Employer's Contributions	54,394
21,386	Employee's Contributions	22,413
68,271	Total	76,807

The employer's contributions due to be paid in the next financial year are estimated to be £54.938 million.

In addition, the council is responsible for all pension payments relating to added years benefits it has awarded, together with the related increases. In 2020/21 these amounted to £6.124 million (2019/20 £6.179 million).

13.3. Capital cost of discretionary increases

Councils are also required to disclose the capital cost of discretionary increases in pensions payments, whether the employees are members of the Local Government Pension Scheme or the Scottish Teachers' Superannuation Scheme. In 2020/21 the capitalised costs attributable to the early retirals from Glasgow City Council and from predecessor authorities were as follows:

2019/20 £000	Capital cost of discretionary increases	2020/21 £000
95	Current year	0
342,905	In earlier years	371,000
343,000	Total	371,000

14. Grant income

The council credited the following grants, contributions and donations to the Comprehensive Income and Expenditure Statement in 2020/21:

2019/20 £000	Grant income in the Comprehensive Income and Expenditure Statement	2020/21 £000
	Credited to Taxation and Non-specific Grant Income	
(879,572)	General Revenue Grant	(1,197,255)
(356,234)	Redistribution from Non-Domestic Rates pool	(238,445)
(113,154)	Capital Grant and Contributions	(125,927)
	Credited to Services	
(293,375)	Housing benefit subsidy	(277,379)
(121,198)	Housing investment	(102,889)
(148,378)	Health Board	(251,609)
(18,241)	Criminal Justice	(19,169)
(3,561)	Benefits administration subsidy and initiatives	(4,252)
(30,356)	Attainment funding	(31,284)
(29,652)	Early Learning and Childcare	(50,723)
(8,077)	Various education services grants	(17,382)
(21,369)	Various other grants	(36,210)
(11,227)	Various other contributions	(11,373)
(2,034,394)	Total	(2,363,897)

15. Agency income and expenditure

The council is the billing authority for Non-Domestic Rates in Glasgow and, in this role, acts as an agent of the Scottish Government. During 2020/21, the council billed £218.818 million (2019/20 £376.076 million) on behalf of the Scottish Government. After provisions for bad and doubtful debts, and prior year adjustments, the council contributed £191.226 million to the National Non-Domestic Rates Pool (2019/20 £347.422 million) and received back from the pool £238.445 million in income (2019/20 £356.234 million).

The council bills and collects domestic water and sewerage charges on behalf of Scottish Water along with its own Council Tax. During 2020/21 the council received £2.570 million for providing this service (2019/20 £2.565 million).

The council acted as agent on behalf of the Scottish Government in respect of the disbursement of Covid-19 funding during 2020/21, totalling £230m, mainly in relation to payments to support business.

16. Auditor remuneration

The council incurred fees of £0.658 million (2019/20 £0.644 million) for the statutory inspection of the Annual Accounts by Audit Scotland. No other services were provided by the appointed auditor in 2020/21 (or 2019/20).

17. Related party transactions

Related parties are organisations that the council can control or influence or who can control or influence the council. Scottish Government has effective control over the general operations of the council. It is responsible for providing the statutory framework within which the council operates, provides the majority of its funding in the form of grants and prescribes the terms of many of the transactions that the council has with other parties (e.g. council tax bills, housing benefits). Grants received from government departments are set out in note 14 on page 55.

The council has an interest in a number of companies and other public bodies. Where the interest in another entity is considered material, the entity is consolidated with the accounts of the council to form the Group Financial Statements. Further details on the combining entities are shown within the Group Financial Statements.

Related party transactions during the year and balances as at 31 March 2021 are as follows:

2019/20 Net Expenditure /	Debtor / (Creditor) at 31 March		2020/2	21	Debtor / (Creditor) at 31 March
(Income) £000	2020 £000	Related party transactions and balances	Expenditure £000	Income £000	2021 £000
562	46,079	Scottish Event Campus Ltd	0	(11)	44,463
38,239	4,562	City Building (Glasgow) LLP	39,708	(4,788)	(2,260)
43,883	(1,617)	City Building (Contracts) LLP	4,990	(726)	(4,950)
(224)	40,117	City Parking (Glasgow) LLP	12,599	(5,992)	32,098
74,091	5,952	Culture and Sport Glasgow	101,904	(11,532)	(12,289)
(85,303)	(625)	City Property Glasgow (Investments) LLP	10,339	(3,922)	1,069
3,352	4,683	City Property Glasgow (Operations SL1) LLP	8,090	(289)	4,764
5,204	9,914	City Property Glasgow (Operations SL2) LLP	7,565	0	2,067
1,991	165	City Property (Glasgow) LLP	2,248	(426)	65
7,575	(759)	Jobs & Business Glasgow	7,446	(1,169)	(675)
10,743	1,477	Strathclyde Partnership for Transport	10,802	0	3,528
114,859	(2,363)	Strathclyde Pension Fund	105,148	(4,170)	(2,475)
46,885	(4,371)	Teachers' Pension Fund	54,394	0	0
619	11	Clyde Gateway	963	0	1
14,727	(45,350)	Glasgow City Integration Joint Board	351,147	(275,926)	(116,872)
(34)	0	Scotcash	46	(103)	0

Note: Related parties disclosure acknowledge key management personnel of Glasgow City Council and associated group as set out in the respective Remuneration Reports. Key councillors are identified as members of group bodies.

In addition to transactions with related companies and other related bodies noted above, significant revenue and capital payments made to organisations where council members are represented, totalled £4.779 million (2019/20 £20.894 million), broken down as follows:

2019/20 £000	Organisation	2020/21 £000
19,073	NHS Greater Glasgow & Clyde	4,630
1,821	Citizens Theatre	149
20,894	Total	4,779

There were no significant transactions during the year or balances held with any other organisation on which council officers are represented or have interests.

18. Operating leases

The council utilises vehicles, plant, furniture and equipment under the terms of an operating lease. Lease rentals charged to the Comprehensive Income and Expenditure Statement in the year for such assets total £3.472 million (2019/20 £3.567 million). The future minimum lease payments due under non-cancellable leases in future years and in cash terms are as follows:

2019/20 £000	Operating lease commitments	2020/21 £000
203	No later than one year	142
312	Later than one year and not later than five years	375
34	Later than five years	0
549	Total	517

19. Long-term assets

19.1. Valuation of long-term assets

Category	Valuer	Basis of Valuation	Date of last full Valuation	Useful Life
Property, plant and equipment:				
Other land and buildings	City Property (Glasgow) LLP	Current value	March 2021	Land – Not applicable Buildings – 40 years
Vehicles, plant, furniture and equipment	Not applicable	Depreciated historic cost	Not applicable	5-10 years
Infrastructure assets	Not applicable	Depreciated historic cost	Not applicable	40 years
Community assets	Not applicable	Valued at £1 on 1 April 1994, with additions valued at cost	Not applicable	Not applicable
Assets under construction	Not applicable	Cost	Not applicable	Not applicable
Corporate surplus assets	City Property (Glasgow) LLP	Fair value	March 2018	40 years
Other long-term assets:				
Heritage assets	Not applicable	Declared valuation for insurance purposes, fair value or cost	Not applicable	Not applicable
Investment property	City Property (Glasgow) LLP	Fair value	March 2021	40 years
Intangible assets	Not applicable	Depreciated historic cost	Not applicable	7 years
Assets held for sale	City Property (Glasgow) LLP	Lower of carrying value at date declared held for sale and fair value less cost of sale.	Date declared surplus	40 years

Land and buildings are re-valued on a five year rolling basis in accordance with the guidelines provided within the Royal Institution of Chartered Surveyors Valuation Standards Manual. In addition, any material changes in the value of individual assets that arise between the periodic valuations are immediately reflected in the Balance Sheet.

19.2. Depreciation

Depreciation is calculated on a straight-line basis and is provided for all operational and surplus assets other than land, community assets and heritage assets. The useful life of property assets are determined in consultation with City Property (Glasgow) LLP. Technical officers within services determine non-property asset lives. Infrastructure assets are depreciated over 40 years.

19.3. Community assets

When the council's asset register was first compiled in 1994, existing community assets were included at £1 in accordance with accepted practice. Additions to this category since 1994 have been added at cost.

19.4. Heritage assets

The council's heritage assets comprise museum and gallery collections, which are held according to valuations for insurance purposes, and civic regalia, held at fair value. Where the council holds information on the cost of statues and fountains, these are included at cost. However, where information on cost or value is not available, and where cost of obtaining information outweighs benefit to users of the Annual Accounts, these assets are not recognised in the Balance Sheet.

19.5. Summary of capital expenditure and sources of finance

2019/20 £000	Capital expenditure and sources of finance	2020/21 £000
	Capital investment	
634,003	Property, plant and equipment	138,113
35	Heritage assets	23
186	Intangible assets	2,668
0	Investment property	1
103	Assets held for sale	133
634,327	Total expenditure	140,938
	Sources of finance	
(387,120)	Net borrowing	13,335
464,457	Asset sales	9,785
453,010	Assets acquired under finance leases	12
101,572	Government grants and other capital contributions	115,536
2,408	Revenue contributions	2,270
634,327	Total sources of finance	140,938

19.6. Summary of assets held

19.6.1. Intangible assets

These assets relate wholly to software licences purchased by the council over the current and previous financial years.

19.6.2. **Property**

To deliver the wide range of services it provides, the council operates over 300 schools, owns more than 150 cultural and recreational facilities, around 300 playing pitches and 46 residential facilities for the young, elderly and those with learning or physical disabilities. The council has over 150 offices, depots and workshops throughout the city and, in addition, operates a wide range of other facilities including, for example, crematoria and cemeteries.

19.6.3. Plant, vehicles and equipment

The council directly owns a fleet of around 250 vehicles, with additional vehicles held under the terms of a finance lease.

19.6.4. Infrastructure

Included within the city's infrastructure are approximately 1,700 kilometres of roads, around 300 road bridges and over 70,000 street lighting units.

19.6.5. Community assets

Included within this category are parklands, amenity sites and allotments.

19.6.6. Heritage assets

These assets include historical monuments, museum and gallery collections, works of art and civic regalia.

19.6.7. Assets held under finance leases

The council utilises property as well as a number of vehicles, plant and equipment under the terms of a finance lease. Lease rentals payable under these arrangements in the year total £24.632 million (2019/20 £17.527 million), comprising £24.290 million (2019/20 £16.036 million) charged to the Comprehensive Income and Expenditure Statement in respect of interest and £0.342 million (2019/20 £1.491 million) in respect of principal repayments.

The net carrying amount within property, plant and equipment with regard to assets held under finance leases is £477.541 million in respect of other land and buildings and £0.979 million in respect of vehicles, plant, furniture and equipment.

19.7. Commitments under capital investments

The council's approved capital investment programme will continue to progress during 2021/22 and subsequent years. As at 31 March 2021, the council has outstanding commitments on significant contracts for capital investment totalling £120.864 million (31 March 2020 £141.349 million). These outstanding commitments comprise the following:

Project description	Outstanding commitment at 31 March 2021 £000	Contract completion
Sighthill TRA – City Deal	22,823	End 2021
ICT Development and Innovation	26,734	End 2025
Education Estate Investment 2017-2021	14,546	End 2022
Children's Residential Strategy	4,544	End 2021
Various other projects (87 contracts)	52,217	Various
Total	120,864	

As at 31 March 2021, outstanding obligations to make payments under finance leases are as follows:

2019/20 £000	Finance lease obligations	2020/21 £000
414	Not later than one year	832
7,194	Later than one year and not later than five years	9,030
528,119	Later than five years	524,890
535,727	Total	534,752

The total outstanding obligations are accounted for within short-term creditors (leases expiring within one year) £0.832 million (2019/20 £0.414 million) and deferred liabilities (leases expiring after one year) £533.920 million (2019/20 £535.313 million).

19.8. Fair value measurement of non-financial assets

Surplus assets and assets held for sale are valued at fair value. Valuation reports prepared for these assets incorporate the methodology employed by the valuer in arriving at their opinion of value. The methodology includes comparable data which is recognised in accordance with the fair value measurement hierarchy. The valuers seek to minimise the volume of unobservable inputs and maximise the volume of observable inputs in forming their opinion of value. For these asset classes, the valuation inputs generally comprise either level 2 or level 3 inputs with adjustments not limited to location, rental growth, lease terms, covenants, costs, discount rates and vacancy levels. For valuations conducted in 2020/21, both the income and market valuation techniques were widely adopted in forming opinions of fair value. The resulting valuations for surplus assets of £43.297 million and assets held for sale of £8.775 million were entirely based on level 2 inputs.

19.9 Tax Incremental Financing (TIF) Projects

The council entered into an agreement with the Scottish Government in October 2012 in respect of the Buchanan Quarter Tax Increment Finance (TIF) scheme. This agreement essentially allows for the repayment of debt arising from infrastructure investment from incremental Non-Domestic Rates (NDR) revenue. The assets to be funded by the TIF project largely comprise public realm and infrastructure improvements within the Buchanan Quarter of Glasgow city centre.

The project is for a period of 25 years, with the first material capital investment incurred during the financial year ending 31 March 2014. During the TIF project period, the council is entitled to retain the TIF revenue from its NDR revenue, a pro-rated amount of NDR equal to the amount (if any) by which the collected amount exceeds the baseline collectable amount. The council is required to apply 100% of the TIF revenue towards repayment of the TIF debt. Following repayment in full, and until the end of the project period, the council is entitled to retain 50% of the TIF revenue for further infrastructure investment.

Net capital expenditure incurred in the year to 31 March 2021, to be funded from borrowing, in respect of TIF assets totalled £nil (2019/20 £0.047 million). This is reflected within the 'Summary of capital expenditure and sources of finance', outlined within note 19.5 on page 59. Total TIF debt, to be repaid over the project period, in respect of investment to 31 March 2021, has been calculated in accordance with Local Government Finance Circular No. 8/2016 at £21.773 million (£21.773 million at 31 March 2020).

20. Property, Plant and Equipment

This note details the movement in Property, Plant and Equipment (PPE) during 2020/21. The valuation bases, useful lives and depreciation methods used are disclosed within notes 19.1 and 19.2 (page 58). A summary of capital expenditure during the year, together with the sources of finance and the amount of contractual commitments for PPE, are disclosed separately in notes 19.5 (page 59) and 19.7 (page 60).

Movement in PPE 2020/21	Other Land and Buildings £000	Vehicles, Plant, Furniture and Equipment £000	Infrastructure Assets £000	Community Assets £000	Assets Under Construction £000	Assets	Total Property, Plant and Equipment £000
Net book value at 1 April 2020	2,313,894	88,371	733,875	23,359	103,111	33,524	3,296,134
Additions	13,411	20,582	42,001	13	62,104	2	138,113
Revaluations	(24,823)	0	0	0	0	2,246	(22,577)
Impairment	582	0	0	0	0	0	582
Depreciation	(77,847)	(22,970)	(26,978)	0	0	(43)	(127,838)
Disposals	(305)	0	0	0	0	(913)	(1,218)
Other movements	17,705	29,109	7,153	0	(44,865)	8,481	17,583
Net book value at 31 March 2021	2,242,617	115,092	756,051	23,372	120,350	43,297	3,300,779
Gross book value	2,468,647	223,533	1,063,926	23,372	120,350	43,504	3,943,332
Accumulated depreciation	(226,030)	(108,441)	(307,875)	0	0	(207)	(642,553)
Net book value at 31 March 2021	2,242,617	115,092	756,051	23,372	120,350	43,297	3,300,779

Movement in PPE 2019/20	Other Land and Buildings £000	Vehicles, Plant, Furniture and Equipment £000	Infrastructure Assets £000	Community Assets £000	Assets Under Construction £000	Corporate Surplus Assets £000	Total Property, Plant and Equipment £000
Net book value at 1 April 2019	2,254,402	86,049	693,434	23,118	124,243	37,517	3,218,763
Additions	493,039	17,841	58,208	230	64,677	8	634,003
Revaluations	40,371	0	0	0	0	(3,414)	36,957
Impairment	(4,229)	0	0	0	0	(9)	(4,238)
Depreciation	(68,904)	(27,099)	(25,334)	0	0	(48)	(121,385)
Disposals	(453,010)	(534)	0	0	0	(1,260)	(454,804)
Other movements	52,225	12,114	7,567	11	(85,809)	730	(13,162)
Net book value at 31 March 2020	2,313,894	88,371	733,875	23,359	103,111	33,524	3,296,134
Gross book value	2,474,473	264,355	1,023,149	25,077	103,111	33,701	3,923,866
Accumulated depreciation	(160,579)	(175,984)	(289,274)	(1,718)	0	(177)	(627,732)
Net book value at 31 March 2020	2,313,894	88,371	733,875	23,359	103,111	33,524	3,296,134

21. Heritage assets

This note details the movement in Heritage Assets during 2020/21. The valuation bases, useful lives and depreciation methods used are disclosed within notes 19.1 and 19.4 (page 58).

Movement in Heritage assets	Fine art £000	Civic regalia £000	Statues and fountains £000	Total Heritage assets £000
Coot on Voluntian				
Cost or Valuation:				
At 1 April 2019	1,400,000	560	16,816	1,417,376
Additions in year	0	0	35	35
Revaluations	0	0	(52)	(52)
At 31 March 2020	1,400,000	560	16,799	1,417,359
Movement in 2020/21:				
Additions in year	0	0	23	23
Revaluations	0	97	0	97
Transfers	0	0	11	11
At 31 March 2021	1,400,000	657	16,833	1,417,490

The following table shows assets that may be regarded as Heritage Assets, which have not been included in the Balance Sheet as the council considers that obtaining valuations would involve disproportionate cost, or reliable cost or valuation information cannot be obtained for these items. This is because of the diverse nature of assets held, the number of assets held and the lack of comparable market values. The Code therefore permits such assets to be excluded from the Balance Sheet.

Assets excluded from Heritage Assets	Estimated number of assets 31 March 2021
Fountains	5
Statues	51
War memorials	31

22. Intangible assets

The council accounts for purchased software licences held for various Information and Communications Technology (ICT) systems used throughout the council as Intangible assets. The cost of the licences are written-off on a straight-line basis over the expected life of the licences, which is seven years for all systems. The council does not recognise any internally generated intangible assets.

There have been no changes to the estimated useful life and there have been no revaluations of intangible assets during the year. The amortisation charge for intangible assets in 2020/21 was £1.672 million (2019/20 £1.782 million). There has been no impairment charge in 2020/21 (2019/20 £nil). The movement on intangible asset balances during the year is as follows:

2019/20 £000	Movement in Intangible assets	2020/21 £000
	Balance at start of year:	
21,911	Gross carrying amounts	22,127
(13,248)	Accumulated amortisation	(15,030)
8,663	Net carrying amount at start of year	7,097
186	Additions	2,668
30	Transfers	5,170
(1,782)	Amortisation for the period	(1,672)
7,097	Net carrying amount at end of the year	13,263
	Comprising:	
22,127	Gross carrying amounts	19,573
(15,030)	Accumulated amortisation	(6,310)
7,097	Net carrying amount at end of the year	13,263

23. Assets held for sale

Assets are recognised as held for sale when their carrying value is likely to be recovered principally through a sale transaction rather than through continued use. At 31 March 2021, the valuation of assets held for sale was £8.775 million (£19.271 million as at 31 March 2020).

2019/20 £000	Assets Held for Sale	2020/21 £000
15,349	Balance at 1 April	19,271
	Assets newly classified as held for sale:	
14,766	Property, plant and equipment	2,408
(2,528)	Revaluation losses	(164)
	Assets declassified as held for sale:	
(1,634)	Property, plant and equipment	(8,748)
(6,785)	Assets disposed	(4,125)
103	Expenditure in year	133
19,271	Balance at 31 March	8,775

24. Net short-term debtors

The net short-term debtors balance consists of amounts owed to the council, primarily in respect of Council Tax and grants, and H.M. Revenue and Customs debtors. It also includes sums due from other authorities and various other sundry debtors. During 2020/21, there was an accounting adjustment made to debtors and the associated impairment loss within the Financial Statements of £18.252 million. This mainly related to Council Tax (£14.682 million). The individual Non-Domestic Rates debtors are not included in the Balance Sheet but the outstanding debt and impairment loss are monitored separately, with the council acting as a collecting agent for the Scottish Government. Records associated with all outstanding debts are retained and recovery action will continue to be taken, where possible. The following table shows an analysis of debtors outstanding by customer group:

2019/20 £000	Analysis of net short-term debtors	2020/21 £000
105,636	Bodies external to general government	101,811
88,487	Central government bodies	118,788
4,065	Other local authorities	5,684
7,034	NHS bodies	34,399
48	Public corporations and trading funds	104
205,270	Total	260,786

25. Cash and cash equivalents

The council hold cash in hand, as well as deposits with financial institutions. Cash equivalents are short-term, highly liquid investments, principally held to meet liabilities in the short-term, rather than to make an investment gain. They are readily convertible into known amounts of cash and are subject to insignificant risk of changes in value. The balance of cash and cash equivalents comprises the following elements:

2019/20 £000	Cash and cash equivalents	2020/21 £000
41,237	Short-term deposits	220,004
14,380	Bank current accounts	26,333
183	Cash imprest held by the council	182
55,800	Total	246,519

26. Short-term creditors

The short-term creditors balance consists of amounts received in advance or owed by the council, primarily in respect of payroll, grants and various other sundry creditors. The following table provides further analysis by supplier group:

2019/20 £000	Analysis of creditors	2020/21 £000
248,686	Bodies external to general government	415,169
35,663	Central government bodies	45,815
3,096	Other local authorities	33,525
2,190	NHS bodies	3,156
1,025	Public corporations and trading funds	1,925
290,660	Total	499,590

27. Provisions

The council has identified a number of material liabilities, where the amount or timing of the transaction is uncertain, and made provision for future expenditure. All provisions have been reassessed at the financial year end. The following table provides an analysis of the movement in provisions during 2020/21:

Provisions	Asset decommissioning £000	Employee related legal cases £000	Other outstanding legal cases £000	Other provisions £000	Total £000
Balance as at 1 April 2020	22,048	7,714	219	2,012	31,993
Additional provisions made during the year	181	437	81	263	962
Costs incurred and charged against provision	(1,421)	(2,211)	(51)	(27)	(3,710)
Unused amounts reversed during the year	0	0	0	(84)	(84)
Balance at 31 March 2021	20,808	5,940	249	2,164	29,161

Provisions for asset decommissioning reflect the council's liability for restoration and ongoing maintenance in respect of landfill sites formerly operated by the council, principally Cathkin Landfill Site. These have been provided for based on the net present value of estimated future costs.

Provisions for employee related legal cases comprise mainly of the provision for the assessment of equal pay obligations, £5.422 million. In addition there is provision for the estimated level of holiday pay potentially due, £0.518 million. During 2020/21, £2.040 million equal pay compensation payments have been met from the provision.

Provisions for other outstanding legal cases relates to estimated payments, £0.249 million at 31 March 2021, in respect of the potential clawback of payments made by Municipal Mutual Insurance Limited to former employees of SRC and GDC under occupational disease claims. This follows the Supreme Court ruling on Employers' Liability Insurance 'Trigger' Litigation on 28 March 2012. Payments of £0.051 million were made in respect of claims by former employees of Strathclyde Regional Council (SRC) and Glasgow District Council (GDC) during 2020/21.

Other provisions include estimated future costs in relation to the bulk waste contract (£0.482 million), estimated future costs for the recycling contract (£0.652 million), provision for future warranty claims (£0.235 million) and financial guarantees in relation to loan repayments and bond issue relating to group subsidiaries (£0.795 million). During the year, the financial guarantees were amortised, allowing the release of £0.031 million from the provision.

28. Financial instruments

The statement of accounting policies in note 1.25 on page 34, explains the requirement of the reporting basis for financial instruments.

28.1. Categories of financial instruments

Financial instruments in the Balance Sheet at 31 March 2021 comprise the following financial assets and financial liabilities with their measurement bases.

	2019/20				2020/21	
Fair value through profit and loss £000	Amortised cost £000	Total £000	Financial assets	Fair value through profit and loss £000	Amortised cost	Total £000
			Long-term:			
3,603	0	3,603	Investments	4,050	0	4,050
0	3,617	3,617	Debtors	0	3,681	3,681
			Short-term:			
266	55,800	56,066	Investments	30,712	246,519	277,231
0	180,865	180,865	Debtors	0	215,547	215,547
3,869	240,282	244,151	Total financial assets	34,762	465,747	500,509

2019/20 Amortised cost £000	Financial liabilities	2020/21 Amortised cost £000
	Long-term:	
1,335,834	Borrowing	1,318,285
43,632	Creditors	53,988
	Short-term:	
162,869	Borrowing	129,302
259,406	Creditors	444,506
1,801,741	Total financial liabilities	1,946,081

28.2. Income, expense, gains and losses on financial instruments

Income, expense, gains and losses for the year ended 31 March 2021 and recognised within the Comprehensive Income and Expenditure Statement (page 21) for financial instruments comprise the following:

2019/20 £000	Income, expense, gains and losses on financial instruments	2020/21 £000
	(Income) and expense from:	
(5,881)	Interest revenue from financial assets measured at amortised cost	(7,269)
96,208	Interest expenses	104,436
32	Management fee	36
90,359	(Income) and expenses	97,203
	Net (gains) and losses on:	
(150)	Financial assets measured at fair value through profit or loss	(880)
3,737	Financial assets measured at amortised cost	8,268
3,587	Total net (gains) / losses	7,388
93,946	Total (income), expense, (gains) and losses	104,591

28.3. Fair value of assets and liabilities carried at amortised cost

Financial liabilities and financial assets represented by loans and receivables are carried in the Balance Sheet at amortised cost. The fair value can be assessed by calculating the present value of the cash flows that will take place over the remaining term of the instruments. The rates quoted in this valuation were obtained by the council's treasury management advisors from the market on 31 March 2021.

In terms of the fair value measurement hierarchy, the financial instruments measured at fair value are considered level 2 being inputs other than quoted prices included within level 1 that are observable for the asset or liability, either directly or indirectly.

The calculations are made using the following assumptions:

- (i) The PWLB new loan rate, in force at 31 March 2021, has been used as the discount rate for PWLB debt;
- (ii) For other market debt and investments the discount rate used is the rate available for an instrument with the same terms from a comparable lender;
- (iii) Interpolation techniques have been used between available rates where the exact maturity date was not available;
- (iv) No early repayment or impairment is recognised.

2019/20			2020/21	
Carrying Amount £000	Fair Value £000	Valuation of financial liabilities	Carrying Amount £000	Fair Value £000
1,498,703	1,847,946	Borrowing	1,447,587	1,907,088

The fair values of all financial instruments have been calculated. The fair value of financial liabilities is more than the carrying amount because the council's portfolio of loans includes a number of fixed rate loans where the interest rate payable is higher than the rates available for similar loans at the Balance Sheet date. The council's commitment to pay interest above current market rates increases the amount the council would have to pay if the lender requested or agreed to early repayment of the loan.

28.4. Nature and extent of risks arising from financial instruments

The council's management of treasury risks minimises the council's exposure to the unpredictability of financial markets and protects the financial resources available to fund services. The council has fully adopted CIPFA's 'Treasury Management in the Public Services: Code of Practice' and has written principles for overall risk management as well as written policies and procedures covering specific areas such as credit risk, liquidity risk and market risk.

28.5. Credit risk

Credit risk arises from the short-term lending of surplus funds to banks, building societies and other local authorities as well as credit exposures to the council's customers. The council's policy for managing credit risk is outlined within the approved Treasury Management Strategy. The following analysis summarises the council's potential maximum exposure to credit risk, based on past experience and current market conditions. No credit limits were exceeded during the financial year and the council expects full repayment on the due date of deposits placed with counterparties.

£000	2019/20 Impairment loss %	Estimated maximum exposure to default and uncollectability £000	Credit risk	£000	2020/21 Impairment loss	Estimated maximum exposure to default and uncollectability £000
55,617	0	0	Deposits with banks and other financial institutions	276,337	0	0
334,887	8.716	29,188	Customers	370,959	9.250	34,313
390,504		29,188	Total	647,296		34,313

The council does not generally allow credit for customers. The past due date for payments can be analysed as follows:

2019/20 £000	Aged debt profile	2020/21 £000
192,565	Less than 3 months	224,004
1,710	3 to 6 months	5,430
9,716	6 months to 1 year	3,161
130,896	More than 1 year	138,364
334,887	Total	370,959

28.6. Liquidity risk

As the council has access to borrowings from the PWLB, there is no significant risk that it will be unable to raise finance to meet its commitments under financial instruments. The council has safeguards in place to ensure that a significant proportion of its borrowing does not mature for repayment at any one time in the future to reduce the financial impact of re-borrowing at a time of unfavourable interest rates.

The maturity analysis of financial liabilities at nominal value is as follows:

2019/20 £000	Loans outstanding	2020/21 £000
896,304	Public Works Loans Board	867,921
449,000	Lender Option Buyer Option (LOBO)	449,000
10,255	Market debt	4,923
115,891	Temporary borrowing	99,117
1,471,450	Total	1,420,961
149,444	Less than 1 year	116,359
22,243	Between 1 and 2 years	45,692
78,982	2 to 5 years	82,512
204,433	5 to 10 years	173,379
125,948	10 to 30 years	107,448
836,400	30 to 50 years	841,571
54,000	50 to 70 years	54,000
1,471,450	Total	1,420,961

The maturity analysis of financial liabilities is outlined in the above table at nominal values. However, these liabilities are reflected in the Balance Sheet at amortised cost, which includes accrued interest of £12.943 million (£13.424 million in 2019/20) and an effective interest rate adjustment of £13.683 million (£13.829 million in 2019/20) in respect of LOBOs with stepped interest rates.

All trade and other payables are due to be paid in less than one year.

28.7. Market risk

28.7.1. Interest rate risk

Movements in market interest rates expose the council to risk due to uncertainty in the interest payable on borrowings and interest receivable on investments. Higher interest rates would increase the interest charged on variable borrowing and increase income received on variable rate lending, both of which would impact on the Comprehensive Income and Expenditure Statement.

A further risk in the movements of market rates is the impact on the fair value of borrowings and investments. An increase in interest rates would decrease the fair value of borrowings and investments at fixed rates. Changes to the fair value of borrowings do not impact on the council taxpayer as they are not carried at fair value in the council's Balance Sheet and are only reflected in the notes to the accounts for information.

The council has a number of strategies for managing interest rate risk. In conjunction with its treasury management advisors, the council actively monitors changes in interest rates to inform decisions on the lending of surplus funds, new borrowing and restructuring of debt.

According to this assessment strategy, at 31 March 2021, if interest rates had been 1% higher with all other variables held constant, the financial effect would be:

2019/20 £000	Estimated financial effect	2020/21 £000
3,014 (1,028)	Increase in the interest payable on variable rate borrowings Increase in interest receivable on variable rate investments	2,890 (781)
1,986	Net impact on the (surplus) or deficit on the provision of services	2,109

2019/20 £000	Other presentational changes (no impact on the Comprehensive Income and Expenditure Statement)	2020/21 £000
269,384	Decrease in the fair value of fixed rate borrowings	294,405

The impact of a 1% decrease in interest rates would be as above but with the figures being reversed.

28.7.2. Market price risk

Part of the council's Insurance Fund is invested in externally managed portfolios under the powers of Schedule 3 of the Local Government (Scotland) Act 1975 and Section 3 of the Local Government etc. (Scotland) Act 1994. The Insurance Fund investments were managed during the year by Ruffer Limited Liability Partnership.

The investment objectives of the fund are to achieve low volatility, positive returns from an actively managed portfolio of different asset classes, including internationally listed or quoted equities or equity related securities (including convertibles) or bonds which are issued by corporate issuers, supra-nationals or government organisations and currencies. The portfolio may also be invested in collective investment schemes, cash and money market instruments. Pervading these objectives is a fundamental philosophy of capital preservation. The principal performance objective of the portfolio is to achieve a positive total annual return, after all expenses, of double the Bank of England base rate.

28.7.3. Foreign exchange rate risk

Investment in foreign currency denominated equities and bonds forms a part of the investment strategy of funds managed by Ruffer Limited Liability Partnership and the foreign exchange risk is actively managed as a key element of the portfolio's asset allocation. In addition, the council held euros to meet future currency commitments with a sterling equivalent value of £0.218 million as at the 31 March 2021 exchange rate (£0.227 million at 31 March 2020). The potential financial impact of exchange rate movements in this respect is not material.

29. Deferred liabilities

Deferred liabilities represent amounts falling due in more than 12 months from the balance sheet date. An analysis of deferred liabilities at 31 March 2021 is provided in the following table:

2019/20 £000	Analysis of deferred liabilities	2020/21 £000
88,857	Long-term liability relating to the PPP secondary schools contract	80,317
535,313	Long-term lease liability relating to council properties, vehicles and equipment	533,920
27,190	Developers' contributions received for the provision of recreational greenspace in line with council policy	28,096
15,617	Other	40,380
666.977	Total	682,713
000,311	i Viui	002,713

30. Contingent liabilities

The council remains liable for potential liabilities arising from claims lodged against Strathclyde Regional Council (SRC) on a geographical basis. There is also a shared liability in connection with Municipal Mutual Insurance Limited, one of the key insurers of the former SRC (and other local authorities across the United Kingdom). Following the Supreme Court ruling on Employers' Liability Insurance 'Trigger' Litigation on 28 March 2012, the council has a provision to meet a 25% clawback of estimated payments made by Municipal Mutual Insurance Limited in respect of known claims. The council recognises a contingent liability for further unknown claims in the future.

The council recognises the potential for compensation claims following the prosecution of former members of staff at Kerelaw Residential School. Some claims will be historic and relate to SRC and some will post date reorganisation.

Whilst the council has made appropriate provision for all tax and national insurance liabilities and the settlement of all known outstanding claims in respect of equal pay and the implementation of the Workforce Pay and Benefits Review, the council recognises the potential for compensation claims in respect of cases not yet settled or presented.

The council recognises a potential liability in respect of guaranteeing any unfunded pension costs, which may arise in certain circumstances, in relation to employees of City Building (Glasgow) Limited Liability Partnership, City Building (Contracts) Limited Liability Partnership, Culture and Sport Glasgow, City Parking (Glasgow) Limited Liability Partnership, City Property (Glasgow) Limited Liability Partnership, Jobs & Business Glasgow and Glasgow Housing Association. As sponsoring authority, the council has guaranteed to accept liability for any unfunded costs which may arise relating to their membership of the Local Government Pension Scheme (LGPS) administered by Glasgow City Council should they cease to exist, withdraw from the LGPS or otherwise become unable to continue covering any unfunded liabilities with regard to the Local Government Pension Scheme (Scotland) Regulations 1998, as amended, or the Local Government (Discretionary Payments and Injury Benefits) (Scotland) Regulations 1998.

The council has provided two financial guarantees in relation to loan repayments of group subsidiaries (80% of loan value), namely City Parking (Glasgow) Limited Liability Partnership (original total loan £45 million) and City Property Glasgow (Investments) Limited Liability Partnership (original total loan £285 million). The council has also provided a financial guarantee in relation to bond returns of a group subsidiary (100% of bond return), namely City Property Glasgow (Operations SL) Ltd (original bond issued £195 million). The likelihood of these guarantees being called is assessed annually. As at 31 March 2021, the risk has been assessed as minimal and the guarantees have been accounted for on that basis. However, the council also recognises the potential for future liabilities in the event that the related companies do not meet their contractual obligations under the respective funding agreements.

The council recognises an exposure to risk with regard to possible future environmental claims associated with land transferred to Glasgow Housing Association.

The council recognises and has provided for the liability in respect of its obligation to undertake restoration and aftercare work in respect of former landfill sites. As at 31 March 2021, a sum of £20.806 million has been provided for, principally in respect of the former Cathkin Landfill Site. However, the council recognises a contingent liability in respect of other landfill sites formerly operated by the council. The timing of further liabilities in respect of asset decommissioning is uncertain and the associated costs cannot be reliably estimated at this time.

Various other actions and claims are pending. These include procurement claims, contractual disputes and employer, public and motor liability claims. The council is opposing these claims but continues to review each case individually for liabilities that arise as the legal process progresses.

It is anticipated that any costs subsequently arising from these contingent liabilities will in the main be borne by the council and not reimbursed by other parties.

31. Events after the balance sheet date

There were no material events between 31 March 2021 and the date of submission that require to be reflected in the Financial Statements.

32. Cash flow statement - Operating activities

2019/20 £000		2020/21 £000
1,444,003	Cash paid to and on behalf of employees	1,041,884
(879,572)	General Revenue Grant	(1,197,255)
(357,557)	Non-Domestic Rates receipts from national pool	(251,501)
96,242	Interest paid	103,812
(5,661)	Interest received	(5,740)
(96,462)	Dividends received	(880)
179,319	Other net operating cash payments	(133,537)
380,312	Net cash flows from operating activities	(443,217)

33. Cash flow statement - Investing activities

2019/20 £000		2020/21 £000
106 110	Durahasa of property plant and equipment and intensible access	157 115
186,118	Purchase of property, plant and equipment and intangible assets	157,445
0	Purchase of short-term and long-term investments	30,000
(464,457)	Proceeds from sale of property, plant and equipment and intangible assets	(9,785)
(112,319)	Other receipts from investing activities	1,928
(390,658)	Net cash flows from investing activities	179,588

34. Cash flow statement - Financing activities

2019/20 £000		2020/21 £000
(535,510)	Cash receipts of short-term and long-term borrowing	(187,388)
11,599	Other receipts from financing activities	(1,350)
11,695	Cash payments for the reduction of the outstanding liabilities relating to finance leases and on-balance sheet PPP contracts	(5,794)
494,507	Repayment of short-term and long-term borrowing	237,876
270	Other payments for financing activities	29,566
(17,439)	Net cash flows from financing activities	72,910

Council Tax Income Account

2019/20 £000	Council Tax	2020/21 £000
387,323	Gross Council Tax levied and contributions in lieu	408,325
	Less:	
(76,226)	Other discounts and reductions	(79,038)
4,252	Prior years' Council Tax	2,095
(15,643)	Provision for bad and doubtful debts	(23,725)
(68,038)	Council Tax Reduction	(75,762)
231,668	Transfers to Comprehensive Income and Expenditure Statement	231,895

Note: Council Tax Reduction replaced Council Tax Benefit on 1 April 2013. The funding is now included within the General Revenue Grant.

Notes to the Council Tax Income Account

The charge for each household is based on the valuation banding to which the dwelling is allocated by the Assessor. The Council Tax can be reduced by 25% where a dwelling has only one occupant. Where a property is both unoccupied and unfurnished a 6 month exemption from payment of Council Tax may be due. A 10% discount can be applied after the initial 6 months or for properties that are otherwise empty for up to 12 months, after which a 100% additional premium is payable, unless the property is being actively marketed for sale or let. The property bandings can be adjusted where the property has been adapted for use by disabled persons and total exemptions are available for where the property is only occupied by certain categories of resident, for example full-time students.

From 1 April 1996, charges in respect of water and sewerage became the responsibility of the relevant Water Authority, now Scottish Water. Glasgow City Council collects total monies and makes a precept payment to Scottish Water on the basis of anticipated collection rates.

Calculation of the Council Tax base (The Band D figures quoted are based on the Council Tax base as at 10 September 2019)

Band	Valuation	No. of dwellings	No. of exemptions	No. of disabled relief cases	No. discou		Total equivalent dwellings	Ratio to Band D	No. of Band D equivalents	Charges per band
Α	Up to £27,000	68,927	13,629	156	39,058	772	45,304	240/360	30,198	£883
В	£27,001 - £35,000	80,215	5,436	72	42,856	886	63,694	280/360	49,540	£1,031
С	£35,001 - £45,000	70,230	4,517	(18)	30,331	745	57,740	320/360	51,324	£1,178
D	£45,001 - £58,000	43,590	3,497	(15)	14,879	498	36,109	1	36,109	£1,325
Е	£58,001 - £80,000	30,581	2,723	(92)	8,708	401	25,389	473/360	33,358	£1,741
F	£80,001 - £106,000	13,961	1,361	(47)	3,158	194	11,667	585/360	18,959	£2,153
G	£106,001 - £212,000	6,433	338	(52)	1,194	103	5,693	705/360	11,149	£2,595
Н	Over £212,000	667	34	(4)	60	15	607	882/360	1,487	£3,246
									232,124	
					Add:	Class 1	7 and 24 dwe	llings	30	
					Less:	Provision	on for non-pay	ment	(11,608)	
						Band D	Equivalent (220,546	

Note: The charges above exclude the water and sewerage element of the Council Tax.

Non-Domestic Rates Income Account

2019/20 £000	Non-Domestic Rates	2020/21 £000
503,385	Gross rates levied and contributions in lieu	505,308
	Less:	
(127,309)	Relief and other deductions	(286,490)
(7,438)	Provision for bad and doubtful debts	(10,842)
368,638	Net Non-Domestic Rate Income	207,976
(21,216)	Prior years - adjustments	(16,750)
347,422	Contribution to National Non-Domestic Rates Pool	191,226
356,234	Sum due from central rates pool	238,445
356,234	Income credited to Comprehensive Income and Expenditure Statement	238,445

Notes to the Non-Domestic Rates Income Account

Non-Domestic Rates are a tax levied by local authorities on the occupiers of commercial property within their areas, as distinct from a charge for their use of service. The basis of tax, the rateable value of the property, was subject to revaluation by the Assessor at 1 April 2017. The uniform business rate for 2020/21 was set by the Scottish Government at 49.8p (49.0p in 2019/20), subsequently the Scottish Government applied a universal relief of 1.6% which offset the increase. Also in response to the impact of Covid-19, the Scottish Government introduced Retail, Hospitality, Leisure and Airport relief in 2020/21 which significantly increased the level of reliefs applicable. The Small Business Rates Relief scheme was superseded by the Small Business Bonus Scheme, introduced on 1 April 2008 and applies to properties with a rateable value up to and including £18,000. This scheme is funded by a supplement (1.3p and 2.6p in the pound) to the rate poundage for businesses with a rateable value of more than £51,000 and £95,000 respectively.

The contribution to the National Non-Domestic Rates Pool shown in the table above is the Non-Domestic Rates contributed by the council through the pooling arrangements for government grant purposes. The sum due from the central rates pool shown in the same table represents the Non-Domestic Rates distributed to the council through the aggregate external finance distribution.

Rateable values and numbers of premises as at 1 April

	Number of s	ubjects	Rateable values		
Premises	2019/20	2020/21	2019/20 £000	2020/21 £000	
Industrial and freight	2,088	2,095	49,698	49,406	
Commercial subjects					
Shops	8,332	8,321	293,454	293,396	
Offices	8,826	8,867	237,313	231,974	
Hotels, boarding houses etc.	317	319	29,648	28,865	
Others	3,774	3,940	113,219	113,419	
Miscellaneous and formula valued subjects	4,765	4,781	272,393	283,260	
Total	28,102	28,323	995,725	1,000,320	

Common Good Fund

The Common Good is the ancient patrimony of the former burghs, with additions that have taken place from time to time. The most concise statement of the administration of the Common Good Fund is contained in a judgement by Lord Kyllachy - "The Common Good is corporate property and falls as such to be administered by the council - and applied by them for the benefit of the community in such manner as, and using reasonable judgement as, they think proper". It is an indispensable qualification of any object, to which the Common Good can be legally applied, that it should be one in which the general public of Glasgow City Council, as distinct from the general public of any other locality, is interested.

The Common Good Fund (the Fund) primarily meets the cost of civic ceremonies and hospitality to distinguished visitors to the city. The principal assets of the Fund are its various properties throughout the city and financial investments.

The council has an approved policy to maintain the overall value of the Fund over time. The net assets of the Fund were £22.694 million as at 31 March 2021 (£18.698 million at 31 March 2020).

Common Good Fund Movement in Reserves Statement

	Total Usable Reserves £000
Balance at 1 April 2019	18,150
Movement in reserves during 2019/20:	
Total Comprehensive Income and (Expenditure)	548
Increase or (Decrease) in the year	548
Balance at 31 March 2020	18,698
Movement in reserves during 2020/21:	
Total Comprehensive Income and (Expenditure)	3,996
Increase or (Decrease) in the year	3,996
Balance at 31 March 2021	22,694

Comprehensive Income and Expenditure Statement for the year ended 31 March 2021

2019/20 Expenditure £000	2019/20 Income £000	2019/20 Net Expenditure £000	Service	Note	2020/21 Expenditure £000	2020/21 Income £000	2020/21 Net Expenditure £000
521	(51)	470	Common Good Fund		521	(1)	520
521	(51)	470	Cost of Services		521	(1)	520
0	(820)	(820)	Interest and investment income		0	(3,867)	(3,867)
51	(249)	(198)	Income, expenditure and changes in the fair value of investment properties		47	(696)	(649)
51	(1,069)	(1,018)	Financing and Investment (Income) and Expenditure		47	(4,563)	(4,516)
			•				
572	(1,120)	(548)	(Surplus) or Deficit on the Provision of Services	7	568	(4,564)	(3,996)
		(548)	Total Comprehensive (Income) and Expenditure				(3,996)

Balance Sheet as at 31 March 2021

2019/20 £000		Note	2020/21 £000
2,539	Investment property	2, 3	3,003
14,798	Long-term investments	4	16,636
17,337	Long-term Assets		19,639
1,094	Short-term investments	4	2,926
4	Inventories		17
40	Net short-term debtors		14
342	Cash and cash equivalents	5	174
1,480	Current Assets		3,131
(119)	Short-term creditors		(76)
(119)	Current Liabilities		(76)
18,698	Net Assets		22,694
18,698	Usable Reserves	6	22,694
18,698	Total Reserves		22,694

Notes to the Common Good Fund

1. Accounting policies

- 1.1 The financial statements for the year ended 31 March 2021 have been compiled on the basis of recommendations made by the Local Authority (Scotland) Accounts Advisory Committee (LASAAC) and have been prepared in accordance with the Code of Practice on Local Authority Accounting in the United Kingdom 2020/21 (the Code). The Code is based on International Financial Reporting Standards (IFRS), with interpretation appropriate to the public sector. The statements are designed to give a true and fair view of the financial performance and position of the Fund.
- 1.2 The accounting concepts of materiality, accruals, going concern and primacy of legislative requirements have been considered in the application of accounting policies. In this regard, the materiality concept means that information is included where the information is of such significance as to justify its inclusion. The accruals concept requires the non-cash effects of transactions to be included in the financial statement for the year in which they occur, not in the period in which the cash is paid or received. The going concern concept assumes that the council will not significantly curtail the scale of its operation. Wherever accounting principles and legislative requirements are in conflict, the latter shall apply.
- **1.3** The accounting convention adopted is historical cost, modified by the revaluation of certain categories of long-term assets and the fair value of investments.
- 1.4 Where the Fund has entered into a transaction denominated in a foreign currency, the transaction is converted into sterling at the exchange rate applicable on the transaction date. Where amounts in foreign currency are outstanding at the year end, they are reconverted at the exchange rate as at 31 March. Resulting gains or losses are recognised in the Financing and Investment Income and Expenditure line in the Comprehensive Income and Expenditure Statement.
- 1.5 Financial assets comprising the investment portfolio currently managed for the council by Ruffer Limited Liability Partnership are recognised as fair value through profit or loss. Financial assets (investments and debtors) and financial liabilities (borrowing and creditors) are recognised at amortised cost.

2. Investment property

The Fund owns a number of properties across the city, which are held to generate rental income or for capital appreciation. They are, therefore, accounted for as investment property and held at fair value in accordance with the Code. The valuations have been reported on the basis of 'material valuation uncertainty' due to Covid-19. This recognises the uncertainty associated with valuations although no effects on valuation have been evidenced at this point. The fair value must reflect market conditions at the balance sheet date and thus the fair value of investment property is reviewed annually for material differences. Gains or losses arising from changes in the fair value of the investment property are recognised in the Surplus or Deficit on the Provision of Services. Investment properties are not depreciated. The consumption of the economic benefits in the asset over time is, instead, automatically reflected in the property's fair value. All the investment properties are leased under operating leases to third parties. The amounts received in rental income are detailed at note 7 (page 80).

3. Fair value measurement of investment property

Each financial year, a valuation report is prepared for Common Good assets which incorporates the methodology employed by the valuer in arriving at their opinion of value. The methodology includes comparable data which is recognised in accordance with the fair value measurement hierarchy. The valuers seek to minimise the volume of unobservable inputs and maximise the volume of observable inputs in forming their opinion of value. For Common Good assets, the valuation inputs comprise level 2 inputs with adjustments not limited to location, rental growth, lease terms, covenants, costs, discount rates and vacancy levels. For 2020/21, both the income and market valuation techniques were widely adopted in forming opinions of fair value. The resulting valuation was £3.003 million at 31 March 2021.

4. Short and long-term investments

The Fund's investments were managed by Ruffer Limited Liability Partnership during the year. The fair value of investments as at 31 March 2021 was £19.562 million (£15.892 million at 31 March 2020). These are split between short and long-term investments on the Common Good Fund Balance Sheet. In terms of the fair value measurement hierarchy, short and long-term investments are considered to be valuations at level 1, being quoted prices (unadjusted) in active markets for identical assets that can be accessed at the measurement date.

The investment objective of the Fund is to achieve low volatility, positive returns from an actively managed portfolio of different asset classes, including internationally listed or quoted equities or equity related securities (including convertibles) or bonds, which are issued by corporate issuers, supra-nationals or government organisations, and currencies. The portfolio may also be invested in collective investment schemes, cash and money market instruments. Pervading this objective is a fundamental philosophy of capital preservation. The principal performance objective of the portfolio is to achieve a positive total annual return, after all expenses, of double the Bank of England base rate. Actual performance for the year to 31 March 2021 was 24%.

5. Cash and cash equivalents

Cash and cash equivalents of £0.174 million represents the balance held in the council's loans fund at 31 March 2021 (£0.342 million at 31 March 2020).

6. Reserves

The Code requires reserves to be summarised as Usable and Unusable Reserves. The Usable Reserve represents the accumulated Surplus on the Provision of Services. Following the introduction of IFRS 9 'Financial Instruments' in 2018/19 the cumulative gains/losses on unrealised equities now sit in the usable reserve and can fluctuate dependant on fund performance.

During 2020/21 the Surplus on the Provision of Services increased by £3.996 million, £2.608 million in relation to unrealised gains and £1.388 million in relation to ordinary activities. At 31 March 2021, the usable reserves balance is £22.694 million, £1.985 million relates to unrealised gains and £20.709 million relates to ordinary activities. In line with proper accounting practice, any element of the reserve related to unrealised gains may only be used to meet future unrealised losses and is not available to support ordinary activities.

There are currently no unusable reserves.

7. Analysis of income and expenditure

The following table provides an analysis of the Fund's income and expenditure:

2019/20 £000		2020/21 £000	%
	Where the money came from		
(820)	Interest and (gains)/losses on investments	(4,331)	95
(249)	Rental income	(232)	5
(51)	Other receipts	(1)	0
(1,120)	Total income	(4,564)	100
	How the money was spent		
367	Civic hospitality	0	0
0	Grants	290	51
51	Investment property costs	47	8
133	Treasury management	146	26
21	Other supplies and services	85	15
572	Total expenditure	568	100
(548)	(Surplus) or Deficit on the Provision of Services	(3,996)	

Sundry Trusts and Funds

Introduction

Sundry Trusts and Funds have been set up from donations made by various individuals and organisations over many years. It is generally the case that only income arising from these funds can be disbursed each year, thus ensuring that resources are available to meet their continuing requirements.

A total of 14 Sundry Trusts were held at 31 March 2021, with an overall balance of £17.579 million (£14.823 million at 31 March 2020).

The tables below include the 14 Sundry Trusts, distinguishing whether Glasgow City Council is sole trustee or not:

		Glasgow City Council is sole trustee	
Balance 2019/20 £000	Name of Fund	Objectives	Balance 2020/21 £000
Charities			
974	Lord Provost's Children's Fund	The prevention or relief of poverty, the advancement of education, the advancement of citizenship or community development and the relief of those in need by reason of age, ill health, disability, financial hardship or other disadvantage — beneficiaries of school age and under	1,15
841	Lord Provost's Fund for Older People	The prevention or relief of poverty, the advancement of citizenship or community development, the relief of those in need by reason of age, ill health, disability, financial hardship or other disadvantage – beneficiaries of retiral age	1,00
2,963	Lord Provost's Fund for Vulnerable Citizens	The prevention or relief of poverty, the advancement of education, the advancement of citizenship or community development, the relief of those in need by reason of age, ill health, disability, financial hardship or other disadvantage – beneficiaries between school age and retiral age	3,489
4,778		Charities	5,650
Non-Chariti	es		
17	Glasgow Education Trust	General purpose – education in schools	20
53	Glasgow Necropolis Fund	For the upkeep of the Necropolis	6
12	Southern Necropolis Lair Fund	For the upkeep of lairs and stones in Southern Necropolis	1
6,666	Art and Museum Purchase Fund	For the purchase of works of art for the council	7,94
253	Donald McPherson	For the purchase of books at the Mitchell Library	30
28	Louis E Campbell Bequests	For the purchase of books at the Mitchell Library	3
128	Mitchell Centenary Fund	For the purchase of books at the Mitchell Library	11
220	Barbara Collier Trust Fund	To advance the education and help assist pupils at Hyndland Secondary School to achieve a place at University	23
0	Lord Provost/Lady Provost Lunch	To raise funds for good causes	
7,377		Non-Charities	8,72

	Glasgow City Council is not sole trustee					
Balance 2019/20 £000	Name of Fund	Objectives	Balance 2020/21 £000			
Charities						
2,306	Blindcraft Trust Fund	Provide support of the blind or visually impaired	2,775			
362	Fossil Grove Trust	Provide support for the preservation of fossils at Victoria Park	428			
2,668		Charities	3,203			

Of the Sundry Trusts reported, 5 have charitable status, with a Total Reserves balance of £8.853 million at 31 March 2021 (£7.446 million at 31 March 2020). The remaining 9 trusts with non-charitable status have a Total Reserves balance of £8.726 million at 31 March 2021 (£7.377 million at 31 March 2020).

Sundry Trusts and Funds Movement in Reserves Statement

	Total Usable Reserves £000
Balance at 31 March 2019	14,774
Movement in reserves during 2019/20:	
Total Comprehensive Income and (Expenditure)	49
Increase or (Decrease) in the year	49
Balance at 31 March 2020	14,823
Movement in reserves during 2020/21:	
Total Comprehensive Income and (Expenditure)	2,756
Increase or (Decrease) in the year	2,756
Balance at 31 March 2021	17,579

Comprehensive Income and Expenditure Statement for the Year ended 31 March 2021

	2019/20					2020/21	
Charities £000	Non – Charities £000	Total £000	Sundry Trusts and Funds	Note	Charities £000	Non – Charities £000	Total £000
302	186	488	Expenditure		162	196	358
(52)	0	(52)	Income		(38)	0	(38)
250	186	436	Cost of Services		124	196	320
(242)	(243)	(485)	Interest and investment income		(1,531)	(1,545)	(3,076)
(242)	(243)	(485)	Financing and Investment Income		(1,531)	(1,545)	(3,076)
8	(57)	(49)	(Surplus) or Deficit on the Provision of Services		(1,407)	(1,349)	(2,756)
8	(57)	(49)	Total Comprehensive (Income) and Expenditure		(1,407)	(1,349)	(2,756)

Balance Sheet as at 31 March 2021

	2019/20					2020/21	
Charities £000	Non – Charities £000	Total £000	Sundry Trusts and Funds	Note	Charities £000	Non – Charities £000	Total £000
7,407	7,421	14,828	Long-term investments	1	8,823	8,758	17,581
7	0	7	Short-term debtors		7	0	7
39	6	45	Cash and cash equivalents	2	30	18	48
46	6	52	Current Assets		37	18	55
(7)	(50)	(57)	Short-term creditors		(7)	(50)	(57)
(7)	(50)	(57)	Current Liabilities		(7)	(50)	(57)
7,446	7,377	14,823	Net Assets		8,853	8,726	17,579
7,446	7,377	14,823	Usable Reserves	3	8,853	8,726	17,579
7,446	7,377	14,823	Total Reserves		8,853	8,726	17,579

Notes to the Accounts

1. Long-term investments

The fair value of investments managed by Ruffer Limited Liability Partnership at 31 March 2021 was £17.531 million (£14.778 million at 31 March 2020). The investment objectives of the Fund is to preserve the capital over rolling 12 month periods, and secondly to grow the portfolio at a higher rate (after fees) than could reasonably be expected from depositing the cash in a UK bank. The Fund is invested in a variety of different asset classes, including fixed interest stocks and equities (both UK and international), and an allocation of other risk investments designed to improve the overall return, but never to the extent of risking serious capital loss.

Further long-term investments held at 31 March 2021 total £0.050 million (£0.050 million at 31 March 2020) relating to a National Savings Deposit Bond.

In terms of the fair value measurement hierarchy the long-term investments measured at fair value are considered Level 1 being quoted prices (unadjusted) in active markets for identical assets that can be accessed at the measurement date.

2. Cash and cash equivalents

Cash and cash equivalents of £0.048 million represents the balance held in the council's loans fund at 31 March 2021 (£0.045 million at 31 March 2020).

3. Reserves

The Code requires reserves to be summarised as Usable and Unusable Reserves. The Usable Reserve represented the accumulated Surplus on the Provision of Services. Following the introduction of IFRS 9 'Financial Instruments' in 2018/19 the cumulative gains/losses on unrealised equities now sit in the usable reserve and can fluctuate dependant on fund performance.

During 2020/21 the Surplus on the Provision of Services increased by £2.756 million, an increase of £2.897 million in relation to unrealised gains and a decrease of £0.141 million in relation to ordinary activities. At 31 March 2021, the usable reserves balance is £17.579 million, £4.799 million relates to unrealised gains and £12.780 million relates to ordinary activities. In line with proper accounting practice, any element of the reserve related to unrealised gains may only be used to meet future unrealised losses and is not available for ordinary activities.

There are currently no unusable reserves.

Group Financial Statements

Introduction

The Code of Practice on Local Authority Accounting in the United Kingdom 2020/21 places a requirement on authorities to consider all their interests in external organisations, including limited companies and other statutory bodies. Where the interest is considered to be material, the authority is required to prepare a full set of Group Financial Statements, in addition to those prepared for the authority's single entity Financial Statements. The Group Financial Statements are designed to give a 'true and fair view' of the financial performance and position of the council's group.

Combining entities

The council has created a number of companies, commonly known as Arm's Length External Organisations (ALEOs), to further council objectives. Where the council has a 'controlling interest', these ALEOs are termed 'subsidiaries'. The council also has a 'significant interest' in a number of ALEOs, other companies and statutory bodies that are termed 'associates', and is an equal partner in the Glasgow City Integration Joint Board with NHS Greater Glasgow and Clyde that is termed as a 'joint board'. The subsidiaries, associates and joint board representing the combining entities are listed below. Additional information on these entities can be found in note 4 on pages 95 to 101.

Basis of consolidation

The Group Financial Statements for the year ended 31 March 2021 have been prepared on the basis of a full consolidation, with all financial transactions and balances of the council and its subsidiaries consolidated on a line by line basis. Capital transactions between group members have not been eliminated. 2019/20 expenditure and income has been restated by £25.584m to reflect capital transactions between group members. Associates and joint boards have been incorporated using the equity method, where an opening investment is recognised in the Group Balance Sheet and adjusted each year by the council's share of the associate's operating results, and other gains and losses. The accounting periods for all entities are for the year to 31 March 2021.

The consolidation has been completed on the basis of the audited accounts of each group entity. Scottish Event Campus Ltd, Jobs & Business Glasgow and City Parking LLP accounts include an "Emphasis of Matter" statement within their audit certificates, however, this does not affect the basis of consolidation.

Changes to group structure

During financial year 2020/21 there were no changes within the GCC group structure.

Subsidiaries

- Scottish Event Campus Limited
- City Building (Contracts) Limited Liability Partnership
- · Culture and Sport Glasgow, trading as Glasgow Life
- City Parking (Glasgow) Limited Liability Partnership
- City Property Glasgow (Investments) LLP
- City Property Glasgow (Operations SL1) LLP

- City Property Glasgow (Operations SL2) LLP
- City Property Glasgow (Operations SL) Limited
- Jobs & Business Glasgow

Associates and Joint Ventures

- Strathclyde Partnership for Transport
- Strathclyde Concessionary Travel Scheme
- Glasgow City Integration Joint Board
- City Building (Glasgow) Limited Liability Partnership

Group Comprehensive Income and Expenditure Statement for the Year ended 31 March 2021

Restated	Restated	Restated					
2019/20	2019/20	2019/20			2020/21	2020/21	2020/21
Exp.	Income	Net Exp.	Ormitan	Nere	Exp.	Income	Net Exp.
£000 110,137	£000 (11,728)	£000 98,409	Service Chief Executive's Office	Note	£000 124,933	£000 (12,337)	£000 112,596
196,387	(164,923)	31,464	Development & Regeneration Services		201,541	(12,537)	53,996
679,129	(81,951)	597,178	Education Services		746,336	(105,632)	640,704
379,863	(311,080)	68,783	Financial Services		355,513	(291,067)	64,446
232,419	(54,768)	177,651	Neighbourhoods and Sustainability		227,129	(33,373)	193,756
1,094,627	(647,324)	447,303	Social Work Services		1,127,788	(653,973)	473,815
15,852	(2,195)	13,657	Related Companies and Joint Boards		21,846	(250)	21,596
1,806	0	1,806	Equal Pay Obligation		438	0	438
108	(3)	105	Common Good Fund	6	133	(1)	132
195	(52)	143	Sundry Trusts	6	103	(31)	72
64,118	(39,881)	24,237	City Building (Contracts) LLP		49,956	(40,140)	9,816
7,747	(9,691)	(1,944)	City Parking (Glasgow) LLP		4,837	(612)	4,225
1,002	(468)	534	City Property Glasgow (Investments) LLP		1,580	(34)	1,546
114,199	(32,017)	82,182	Culture and Sport Glasgow		101,915	(14,509)	87,406
7,086	(417)	6,669	Jobs & Business Glasgow		6,866	(51)	6,815
32,172	(33,349)	(1,177)	Scottish Event Campus Ltd		21,665	(19,826)	1,839
2,936,847 (1,389,847)	1,547,000	Cost of Services (Gain) or loss on the disposal of Property, Plant and		2,992,579	(1,319,381)	1,673,198
0	(3,514)	(3,514)	Equipment.		0	(5,088)	(5,088)
0	(3,514)	(3,514)	Other Operating Expenditure		0	(5,088)	(5,088)
613	(2,815)	(2,202)	(Surplus) or deficit on Trading Operations where not included above		(499)	(2,240)	(2,739)
110,915	0	110,915	Interest payable		89,814	0	89,814
0	(5,204)	(5,204)	Interest and investment income		0	(10,407)	(10,407)
38,925	(9)	38,916	Net interest on the net defined benefit liability	10	27,758	0	27,758
9,639	(19,235)	(9,596)	Income, expenditure and changes in the fair value of investment properties	14	4,580	(27,493)	(22,913)
0	(25)	(25)	Minority interest		150	0	150
160,092	(27,288)	132,804	Financing and Investment Income and Expenditure		121,803	(40,140)	81,663
0	(879,572)	(879,572)	Non-ringfenced Government grants		0	(1,197,255)	(1,197,255)
0	(356,234)	(356,234)	Non-Domestic Rates		0	(238,445)	(238,445)
0	(231,668)	(231,668)	Council Tax / Community Charge		0	(231,895)	(231,895)
0	(113,154)	(113,154)	Capital grants and contributions		0	(125,927)	(125,927)
	, , ,	(1,580,628)	Taxation and Non-specific Grant Income		0	(1,793,522)	(1,793,522)
3,096,939 (95,662	(Surplus) or Deficit on the Provision of Services			(3,158,131)	(43,749)
0,000,000	0,001,211)	(10,566)	Share of (surplus) or deficit on provision of services by		0,117,302	(0,100,101)	(33,770)
		815	associates Tay expenses or (receipts) of subsidiaries	12			
		85,911	Tax expenses or (receipts) of subsidiaries Group (Surplus) or Poficit	12			38 (77 491)
		65,911	Group (Surplus) or Deficit Items that will not be reclassified to the (Surplus) or				(77,481)
		(46,731)	Deficit on the Provision of Services (Surplus) or deficit on revaluation of Property, Plant and				(9,396)
		(551,433)	Equipment Actuarial (gains) or losses on Pension Assets and Liabilities	10			67,928
		12,836	Other unrealised (gains) or losses	-			0,020
		•	Share of other comprehensive (income) and expenditure of				_
		(37,304)	associates				17,050
		25	Minority interest				(150)
		(622,607)	Other Comprehensive (Income) and Expenditure				75,432
		(536,696)	Total Comprehensive Income				(2,049)

Movement

₹.

Z

ö

ě

S

the

<

Ò ä

end

ed

 $\frac{\omega}{2}$

⊠a

<u>rch</u>

2021

Group Authority's Authority's share of share of Capital Usable Unusable Movement in Reserves Statement Capital Grants General Revenue Total Total Total Reserves of Reserves of Fund Reserve Reserve Unapplied Usable Unusable Authority Minority Total Subsidiaries Subsidiaries Fund Fund Reserves Reserves & Associates & Associates Reserve Account Reserves Interest Reserves £000 £000 £000 £000 £000 £000 £000 £000 £000 £000 £000 Balance at 1 April 2019 71,022 37,703 12,563 16,153 137,441 935,243 1,072,684 110,725 (6,078)6,283 1,183,614 Movement in reserves during 2019/20: Total Comprehensive Income and (Expenditure) (38,027)536,806 498,779 (38,027)0 0 0 (47,909)86,078 (252)536,696 Adjustments between group and authority accounts: 42,226 0 0 0 42,226 0 0 0 42,226 (42,226)Purchase of goods and services between subsidiaries Net Increase or (Decrease) before transfers 0 536,696 4,199 0 0 4,199 536,806 541,005 (90,135)86,078 (252)Adjustments between accounting and funding basis 85,267 0 0 11,582 96,849 (96.849)0 88,546 (88,546)0 under regulations tatement Net Increase or (Decrease) before transfers to other 11,582 101,048 541,005 536,696 89,466 0 0 439,957 (1,589)(2,468)(252)statutory reserves Transfers (to) and from other statutory reserves (5,082)2,646 2,436 0 0 0 0 0 0 0 for Increase or (Decrease) in the year 84,384 2,646 2,436 11,582 101,048 439,957 541,005 (1,589)(2,468)(252)536,696 Balance at 31 March 2020 155.406 1.375.200 40.349 14.999 27.735 238,489 1.613.689 109.136 (8,546)6.031 1,720,310 Movement in reserves during 2020/21: Total Comprehensive Income and (Expenditure) (118,146) 0 (118, 146)(7,375)(125,521)195,477 (67,967)60 2,049 Adjustments between group and authority accounts: 132,504 0 0 0 132,504 0 132,504 0 0 (132,504)Purchase of goods and services between subsidiaries Net Increase or (Decrease) before transfers 14,358 0 0 0 14,358 (7,375)6,983 62,973 (67,967)60 2,049 Adjustments to usable reserves permitted by accounting 0 0 0 16.536 (16,536)0 0 0 0 16.536 standards Adjustments between accounting and funding basis 60,891 0 0 10,391 71,282 0 15,377 0 (71,282)(15,377)under regulations Net Increase or (Decrease) before transfers to other 91,785 0 0 10,391 102,176 (95, 193)6,983 78,350 (83,344)2,049 60 statutory reserves Transfers (to) and from other statutory reserves 365 0 0 (7,070)6,705 0 0 0 0 0 2,049 Increase or (Decrease) in the year 84,715 6,705 365 10,391 102,176 (95,193)6,983 78,350 (83,344)60 Balance at 31 March 2021 240,121 47,054 15,364 38,126 340,665 1,280,007 6,091 1,722,359 1,620,672 187,486 (91,890)

Group Balance Sheet as at 31 March 2021

31 March 20 £000		Note	£000	31 March 21 £000
2,444,199	Other land and buildings		2,368,754	
97,797	Vehicles, plant, furniture and equipment		122,636	
733,875	Infrastructure assets		756,051	
23,359	Community assets		23,372	
103,111	Assets under construction		120,350	
33,524	Corporate surplus assets		43,297	
3,435,865	Property, Plant and Equipment	13		3,434,460
1,417,359	Heritage assets			1,417,490
216,818	Investment property	14		226,418
7,097	Intangible assets			13,263
33,260	Long-term investments			38,297
142,077	Investments in associates and joint boards	16		183,370
42,558	Long-term debtors			40,377
5,295,034	Long-term Assets			5,353,675
3,360	Short-term investments			33,638
3,112	Inventories			5,707
195,909	Net short-term debtors			211,233
182,622	Cash and cash equivalents	17		363,373
19,271	Assets held for sale			8,775
404,274	Current Assets			622,726
(173,045)	Short-term borrowing			(140,832)
(361,674)	Short-term creditors			(491,029)
(9,949)	Short-term provisions			(8,280)
0	Donated inventories account			(3,104)
(544,668)	Current Liabilities			(643,245)
(24,612)	Long-term provisions			(23,394)
(2,007,573)	Long-term borrowing			(1,978,960)
(1,119,775)	Net pensions liability	10		(1,282,243)
(215,381)	Deferred liabilities			(223,616)
(2,382)	Deferred tax liability			(2,421)
(20,712)	Deferred grants	18		(20,178)
(10,264)	Deferred income			(21,779)
(33,631)	Liabilities in associates and joint boards	16		(58,206)
(3,434,330)	Long-term Liabilities			(3,610,797)
1,720,310	Net Assets			1,722,359
155,406	General Fund Reserve			240,121
40,349	Revenue Reserve Funds			47,054
14,999	Capital Reserve Funds			15,364
27,735	Capital Grants Unapplied Account			38,126
238,489	Usable Reserves			340,665
1,375,200	Unusable Reserves			1,280,007
106,621	Group Reserves			101,687
1,720,310	Total Reserves			1,722,359

The unaudited accounts were issued on 24 June 2021 and the audited accounts were authorised for publication on 2 December 2021

Martin Booth BA FCPFA MBA Executive Director of Finance

Group Cash Flow Statement for the Year ended 31 March 2021

Restated 2019/20 £000		2020/21 £000
95,662	Group (Surplus) or Deficit on the Provision of Services	(43,749)
32,822	Adjustments to net (surplus) or deficit on the provision of services for non-cash movements	(440,924)
16,181	Adjustments for items included in the net (surplus) or deficit on the provision of services that are investing and financing activities	46,907
144,665	Net cash flows from operating activities	(437,766)
(185,833)	Investing activities	158,916
(28,088)	Financing activities	98,099
(69,256)	Net (increase) or decrease in Cash and cash equivalents	(180,751)
(114,512)	Cash and cash equivalents at the beginning of the reporting period	(182,622)
1,146	Impact of Group movements during the year on opening cash balances	0
(113,366)	Revised Cash and cash equivalents at the beginning of the reporting period	(182,622)
(182,622)	Cash and cash equivalents at the end of the reporting period	(363,373)

Note: The prior year Group (Surplus) or Deficit on the Provision of Services has been restated to exclude the Group's share of Surplus or Deficit of Associates and Tax (increase of £9.750m), with a corresponding restatement in Adjustments to net (surplus) or deficit on the provision of services for non-cash movements (decrease of £9.750m).

Notes to the Group Financial Statements

1. Group accounting policies

The group accounting policies are those specified for the single entity Financial Statements on pages 25 to 36. Where materially different, the accounting policies of group members have been aligned to those of the single entity. Where group members are not required to prepare their financial statements on an IFRS basis, consolidation adjustments have been made.

The accounting policies of all group members are materially the same as those of the single entity except in the following cases:

1.1. Goodwill

The council inherited its interest in Scottish Event Campus Limited, Strathclyde Partnership for Transport and Strathclyde Concessionary Travel Scheme as a result of local government reorganisation in April 1996. There was no goodwill on acquisition.

1.2. Going concern

The net reserves of three combining subsidiaries within the Group are a net liability. The net liabilities of City Building (Contracts) LLP and Culture and Sport Glasgow are a direct consequence of the requirement to fully account for IAS19 Employee Benefits. As with the council's pension liabilities, the 2020/21 Financial Statements show an increase in the overall group pension liability. These liabilities, falling due in future years, will be financed by annual pension contributions and returns on investments.

The net liability within City Parking (Glasgow) LLP reflects the application of proper accounting practice and the business model, which underpins the operation of the company. In the year to 31 March 2021, members of the City Parking Board approved the transfer of City Parking Operations to Glasgow City Council during 2021/22, together with the transfer of all assets and liabilities, as at the agreed transfer date.

The financial effect of the subsidiaries reporting a net liability in the Group Financial Statements is to reduce group balances and reserves by £127.110 million (£79.069 million in 2019/20).

All group members have prepared their accounts on a going concern basis. In common with these public bodies, the council's Group Financial Statements have been prepared on a going concern basis as it is expected that funding, aligned with robust budget processes, will continue to provide sufficient resources.

1.3. Pensions

Disclosure of information relating to the pensions of Glasgow City Council and its associates follows the reporting requirements of IAS19 Employee Benefits. Information relating to the pensions of subsidiaries follows the reporting requirements of FRS102 (The Financial Reporting Standard applicable in the UK and Republic of Ireland).

Glasgow City Council, City Building (Contracts) LLP, Culture and Sport Glasgow, City Parking (Glasgow) LLP, and Jobs & Business Glasgow are members of the Local Government Pension Scheme, a defined benefit scheme. The cost of providing pensions for employees was charged to the Group Comprehensive Income and Expenditure Statement in accordance with the Code.

Strathclyde Partnership for Transport is also an admitted body of the Local Government Pension Scheme and has used the same assumptions as the council in arriving at their net pension liability.

Scottish Event Campus Limited and Jobs & Business Glasgow operate defined contribution schemes on behalf of their employees. For these defined contribution schemes, the pension costs reported for the year are equal to the contributions payable to the scheme for the accounting period and are included within Cost of Services in the Group Comprehensive Income and Expenditure Statement. Assets or liabilities are recognised only to the extent that they are prepaid or outstanding at the year end.

1.4. Common Good Fund and Sundry Trusts

Expenditure and income associated with the Common Good Fund and Sundry Trusts are included within Cost of Services in the Group Comprehensive Income and Expenditure Statement. Trading between the Common Good Fund, Sundry Trusts and the group has been eliminated.

1.5. Depreciation

For the group and its associates, depreciation has been provided on a straight-line basis for the following long-term assets:

Category	Useful Life (years)
Buildings	5 - 60
Plant, Vehicles and Equipment	1 - 20
Infrastructure	10 - 40
Surplus Property	40
Surplus Equipment	10
Rolling Stock	1 - 25
Sundry Assets	1 - 25

2. Assumptions about the future and other sources of estimation uncertainty

The Group Financial Statements contain estimated figures that are based on assumptions made by the group about the future or outcomes that are otherwise uncertain. Estimates are made taking into account historical experience, current trends and other relevant factors. However, because balances cannot be determined with certainty, actual results could be materially different from the assumptions and estimates.

The item in the Group Balance Sheet at 31 March 2021, for which there is a significant risk of material adjustment in the forthcoming financial year is as follows:

Item	Uncertainties	Effect if results differ from assumptions
Pensions liability	Estimation of the net liability to pay pensions depends on	The effects on the net pension liability of changes in
	a number of complex judgements relating to the discount	individual assumptions can be measured. The actuary
	rate used, the rate at which pay is projected to increase,	has estimated that a 0.5% decrease in the real
	changes in retirement ages, mortality rates and expected	discount rate would result in an increase to the
	returns on pension fund assets. Strathclyde Pension	pension liability of £623.4 million. Similarly, a 0.5%
	Fund has engaged a firm of consulting actuaries to	increase in the rate of salary increase and pension
	provide expert advice about the assumptions to be	increase rates would increase the liability by
	applied.	£91.3 million and £517.0 million respectively. In terms
	The value of the Group net pensions liability at 31 March	of life expectancy, an increase of 1 year would equate
	2021 is £1,282m, this consists of pension assets	to an increased liability of between £202.7 million and
	£5,473m and pension liabilities of £6,755m. A 1%	£337.8 million.
	movement on assets and liabilities would be £55m and	
	£68m respectively, both significant sums. Note 10 on	
	page 105 provides further disclosure on Pension costs.	

3. Group Expenditure and Funding Analysis for the Year ended 31 March 2021

Restated 2019/20 Expenditure Chargeable to the General Fund £000 83,680 34,193	2019/20 Adjustments £000 14,729 (2,729)	Restated 2019/20 Net Expenditure in the CIES £000 98,409 31,464	Service Chief Executive's Office Development and Regeneration Services	2020/21 Expenditure Chargeable to the General Fund £000 97,308 60,037	2020/21 Adjustments £000 15,288 (6,041)	2020/21 Net Expenditure in the CIES £000 112,596 53,996
543,621	53,557	597,178	Education Services	584,021	56,683	640,704
125,405	(56,622)	68,783	Financial Services	132,901	(68,455)	64,446
132,726	44,925	177,651	Neighbourhoods and Sustainability	155,099	38,657	193,756
415,660	31,643	447,303	Social Work Services	426,353	47,462	473,815
8,618	5,039	13,657	Related Companies and Joint Boards	18,293	3,303	21,596
464,516	(462,710)	1,806	Equal Pay Obligations	7,462	(7,024)	438
105	0	105	Common Good Fund	132	0	132
143	0	143	Sundry Trusts	72	0	72
22,280	1,957	24,237	City Building (Contracts) LLP	10,276	(460)	9,816
882	(2,826)	(1,944)	City Parking LLP	6,948	(2,723)	4,225
34,353	(33,819)	534	City Property Glasgow (Investments) LLP	9,724	(8,178)	1,546
3,073	(3,073)	0	City Property Glasgow (Operations SL1) LLP	9,131	(9,131)	0
5,098	(5,098)	0	City Property Glasgow (Operations SL2) LLP	17,639	(17,639)	0
71,536	10,646	82,182	Culture and Sport Glasgow	75,869	11,537	87,406
8,882	(2,213)	6,669	Jobs & Business Glasgow	6,221	594	6,815
128	(1,305)	(1,177)	Scottish Event Campus Ltd	972	867	1,839
1,954,899	(407,899)	1,547,000	Cost of Services	1,618,458	54,740	1,673,198
(2,035,141)	574,052	(1,461,089)	Other (Income) and Expenditure	(1,747,372)	(3,307)	(1,750,679)
(80,242)	166,153	85,911	Group (Surplus) or Deficit	(128,914)	51,433	(77,481)
		181,748	Opening General Fund Balance			264,542
		80,242	Surplus/(Deficit) on General Fund in Year			128,914
		2,552	Transfers (to)/from Other Statutory Reserves			34,151
		264,542	Closing General Fund Balance			427,607

Note to the Group Expenditure and Funding Analysis – Adjustments

201920 Adjustments for Capital Purposes £000	2019/20 Net Change for the Pensions Adjustments £000	2019/20 Other Differences £000	2019/20 Total Adjustments £000	Service	2020/21 Adjustments for Capital Purposes £000	2020/21 Net Change for the Pensions Adjustments £000	2020/21 Other Differences £000	2020/21 Total Adjustments £000
	··	(0.00=)		011.45			(4. ==0)	4-000
13,305	3,511	(2,087)	14,729	Chief Executive's Office Development and	14,883	1,963	(1,558)	15,288
(3,856)	1,867	(740)	(2,729)	Regeneration Services	(11,372)	3,896	1,435	(6,041)
44,099	7,411	2,047	53,557	Education Services	51,845	8,984	(4,146)	56,683
524	6,542	(63,688)	(56,622)	Financial Services	587	4,537	(73,579)	(68,455)
31,535	14,221	(831)	44,925	Neighbourhoods and Sustainability	29,950	9,629	(922)	38,657
1,263	29,083	1,297	31,643	Social Work Services	22,024	24,691	747	47,462
0	0	5,039	5,039	Related Companies and Joint Boards	0	0	3,303	3,303
0	0	(462,710)	(462,710)	Equal Pay Obligations	0	0	(7,024)	(7,024)
4	4,168	(2,215)	1,957	City Building (Contracts) LLP	0	3,911	(4,371)	(460)
1,204	1,568	(5,598)	(2,826)	City Parking LLP	837	1,356	(4,916)	(2,723)
63	0	(33,882)	(33,819)	City Property Glasgow (Investments) LLP	0	0	(8,178)	(8,178)
0	0	(3,073)	(3,073)	City Property Glasgow (Operations SL1) LLP	0	0	(9,131)	(9,131)
0	0	(5,098)	(5,098)	City Property Glasgow (Operations SL2) LLP	0	0	(17,639)	(17,639)
1,317	21,142	(11,813)	10,646	Culture and Sport Glasgow	1,019	21,693	(11,175)	11,537
247	257	(2,717)	(2,213)	Jobs & Business Glasgow	93	216	285	594
4,850	790	(6,945)	(1,305)	Scottish Event Campus Ltd	4,864	817	(4,814)	867
94,555	90,560	(593,014)	(407,899)	Cost of Services	114,730	81,693	(141,683)	54,740
472,329	38,281	63,442	574,052	Other (Income) and Expenditure	(107,958)	27,058	77,593	(3,307)
566,884	128,841	(529,572)	166,153	(Surplus) or Deficit on the Provision of Services	6,772	108,751	(64,090)	51,433

4. Combining entities

4.1. Scottish Event Campus Limited

Scottish Exhibition Centre Limited was incorporated under the terms of the Companies Acts to promote international exhibitions, conferences and events on 4 March 1983 and formally changed its name to Scottish Event Campus Limited on 26 January 2017. The council is the principal shareholder in the company holding 19,900,000 ordinary £1 shares, representing 90.87% of the issued share capital. Under accounting standards, the council has a controlling interest in this company. It is, therefore, included in the Group Financial Statements as a subsidiary.

Net assets of the company were £15.936 million at 31 March 2021 compared to £17.036 million at 31 March 2020. The loss on ordinary activities before taxation for the year to 31 March 2021 was £1.062 million, compared to a profit of £2.375 million for the period to 31 March 2020. The limit of the council's commitment to meet accumulated losses is £0.200 million (exclusive of RPI increases), in addition to the value of any rates paid or payable in the year for the conference centre. No dividend payments were due to, or received by, the council in respect of its investment.

The latest set of audited accounts is for the year to 31 March 2021. Copies of the audited accounts may be obtained from the Chief Executive, Scottish Event Campus Limited, Glasgow G3 8YW.

4.2. City Building (Contracts) Limited Liability Partnership

City Building (Contracts) Limited Liability Partnership was incorporated on 2 October 2006 to provide construction and repairs services to local authorities, other public sector organisations and the private sector. The council is the principal member of the partnership, holding 99.99% of the ordinary capital. Under accounting standards, the council has a controlling interest in this company. It is, therefore, included in the Group Financial Statements as a subsidiary.

After accounting for IAS19 Employee Benefits, the net liabilities of the partnership were £29.604 million at 31 March 2021 compared to £19.112 million at 31 March 2020. The loss on ordinary activities before and after taxation for the year to 31 March 2021 was £2.311 million, compared to £2.688 million for the year to 31 March 2020.

The latest set of audited accounts is for the year to 31 March 2021. Copies of the audited accounts may be obtained from the Managing Director, City Building (Contracts) Limited Liability Partnership, 350 Darnick Street, Glasgow G21 4BA.

4.3. Culture and Sport Glasgow, trading as Glasgow Life

Culture and Sport Glasgow was incorporated on 22 December 2006 as a company limited by guarantee, with Glasgow City Marketing Bureau Limited incorporated within Culture and Sport Glasgow, as a wholly owned subsidiary, from 1 April 2016. The company is also a registered charity, with Glasgow City Council being the sole member. The limit of the council's liability, if the company was wound up, is £1. Under accounting standards, the council has a controlling interest in this company. It is, therefore, included in the Group Financial Statements as a subsidiary.

The company's principal objectives are to advance the arts, heritage, culture and science, education and health, participation in sport, citizenship and community development, through the provision of recreational facilities and other services that contribute to the advancement of well-being.

After accounting for IAS19 Employee Benefits, the net liabilities of the company were £75.336 million at 31 March 2021, compared to £34.469 million at 31 March 2020. The profit on ordinary activities before and after taxation for the year to 31 March 2021 was £1.909 million, compared to a loss on ordinary activities before and after taxation of £11.050 million for the year to 31 March 2020.

The latest set of audited accounts is for the year to 31 March 2021. Copies of the audited accounts may be obtained from the Chief Executive, Culture and Sport Glasgow, Commonwealth House, 38 Albion Street, Glasgow G1 1LH.

4.4. City Parking (Glasgow) Limited Liability Partnership

City Parking (Glasgow) Limited Liability Partnership was incorporated on 23 March 2007 to provide secure off-street parking facilities in the Glasgow area. The council is the principal member of the partnership, holding 99.999% of the ordinary capital. Under accounting standards, the council has a controlling interest in this company. It is, therefore, included in the Group Financial Statements as a subsidiary.

After accounting for IAS19 Employee Benefits, the net liabilities of the partnership were £22.102 million at 31 March 2021, compared to £22.707 million at 31 March 2020. The loss on ordinary activities before and after taxation for the year to 31 March 2021 was £0.831 million, compared to £1.094 million to 31 March 2020.

The latest set of audited accounts is for the year to 31 March 2021. Copies of the audited accounts may be obtained from the Managing Director, City Parking (Glasgow) Limited Liability Partnership, Third Floor, 5 Cadogan Square, Anderston Centre, Glasgow G2 7PH.

4.5. City Property Glasgow (Investments) LLP

City Property Glasgow (Investments) Limited Liability Partnership was incorporated on 13 August 2009 to acquire and manage Glasgow City Council's investment property portfolio. The council is the principal member of the partnership, holding 99.999% of the ordinary capital. Under accounting standards, the council has a controlling interest in this company. It is, therefore, included in the Group Financial Statements as a subsidiary.

The net assets of the partnership were £66.925 million at 31 March 2021 compared to £51.215 million at 31 March 2020. The profit on ordinary activities before and after taxation for the year to 31 March 2021 was £4.513 million, compared to £6.817 million for the period to 31 March 2020.

The latest set of audited accounts is for the year to 31 March 2021. Copies of the audited accounts may be obtained from the Managing Director, City Property Glasgow (Investments) Limited Liability Partnership, Ground Floor, Exchange House, 229 George Street, Glasgow G1 1QU.

4.6. City Property Glasgow (Operations SL1) LLP

City Property Glasgow (Operations SL1) LLP was incorporated on 28 March 2019 to facilitate funding agreements in relation to settling the council's equal pay liability.

The council is the principal member of the partnership, holding 99.999% of the ordinary capital. Under accounting standards, the council has a controlling interest in this company. It is, therefore, included in the Group Financial Statements as a subsidiary.

The net assets of the partnership were £43.861 million at 31 March 2021 compared to £39.310 million at 31 March 2020. The profit on ordinary activities before and after taxation for the year to 31 March 2021 was £4.552 million compared to £0.833 million for the year to 31 March 2020.

The latest set of audited accounts is for the year to 31 March 2021. Copies of the audited accounts may be obtained from the Managing Director, City Property Glasgow (Operations SL1) LLP, Ground Floor, Exchange House, 229 George Street, Glasgow G1 1QU.

4.7. City Property Glasgow (Operations SL2) LLP

City Property Glasgow (Operations SL2) LLP was incorporated on 28 March 2019 to facilitate funding agreements in relation to settling the council's equal pay liability.

The council is the principal member of the partnership, holding 99.999% of the ordinary capital. Under accounting standards, the council has a controlling interest in this company. It is, therefore, included in the Group Financial Statements as a subsidiary.

The net assets of the partnership were £50.446 million at 31 March 2021 compared to £39.174 million at 31 March 2020. The profit on ordinary activities before and after taxation for the year to 31 March 2021 was £11.272 million compared to £3.688 million at 31 March 2020.

The latest set of audited accounts is for the year to 31 March 2021. Copies of the audited accounts may be obtained from the Managing Director, City Property Glasgow (Operations SL2) LLP, Ground Floor, Exchange House, 229 George Street, Glasgow G1 1QU.

4.8. City Property Glasgow (Operations SL) Limited

City Property Glasgow (Operations SL) Limited was incorporated on 4 July 2019 to facilitate funding agreements in relation to settling the council's equal pay liability.

City Property Glasgow (Operations SL1) LLP is the sole owner of the company, holding 100% of the ordinary capital. Under accounting standards, the council has a controlling interest in this company through holding 99.999% of the ordinary capital of City Property Glasgow (Operations SL1) LLP. It is, therefore, included in the Group Financial Statements as a subsidiary.

The net assets of the partnership were £0.002 million at 31 March 2021 compared to nil at 31 March 2020. The profit on ordinary activities before and after taxation for the year to 31 March 2021 was £0.002 million compared to nil at 31 March 2020.

The latest set of audited accounts is for the year to 31 March 2021. Copies of the audited accounts may be obtained from the Managing Director, City Property Glasgow (Operations) Limited, Ground Floor, Exchange House, 229 George Street, Glasgow G1 1QU.

4.9. Jobs & Business Glasgow

Glasgow's Regeneration Agency was incorporated on 28 March 2011 as a company limited by guarantee and formally changed its name to Jobs & Business Glasgow on 11 March 2013.

The company is also a registered charity, with Glasgow City Council being the sole member. The limit of the council's liability, if the company was wound up, is £1. The council is the principal member of the partnership, holding 99.99% of the ordinary capital. Under accounting standards, the council has a controlling interest in this company. It is, therefore, included in the Group Financial Statements as a subsidiary.

The company's principal objectives are to reduce the gap between Glasgow and Scotland's employment rate by increasing the percentage of Glasgow jobs going to Glasgow residents, and to match business density rates in competitor cities by raising the rate of sustainable business.

After accounting for IAS19 Employee Benefits, the net assets of the company were £14.325 million at 31 March 2021 compared to £13.157 million at 31 March 2020. The total net income for the year to 31 March 2021 was £1.169 million, compared to total net expenditure of £1.690 million for the year to 31 March 2020.

The latest set of audited accounts is for the year to 31 March 2021. Copies of the audited accounts may be obtained from the Managing Director, Jobs & Business Glasgow, 94 Duke Street, Glasgow G4 0UW.

4.10. Strathclyde Partnership for Transport

Strathclyde Partnership for Transport was formed on 1 April 2006, as successor to Strathclyde Passenger Transport Authority and Strathclyde Passenger Transport Executive. It is one of the seven Regional Transport Partnerships in Scotland and is responsible for formulating the public transport policy for the 12 local authorities in the West of Scotland.

The latest set of audited accounts is for the year to 31 March 2021. Copies of the audited accounts may be obtained from the Treasurer to Strathclyde Partnership for Transport, 131 St. Vincent Street, Glasgow G2 5JF.

Under accounting standards, the council has a significant interest in this statutory body. The Board is included within the Group Financial Statements as an associate. In 2020/21, Glasgow City Council contributed £9.963 million or 28.1% of the Board's estimated running costs (2019/20 £9.903 million) and its share of the year-end net assets of £124.215 million (2019/20 net assets of £119.250 million) is included in the Group Balance Sheet.

The following table represents the group's share of key financial information extracted from the Strathclyde Partnership for Transport accounts for 2020/21:

2019/20 £000	Strathclyde Partnership for Transport	2020/21 £000
(38,707)	Gross (income)	(20,772)
(15,933)	(Surplus) or Deficit on the Provision of Services	(1,634)
(14,276)	Other Comprehensive (Income) and Expenditure	(3,331)
77,289	Long-term assets	79,742
48,374	Current assets	50,772
(5,496)	Current liabilities	(6,299)
(917)	Pension liability	0

An analysis of the amounts owed and owing between Glasgow City Council and Strathclyde Partnership for Transport is provided below and includes normal trade debtors and creditors:

2019/20 £000	Strathclyde Partnership for Transport	2020/21 £000
1,358	Amounts owed to GCC Short-term debtors	3,531
(66)	Amounts owing by GCC Short-term creditors	(3)

4.11. Strathclyde Concessionary Travel Scheme

Strathclyde Concessionary Travel Scheme comprises the 12 councils within the West of Scotland and oversees the operation of the concessionary fares scheme for public transport within the area. The costs of the Scheme are met by the 12 councils and by the Scottish Government via grant funding. Strathclyde Partnership for Transport administers the Scheme on behalf of the Board.

The latest set of audited accounts is for the year to 31 March 2021. Copies of the audited accounts may be obtained from the Treasurer to Strathclyde Partnership for Transport, 131 St. Vincent Street, Glasgow G2 5JF.

Under accounting standards, the council has a significant interest in this statutory body. The Board is included within the Group Financial Statements as an associate. In 2020/21, Glasgow City Council contributed £0.839 million or 20.76% of the Board's estimated running costs (2019/20 £0.840 million) and its share of the year-end net assets of £0.719 million (2019/20 £0.152 million) is included in the Group Balance Sheet.

The following table represents the group's share of key financial information extracted from Strathclyde Concessionary Travel Scheme accounts for 2020/21:

2019/20 £000	Strathclyde Concessionary Travel Scheme	2020/21 £000
(844)	Gross (income)	(840)
162	(Surplus) or Deficit on the Provision of Services	(567)
383	Current assets	760
(231)	Current liabilities	(41)

4.12. Glasgow City Integration Joint Board

Glasgow City Integration Joint Board is a partnership consisting of Glasgow City Council and NHS Greater Glasgow and Clyde, set up to improve the wellbeing of people who use health and social care services across the Glasgow area, commencing 6 February 2016.

The latest set of audited accounts is for the year to 31 March 2021. Copies of the audited accounts may be obtained from the Chief Officer, Glasgow City Integration Joint Board, 32 Albion Street, Glasgow G1 1LH.

Under accounting standards, the council has a significant interest in this statutory body. The statutory body is included within the Group Financial Statements as a material joint board. In 2020/21, the council contributed £428.368 million (2019/20 £417.729 million) or 31% of the board's running costs and its share of the year end net assets was £58.436 million (2019/20 £22.675 million).

The following table represents the group's share of key financial information extracted from the accounts of Glasgow City Integration Joint Board for 2020/21:

2019/20 £000	Glasgow City Integration Joint Board	2020/21 £000
(744,974)	Turnover	(850,276)
765	(Surplus) or Deficit on the Provision of Services	(35,762)
22,675	Current assets	58,436

An analysis of the amounts owed and owing between Glasgow City Council and Glasgow City Integration Joint Board relating to normal trade debtors and creditors is provided below:

2019/20 £000	Glasgow City Integration Joint Board	2020/21 £000
(45,350)	Amounts Owing by GCC Short-term creditors	(116,872)

4.13. City Building (Glasgow) Limited Liability Partnership

City Building (Glasgow) Limited Liability Partnership is a 50/50 joint venture partnership between Glasgow City Council and the Wheatley Housing Group, set up to provide an integrated, responsive, effective and efficient building repair and construction service to Glasgow City Council, Glasgow Housing Association Limited and other service users, commencing 1 April 2017.

The latest set of audited accounts is for the year to 31 March 2021. Copies of the audited accounts may be obtained from the Managing Director, City Building (Glasgow) Limited Liability Partnership, 350 Darnick Street, Glasgow G21 4BA.

Under accounting standards, the council has a significant interest in this company. The company is included within the Group Financial Statements as a material joint venture. In 2020/21, the council contributed £7.532 million (2019/20 £7.532 million) or 50% of the company's running costs and its share of the year end net liabilities was £58.206 million (2019/20 £33.631 million).

The following table represents the group's share of key financial information extracted from the accounts of City Building (Glasgow) Limited Liability Partnership for 2020/21:

2019/20 £000	City Building (Glasgow) Limited Liability Partnership	2020/21 £000
(71,324)	Gross (income)	(57,621)
4,440	(Surplus) or Deficit on the Provision of Services	4,193
(23,028)	Other Comprehensive (Income) and Expenditure	20,381
368	Long-term assets	255
16,493	Current assets	17,398
(16,376)	Current liabilities	(16,946)
(368)	Long-term liabilities excluding pension liability	(591)
(33,748)	Pension liability	(58,322)

An analysis of the amounts owed and owing between Glasgow City Council and City Building (Glasgow) Limited Liability Partnership relating to normal trade debtors and creditors is provided below:

2019/20 £000	City Building (Glasgow) Limited Liability Partnership	2020/21 £000
8,598	Amounts owed to GCC Short-term debtors	6,299
(4,036)	Amounts owing by GCC Short-term creditors	(8,559)

5. Nature of combination

The council inherited its interest in Scottish Event Campus Limited, Strathclyde Partnership for Transport and Strathclyde Concessionary Travel Scheme as a result of local government reorganisation in April 1996. To advance council objectives, the council has established further limited companies and Limited Liability Partnerships, which were incorporated between November 2004 and March 2020.

The combination of these entities has been accounted for on an acquisition basis. There was no goodwill on acquisition.

6. Reporting authority adjustments to align to IFRS

The Code requires that the Common Good Fund and Sundry Trusts are included within the Group Comprehensive Income and Expenditure Statement, if material. Following the elimination of inter-company trading, net expenditure on the Common Good Fund of £0.132 million (£0.105 million in 2019/20) and net expenditure on Sundry Trusts of £0.072 million (£0.143 million in 2019/20) have been included as separate lines within Cost of Services in the Comprehensive Income and Expenditure Statement.

7. Financial impact of consolidation

The effect of the inclusion of the subsidiaries and associates in 2020/21 was to increase council reserves and net assets by £101.687 million (2019/20 net assets increased by £106.621 million) representing the council's net asset in the consolidating entities.

8. Non-material interest in subsidiaries, associates and joint committees

The following companies and joint committees have not been consolidated into the Group Financial Statements as they are considered immaterial to the understanding of the accounts:

- GCC LLP Investments Limited is a subsidiary company incorporated under the terms of the Companies Act on 4 July 2006. The company is an investment holding company, being the council's partner in the limited liability partnerships formed in recent years. The company is limited by guarantee with Glasgow City Council holding 1,000 ordinary shares, representing 100% of the issued share capital. Current assets of £0.001 million were matched by share capital of £0.001 million as at 31 March 2021.
- City Property (Glasgow) Limited Liability Partnership is a subsidiary company that was incorporated on 17 February 2009. It was formed to manage and dispose of Glasgow City Council's surplus properties. After accounting for IAS19 Employee Benefits, the net liabilities of the partnership were £4.045 million at 31 March 2021, compared to £2.178 million at 31 March 2020. The loss available for discretionary division among members for the year to 31 March 2021 was £0.600 million, compared to £0.594 million for the year to 31 March 2020.

During the year material transactions between City Property (Glasgow) LLP and the council's group were as follows:

2019/20 Net Expenditure/ (Income) £000	Debtor / (Creditor) at 31 March 2020 £000	City Property (Glasgow) Limited Liability Partnership	2020/21 Expenditure £000	Income £000	Debtor / (Creditor) at 31 March 2021 £000
(1,991)	(165)	Glasgow City Council	2,248	(426)	65

- Scotland Excel is a Joint Committee established on 1 April 2008 to replace the Authorities Buying
 Consortium and other similar bodies across Scotland. It is the largest non-profit purchasing agency in
 Scotland and serves the buying needs of 32 local authorities and similar public sector bodies in Scotland.
 During the year, the council made a contribution of £0.358 million (2019/20 £0.348 million) representing
 9.8% of the organisation's estimated running costs for the year to 31 March 2021.
- Glasgow and Clyde Valley Strategic Development Planning Authority Joint Committee, formerly known as the Glasgow and Clyde Valley Structure Plan Joint Committee, was constituted under a formal agreement of the eight councils in the Glasgow and Clyde Valley area. Under the Town and Country Planning (Scotland) Act 1997, each member council not only has responsibilities for local planning matters in their area but also the strategic issues that cover the wider area of the Glasgow and Clyde Valley. Accordingly the Joint Committee prepares, monitors and reviews the Structure Plan on behalf of member councils and liaises with Central Government, Scottish Enterprise and other bodies. During the year, the council made a contribution of £0.072 million (2019/20 £0.052 million) representing 12.5% of the Joint Committee's estimated running costs for the year to 31 March 2021.
- West of Scotland European Forum (WoSEF) was set up in 2007 as a Joint Committee including the 12 local authorities and a number of influential organisations in the region. Following on from the work previously undertaken by the West of Scotland European Consortium, WoSEF's purpose is to develop positive links between the communities of the region and the institutions of the European Union. During the year, the council made a contribution of £0.011 million (2019/20 £0.011 million) representing 26% of the Joint Committee's running costs for the year to 31 March 2021.

- Continuing Education Gateway is a consortium of 10 local authorities in the West of Scotland. It was
 formed in April 2000 to further the provision of careers and educational guidance services. During the
 year, the council made a contribution of £0.137 million (2019/20 £0.123 million) representing 31% of the
 consortium's estimated running costs for the year to 31 March 2021.
- West of Scotland Archaeology Service was set up in 1997 as a Joint Committee of 12 local authorities in the region. It is currently funded by 10 local authorities and by Historic Scotland for specific projects. Its primary purpose is to provide planning related archaeological advice to its members, permitting them to discharge their duties in respect of Scottish Government planning guidance for the treatment of archaeological remains in the planning process. During the year, the council made a contribution of £0.009 million (2019/20 £0.009 million) representing 6.3% of the Joint Committee's estimated running costs for the year to 31 March 2021.
- SEEMIS Group LLP was incorporated on 11 May 2009 and commenced trading on 1 July 2010. It is
 funded by the 32 participating authorities and the principal activity of the LLP is the provision of
 information technology solutions to Education Services. During the year, the council made a contribution
 of £0.192 million (2019/20 £0.269 million) representing 9.2% of the organisation's estimated running costs
 for the year to 31 March 2021.
- Glasgow City Region City Deal Cabinet is a Joint Committee established on 20 January 2015. The purpose of the Committee is to determine the Strategic Development priorities for the Clyde Valley Region and to monitor and ensure the delivery of the City Deal programme as agreed between member authorities and the UK and Scottish Governments. The City Deal programme aims to deliver a £1.1 billion investment programme, including delivery of labour market and innovation programmes. During the year the council made a contribution of £0.340 million (2019/20 £0.463 million) representing 34% of the organisation's running costs for the year to March 2021.
- Scotcash CIC is an associate company limited by guarantee with charitable status. The company was
 created to provide a cost effective alternative for lending to individuals where a bank or building society
 cannot help. During the year, the council made a contribution of £0.046 million (2019/20 £0.057 million)
 representing 3.5% of the organisation's estimated running costs for the year to 31 March 2021.
- The Clyde Valley Learning and Development Project Joint Committee was established in October 2007. The purpose of the committee is to establish and deliver a number of shared approaches to training, learning and development between the 8 Clyde Valley Councils. During the year, the council made a contribution of £0.010 million (2019/20 £0.011 million) representing 10.5% of the Joint Committee's running costs for the year to 31 March 2021.
- Transforming Communities Glasgow was established as a charitable company in April 2012 and commenced trading in June 2015. The main purpose of the charity is to facilitate a single strategic focus for the regeneration of transformational regeneration areas. During the year, the council made a contribution of £0.001 million (2019/20 £0.001 million) representing 33.3% of the Joint Committee's running costs for the year to 31 March 2021.

9. Group subjective analysis

Restated 2019/20 £000	%	Subjective analysis	2020/21 £000	%
		Where the money came from		
(1,547,821)	51.4	Government grants and local taxation	(1,766,954)	55.2
(624,049)	20.7	Other grants, reimbursements and contributions	(734,107)	23.0
(612,418)	20.3	Customer and client receipts	(318,475)	10.0
(32,180)	0.8	Interest and investment income	(52,542)	1.6
(308,424)	10.2	Income from other departments	(296,670)	9.3
(68,141)	2.5	Other miscellaneous income	(155,038)	4.9
308,424	(10.2)	Inter-departmental recharges	296,670	(9.3)
(3,514)	0.1	Gain on disposal of property, plant and equipment	(5,088)	0.2
(10,566)	0.4	Share of surplus from associates and joint boards	(37,963)	1.2
(113,154)	3.8	Capital grants and contributions	(125,927)	3.9
(3,011,843)	100.0	Total income	(3,196,094)	100.0
		How the money was spent		
1,138,583	36.7	Employee costs	1,176,960	37.8
238,334	7.7	Premises costs	256,710	8.2
218,700	7.1	Supplies and services	196,007	6.3
64,129	2.1	Transport and plant	51,309	1.6
948,136	30.6	Third party payments	945,739	30.4
505,953	16.3	Transfer payments	499,769	16.0
140,519	4.5	Depreciation, amortisation and impairment losses	169,010	5.4
120,554	3.9	Financing costs	94,544	3.0
(7,646)	(0.2)	Allocations	(6,716)	(0.2)
38,916	1.3	Net interest on the net defined benefit liability	27,758	0.9
(308,424)	(10.0)	Inter-departmental recharges	(296,670)	(9.5)
0	0.0	Share of deficit from associates	4,193	0.1
3,097,754	100.0	Total expenditure	3,118,613	100.0
85,911		Group (surplus) or deficit for the year	(77,481)	

10. Pension Costs

10.1. Local Government Pension Scheme

Glasgow City Council, City Building (Contracts) LLP, Culture and Sport Glasgow, City Parking (Glasgow) LLP, and Jobs & Business Glasgow are members of the Local Government Pension Scheme - a defined benefit scheme that offers retirement benefits to employees under the terms and conditions of employment. Although these benefits will not actually be payable until employees retire, the group has a commitment to recognise the cost of retirement benefits within Cost of Services when the employees earn them, rather than when the benefits are eventually paid as pensions.

The following transactions have been made in the Group Comprehensive Income and Expenditure Statement in 2020/21:

0040/00		2222/24
2019/20 £000	Local Government Pension Scheme	2020/21 £000
	Comprehensive Income and Expenditure Statement	
	Cost of Services:	
219,941	Current service cost	184,003
(11,994)	Past service cost	(233)
	Financing and Investment Income and Expenditure:	
38,916	Net interest cost	27,758
246,863	Total post-employment benefits charged / (credited) to the Surplus or Deficit on the Provision of Services	211,528
	Other Comprehensive Income and Expenditure Remeasurement of the net defined benefit liability:	
308,505	Return on assets	(952,485)
(617,478)	Actuarial (gains) / losses arising on changes in financial	1,375,066
(202,784)	assumptions Actuarial (gains) / losses arising from changes in demographic	(192,604)
(39,676)	assumptions Other Experience	(162,049)
(304,570)	Total post-employment benefits charged / (credited) to the Comprehensive Income and Expenditure Statement	279,456
246,863	Net charge / (credit) to the Surplus or Deficit on the Provision of Services brought forward	211,528
	Movement in Reserves Statement	
(114,202)	Reversal of net (charge) / credit made to the Surplus or Deficit on the Provision of Services in accordance with IAS19	(94,540)
	Actual amount charged against the General Fund balance for pensions in the year:	
132,661	Employers contribution paid	116,988

10.2. Pension Assets and Liabilities

Assets are valued at fair value. Liabilities are valued on an actuarial basis using the projected unit method which assesses the future liabilities of the fund discounted to their present value. The council's liabilities have been assessed by Hymans Robertson Limited Liability Partnership, an independent firm of actuaries. Calculations have been based on the triennial valuation of the scheme as at 31 March 2020.

The following table sets out the principal assumptions used by the actuary to arrive at a net liability to the group of £1,282.243 million:

2019/20	Actuarial Assumptions	2020/21
	Long-term expected rate of return on assets in the scheme:	
2.3%	Equity Investments	2.0%
2.3%	Bonds	2.0%
2.3%	Property	2.0%
2.3%	Cash and net debtors/ creditors	2.0%
	Mortality assumptions:	
	Longevity at 65 for current pensioners:	
20.7	Men	19.8
22.9	Women	22.6
	Longevity at 65 for future pensioners:	
22.2	Men	21.2
24.6	Women	24.7
	General assumptions:	
1.9%	Rate of price increases	2.8%
3.0%	Rate of increase in salaries	3.5%
1.9%	Rate of increase in pensions	2.8%
2.3%	Rate for discounting scheme liabilities	2.0%
50.0%	Take-up of option to convert annual pension into retirement lump sum (pre April 2009 service)	50.0%
75.0%	Take-up of option to convert annual pension into retirement lump sum (post-April 2009 service)	75%
	Employer share of net assets	
66%	Equities Investments	76%
15%	Bonds	14%
9%	Property	8%
10%	Cash and Net Debtors/Creditors	2%
100%	Total	100%

The amount included in the Balance Sheet arising from the group's obligation in respect of its defined benefit plans is as follows

2019/20 £000	Pension Assets and Liabilities recognised in the Balance Sheet	2020/21 £000
5,558,827	Present value of the defined benefit obligation	6,755,573
(4,439,052)	Fair value of plan assets	(5,473,330)
1,119,775	Net liability arising from defined benefit obligation	1,282,243

The following tables set out the reconciliation of scheme assets and liabilities:

2019/20 £000	Reconciliation of present value of scheme liabilities	2020/21 £000
6,170,794	Opening balance at 1 April	5,558,827
219,941	Current service costs	184,003
149,944	Interest costs	129,607
36,700	Contributions by scheme participants	31,542
	Remeasurement (gains) and losses:	
(617,478)	Actuarial (gains) / losses arising from changes in financial assumptions	1,375,066
(202,784)	Actuarial (gains) / losses arising from changes in demographic assumptions	(192,604)
(39,676)	Other	(162,049)
(11,994)	Past service cost (including curtailments)	(233)
(146,620)	Benefits paid	(168,586)
5,558,827	Closing balance at 31 March	6,755,573

2019/20 £000	Reconciliation of present value of scheme assets	2020/21 £000
4,613,788	Opening balance at 1 April	4,439,052
111,028	Interest income	101,849
	Remeasurement gain / (loss):	
(308,505)	Return on assets, excluding the amount included in the net interest cost	952,485
132,661	Contributions by employer	116,988
36,700	Contributions by scheme participants	31,542
(146,620)	Benefits paid	(168,586)
4,439,052	Closing balance at 31 March	5,473,330

10.3. Analysis of Pension Fund's Assets

	2019/20				2020/21	
Quoted Prices in Active Markets £000	Prices not quoted in Active Markets £000	Total £000	Local Government Pension Scheme assets	Quoted Prices in Active Markets £000	Prices not quoted in Active Markets £000	Total £000
228,095	220,221	448,316	Cash and cash equivalents	88,159	3,376	91,535
			Equity Instruments:			
283,972	1,085	285,057	Consumer	315,213	16	315,229
230,284	1,074	231,358	Manufacturing	309,829	2,264	312,093
59,256	0	59,256	Energy and utilities	55,761	1,097	56,858
191,177	0	191,177	Financial institutions	193,896	5	193,901
112,851	1,121	113,972	Health and care	150,497	2,229	152,726
146,425	3	146,428	Information technology	253,108	0	253,108
1,023,965	3,283	1,027,248	Sub-total equity instruments	1,278,304	5,611	1,283,915
			Debt Securities			
139,686	0	139,686	Corporate Bonds	0	0	0
			Private Equity:			
0	530,933	530,933	All	0	978,965	978,965
			Property:			
0	402,378	402,378	UK	0	443,655	443,655
			Other investment funds:			
1,260,933	109,523	1,370,456	Equities	51,292	1,863,912	1,915,204
194,469	317,721	512,190	Bonds	0	739,982	739,982
2,235	0	2,235	Commodities	0	2,236	2,236
0	0	0	Infrastructure	0	5,583	5,583
0	5,600	5,600	Other	0	11,163	11,163
1,457,637	432,844	1,890,481	Sub-total other investment funds	51,292	2,622,876	2,674,168
			Derivatives:			
10	0	10	Other	1,092	0	1,092
2,849,393	1,589,659	4,439,052	Total Assets	1,418,847	4,054,483	5,473,330

10.4. Impact on Group Cash Flows

The liabilities show the underlying commitments that the group has in the long run to pay retirement benefits. The total net liability of £1,282.243 million has a substantial impact on the net assets of the group as recorded in the Group Balance Sheet. Statutory arrangements for funding the deficit mean that the financial position of the group remains healthy. The deficit on the local government scheme will be made good by increased contributions over the remaining working life of employees, as assessed by the scheme.

The total contribution expected to be made to the Local Government Pension Scheme by the group in the year to 31 March 2022 is £99.098 million.

10.5. Defined Contribution Schemes

Scottish Event Campus Limited and Jobs & Business Glasgow operate defined contribution schemes for employees where assets of the scheme are held separately from those of the group. Contributions are charged to the Group Comprehensive Income and Expenditure Statement as they become payable in accordance with the rules of the scheme. The amounts paid into these pension schemes in the year are as follows:

2019/20 £000	Defined Contribution Schemes	2020/21 £000
790	Scottish Event Campus Limited	817
186	Jobs & Business Glasgow	157
976	Total	974

11. Minority interest

The minority interest credited to the Group Comprehensive Income and Expenditure Statement is in recognition of the share of the loss for the year that is attributable to the minority shareholdings of Scottish Event Campus Limited.

On the Group Balance Sheet within group reserves, with accounting policies aligned, the share of the assets of Scottish Event Campus Limited attributable to minority shareholdings was £6.091 million for 2020/21 (2019/20 £6.031 million).

12. Taxation

For the Scottish Event Campus Limited, the difference between tax at the standard rate on the company's profits for the year and the actual level of corporation tax is mainly as a result of timing differences on capital expenditure and tax relief for earlier year losses.

The analysis of the tax receipt in the period is shown below:

2019/20 £000	UK Corporation Tax	2020/21 £000
815	Deferred tax	38
815	Total	38

13. Long-term assets

13.1. Movement in Property, plant and equipment

The table below illustrates the movement in property, plant and equipment, analysed by asset category, arising from additions, disposals, revaluations, depreciation and transfers during the year. As a result of these movements, the net book value held at 31 March 2021 was £3,434.460 million.

Movement in PPE 2020/21	Other Land and Buildings £000	Vehicles, Plant, Furniture and Equipment £000	Infrastructure Assets £000	Community Assets £000	Assets Under Construction £000	Corporate Surplus Assets £000	Total Property, Plant and Equipment £000
Net book value at 1 April 2020	2,444,199	97,797	733,875	23,359	103,111	33,524	3,435,865
Additions	13,766	20,975	42,001	13	62,104	2	138,861
Revaluations	(24,823)	0	0	0	0	2,246	(22,577)
Impairment	582	0	0	0	0	0	582
Depreciation	(82,370)	(25,245)	(26,978)	0	0	(43)	(134,636)
Disposals	(305)	0	0	0	0	(913)	(1,218)
Other movements	17,705	29,109	7,153	0	(44,865)	8,481	17,583
Net book value at 31 March 2021	2,368,754	122,636	756,051	23,372	120,350	43,297	3,434,460
Gross book value	2,683,544	258,335	1,063,926	23,372	120,350	43,504	4,193,031
Accumulated depreciation	(314,790)	(135,699)	(307,875)	0	0	(207)	(758,571)
Net book value at 31 March 2021	2,368,754	122,636	756,051	23,372	120,350	43,297	3,434,460

Movement in PPE 2019/20	Other Land and Buildings £000	Vehicles, Plant, Furniture and Equipment £000	Infrastructure Assets £000	Community Assets £000	Assets Under Construction £000	Corporate Surplus Assets £000	Total Property, Plant and Equipment £000
Net book value at 1 April 2019	2,389,277	95,854	693,434	23,118	124,243	37,517	3,363,443
Additions	40,951	20,113	58,208	230	64,677	8	184,187
Revaluations	40,371	(1,317)	0	0	0	(3,414)	35,640
Impairment	(4,204)	0	0	0	0	(9)	(4,213)
Depreciation	(73,548)	(28,420)	(25,334)	0	0	(48)	(127,350)
Disposals	(117)	(547)	0	0	0	(1,260)	(1,924)
Other movements	51,469	12,114	7,567	11	(85,809)	730	(13,918)
Net book value at 31 March 2020	2,444,199	97,797	733,875	23,359	103,111	33,524	3,435,865
Gross book value	2,689,023	302,246	1,023,149	25,077	103,111	33,701	4,176,307
Accumulated depreciation	(244,824)	(204,449)	(289,274)	(1,718)	0	(177)	(740,442)
Net book value at 31 March 2020	2,444,199	97,797	733,875	23,359	103,111	33,524	3,435,865

13.2. Summary of capital expenditure and sources of finance

2019/20 £000	Capital expenditure and sources of finance	2020/21 £000
	Capital investment	
184,187	Property, plant and equipment	138,861
35	Heritage assets	23
186	Intangible assets	2,668
103	Assets held for sale	133
5,228	Investment property	677
189,739	Total gross expenditure	142,362
	Sources of finance	
65,890	Borrowing	13,335
11,447	Asset Sales	9,785
0	Assets acquired under finance leases	12
101,572	Government grants and other capital contributions	115,536
10,830	Revenue contributions	3,694
189,739	Total sources of finance	142,362

14. Investment property

The following items of income and expense have been accounted for in the Comprehensive Income and Expenditure Statement in relation to investment properties owned by the group for capital appreciation or rental income:

2019/20 £000	Investment property	2020/21 £000
(19,235)	Rental income from investment property	(27,493)
9,639	Investment Property Expenditure and Changes in Fair Value	4,580
(9,596)	Net gain	(22,913)

There are no restrictions on the group's ability to realise the value inherent in its investment property or on the group's right to the remittance of income and the proceeds of disposal. The group has no contractual obligations to purchase, construct or develop investment property or repairs, maintenance or enhancement.

The following table summarises the movement in the fair value of investment properties of the group over the year:

2019/20 £000	Movement in fair value	2020/21 £000
206,148	Balance at start of year:	216,818
590	Impact of group movements	0
206,738	Revised balance at start of year:	216,818
5,228	Additions	677
(2,393)	Disposals	(435)
6,489	Net gain / (loss) from fair value adjustments	9,358
756	Transfer (to) / from property, plant and equipment	0
216,818	Balance at end of year	226,418

15. Fair value measurement of assets and liabilities

Each financial year, a valuation report is prepared for non-financial assets, which incorporates the methodology employed by the valuer in arriving at their opinion of value. The methodology includes comparable data, which is recognised in accordance with the fair value measurement hierarchy. The valuers seek to minimise the volume of unobservable inputs and maximise the volume of observable inputs informing their opinion of value. For the group assets, the valuation inputs comprise either level 1, level 2 or level 3 inputs, with adjustments not limited to location, rental growth, lease terms, covenants, costs, discount rates and vacancy levels. For 2020/21, both the income and market valuation techniques were widely adopted in forming opinions of fair value. In addition, short and long-term investments measured at fair value are considered level 1, being quoted prices (unadjusted) in active markets for identical assets that can be accessed at the measurement date. The resulting valuation of £315.659 million (2019/20 £253.965 million) comprises £37,169 million with level 1 inputs (2019/20 £32.745 million), £269.600 million with level 2 inputs (2019/20 £212.905 million) and £8.890 million with level 3 inputs (2019/20 £8.315 million).

Fair Value Measurement of assets	Level 1 £000	Level 2 £000	Level 3 £000	Total £000
Surplus Properties (valued in 2020/21)	0	43,297	0	43,297
Assets held for sale (valued in 2020/21)	0	8,775	0	8,775
Commercial Units	0	217,528	8,890	226,418
Unquoted equity investment at cost	25	0	0	25
Other investments	37,144	0	0	37,144
Total	37,169	269,600	8,890	315,659

In terms of the fair value measurement hierarchy the financial instruments measured at fair value are considered level 2 being inputs other than quoted prices included within level 1 that are observable for the asset or liability, either directly or indirectly.

Valuation of financial liabilities	Carrying Amount £000	Fair Value £000
Borrowing	2,119,792	2,611,491

16. Investments / liabilities in associates and joint ventures

The effect of accounting for City Building (Glasgow) LLP as a joint venture resulted in the inclusion of a liability within the Group Balance Sheet. By comparison, the group share of the investments in Strathclyde Partnership for Transport, Strathclyde Concessionary Travel Scheme and Glasgow City Integration Joint Board is an asset and is included on the Balance Sheet as a long term investment. Details of the group's share of investments and liabilities in associates and joint ventures are shown below:

2019/20 £000	Investments in Associates and Joint Ventures	2020/21 £000
119,250	Strathclyde Partnership for Transport	124,215
152	Strathclyde Concessionary Travel Scheme	719
22,675	Glasgow City Integration Joint Board	58,436
142,077	Sub-total	183,370
	Liabilities in Associates and Joint Ventures	
(33,631)	City Building (Glasgow) LLP	(58,206)
(33,631)	Sub-total	(58,206)
108,446	Total	125,164

The aggregation of the group's share of the gross income, assets and liabilities of the associates are provided in the following table:

2019/20 £000	Associates and Joint Ventures	2020/21 £000
855,849	Gross income	919,509
77,657	Long-term assets	79,997
87,925	Current assets	127,366
(22,103)	Current liabilities	(23,286)
(35,033)	Long-term liabilities	(58,913)
108,446	Net asset	125,164

17. Cash and cash equivalents

The group holds cash in hand as well as deposits with financial institutions. Cash equivalents are short-term, highly liquid investments, principally held to meet liabilities in the short-term, rather than to make an investment gain. They are readily convertible into known amounts of cash and are subject to insignificant risk of changes in value. The balance of cash and cash equivalents comprises the following elements:

2019/20 £000	Cash and cash equivalents	2020/21 £000
60,855 121,584	Short-term deposits Bank current accounts	230,292 132,898
183	Cash imprests	183
182,622	Total Cash and cash equivalents	363,373

18. Deferred grants

Following the elimination of inter-company transactions, the balance remaining on deferred grants of £20.178 million (2019/20 £20.712 million) represents external funding in support of capital projects.

19. Charitable reserves

Included within Group Reserves are charitable reserves representing the funds of Culture and Sport Glasgow, Jobs & Business Glasgow and the charitable element of Sundry Trusts.

The following table identifies charitable funds prior to consolidation adjustments:

Charitable Funds	Balance at 31 March 2020 £000	Net movement 2020/21 £000	Balance at 31 March 2021 £000
Culture and Sport Glasgow	18,975	14,736	33,711
Jobs & Business Glasgow	13,157	1,358	14,515
Sundry Trusts - charitable element	7,446	1,407	8,853
Total	39,578	17,501	57,079

Annual Governance Statement

1. Scope of responsibility

- 1.1 Glasgow City Council is responsible for ensuring that its business is conducted in accordance with the law and proper standards and that public money is safeguarded and properly accounted for. Under the Local Government in Scotland Act 2003, the Council also has a statutory duty to make arrangements to secure best value, which is to ensure continuous improvement in the way its functions are exercised, and to ensure public funds and assets are used economically, efficiently and effectively.
- 1.2 In discharging these responsibilities, elected members and senior officers must ensure proper arrangements for the governance of the Council's affairs and facilitate the effective exercise of its functions, which includes the management of risk and stewardship of the resources at its disposal.
- 1.3 Collectively known as the Council Family, the Council has established various subsidiaries and associates to deliver services more effectively. While these organisations are required to implement their own organisational governance and management structures and arrangements, they also form part of the overall governance and control environment of the Council Family. The Corporate Management Team operates to consider matters of common interest across the Council Family.

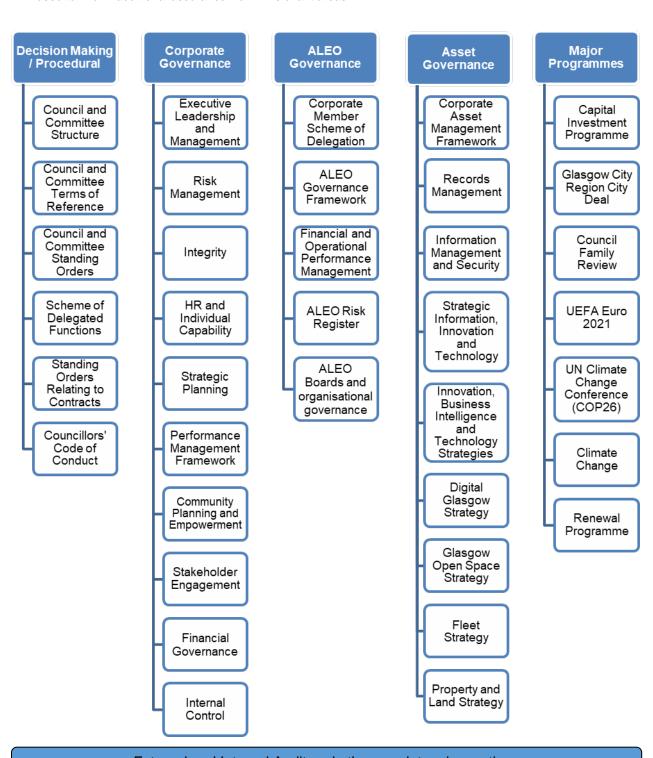
2. The purpose of the governance framework

2.1 The Council's governance framework comprises the systems and processes, and culture and values, by which the Council is directed and controlled. Through the framework, the Council is accountable to, engages with, and leads its communities. The framework enables the Council to monitor the achievement of the strategic objectives set out in the Council's Strategic Plan 2017-2022 and to consider whether those objectives have led to the delivery of appropriate, cost-effective services and outcomes.

3. The governance framework

- 3.1 The main features of the Council's governance framework are enshrined in the Council's Local Code of Corporate Governance (the Code), which is consistent with the principles, and reflects the requirements of, the Chartered Institute of Public Finance and Accountancy (CIPFA) and the Society of Local Authority Chief Executives (SOLACE) Framework: Delivering Good Governance in Local Government. The Code is regularly reviewed and evidences the Council's commitment to achieving good governance and demonstrates how it complies with recommended governance standards.
- 3.2 A key part of the Code, the Council has embedded a system of risk management and internal control. While providing reasonable assurance, these systems cannot, however, provide absolute assurance or certainty in entirely eliminating the risk of the Council failing to achieve its aims and objectives; incurring material errors; losses; fraud or breaches of laws and regulations.
- 3.3 The Council's governance framework is set out in the diagram below. From March 2020, the Council responded to the global Covid-19 pandemic by making changes to some of its arrangements, including the invocation of emergency responsibilities, decision making structures, priorities and working arrangements. A command and control structure was invoked to ensure clarity of strategic response, responsibilities, frequent reporting and close collaborative working with

partner organisations and the Government. Focus was on prioritising resources and continuing business critical activities to support and protect citizens, communities and businesses across the city and providing emergency assistance. Flexible working arrangements have been developed, including new ways of using ICT to access and share information. Wherever possible, this accords with existing information security procedures and controls however, in some cases, greater information security risks have been temporarily accepted to enable such activity. Approval, monitoring and support processes are in place for these decisions. Where changes have been agreed to the internal control environment, these are logged and monitored by Internal Audit and used to inform additional assurance work in relevant areas.



External and Internal Audit and other regulatory inspections

- 3.4 The main features of the governance framework in operation across 2020/21 included:
- (a) Committee and decision-making structure following the local government election in May 2017, the Council approved a revised structure and updated Council and Committee Terms of Reference and Standing Orders. This structure includes:
 - a City Administration Committee responsible for discharging all of the Council's functions, except those reserved to the Council and those matters specifically delegated to statutory committees;
 - two Scrutiny Committees responsible for holding Services and subsidiaries and relevant associates to account;
 - five City Policy Committees responsible for reviewing policies and overseeing implementation of Council Plan commitments within remit;
 - a Contracts and Property Committee responsible for approving relevant contract matters and deciding on relevant property matters, and
 - the quasi-judicial and other committees previously in place.

Agendas, papers and minutes for Committees are publicly available and the majority of meetings are webcast with a <u>library</u> of previously webcast meetings available on the Council's website.

On 17 March 2020, the Council's Emergency Committee implemented temporary decision-making arrangements to reduce the need for face-to-face meetings during the pandemic and ensure that it could react quickly and flexibly to the crisis. Any decisions requiring approval by elected members were taken by a reduced-membership City Administration Committee (CAC). These arrangements were reviewed on 21 May 2020 and the full membership of the CAC was reinstated from 4 June 2020. Other Committees, including the two scrutiny Committees, also started to meet remotely in June 2020 and Full Council meetings resumed from 30 July 2020. All Committees have continued to meet remotely since.

- (b) The <u>Scheme of Delegated Functions</u> sets out the delegations made to committees, the Lord Provost/Depute Lord Provost and officers under the principle that decisions should be made at the lowest or most local level consistent with the nature of the issues involved. This was approved at the first meeting of the new Council on 18 May 2017 and has operated since, with the most recent update in April 2021. Delegations to officers and Conveners were temporarily increased from March 2020 and this continued until Committees were reinstated with remote meetings. Reports on decisions taken under emergency delegated powers were presented to the CAC.
- (c) The Council operates Codes of Conduct for employees and elected members are required to adhere to the nationally prescribed Councillors' Code of Conduct.
- (d) The Council approved its <u>Strategic Plan 2017-2022</u> on 2 November 2017. This established seven cross-cutting priority themes: for Glasgow to have a thriving economy; excellent and inclusive education, and resilient and empowered neighbourhoods and to be a vibrant city; a healthier city; a sustainable and low carbon city, and a well governed city that listens and responds. The Strategic Plan continues to set out the vision and values of the city and reflects the challenges ahead and the need for the Council to remain focussed on budget strategy; service reform; making best use of workforce and assets, and continuing to explore partnership working and service integration.

Throughout 2020/21, the Plan continued to provide strategic direction. In June 2021, a report will be presented to CAC highlighting any significant changes to the Plan commitments as a result of the pandemic and these will be included in Services' Annual Service and Improvement Plans for 2021/22. The Strategic Plan will continue to be monitored through the Annual Performance Report, to be reported in Autumn 2021, and through reporting to the Operational Performance and Delivery Scrutiny Committee until March 2022.

- (e) The Corporate Performance Management Framework sets out how the Council monitors, manages and reports progress and performance to management, elected members and the public. This includes performance against delivery of the Strategic Plan, service performance, equalities, benchmarking and citizens' views on services. In 2019/20, a suite of outcome-based indicators, with a baseline reference point of 2017, was introduced. On 18 November 2020, a report was presented to the Operational Performance and Delivery Scrutiny Committee (OPDSC) on progress against the Strategic Plan. Throughout 2020/21, the OPDSC implemented an interim work plan that saw Services and ALEOs report on their response to Covid-19, including the issues and challenges faced; the impact on services delivered, and recovery activity. This started with those services that were most challenged during the pandemic.
- (f) The ten year Glasgow Community Plan was published in October 2017. This is the Glasgow City Planning Partnership's (GCPP) Local Outcomes Improvement Plan that sets out shared priorities for the city. It identifies inclusive growth as a key objective for the city supported by three focus areas of economic growth, resilient communities and a fairer more equal Glasgow, as well as two enabling priority areas of childcare and transport. The Plan complements the partnership working taking place in the city and is published along with ten locality plans setting out how issues within specific communities across the city will be addressed.

The Plan is supported by the <u>Community Action Plan 2018-2020</u>, containing 20 high level commitments across these priority and focus areas, and the <u>GCPP Performance Management Framework</u> that identifies outcomes, with associated targets and timescales, linked to Community/Locality Plans' priorities and against which annual assessments of progress are made. This governance framework improves decision making and provides an understanding of the impact and added value of the GCPP by illustrating its contribution, and those of individual partners, in improving local outcomes and reducing inequalities.

As part of the response to Covid-19, a Social Recovery Taskforce was established to provide leadership and direction to drive the city's response to the impact of the pandemic across a range of themes. Reports on the Taskforce were presented to the Wellbeing, Empowerment, Community and Citizen Engagement City Policy Committee on 24 September 2020 and 15 April 2021.

Whilst the Community Plan has a number of years to run, the Community Action Plan is dated to 2020. The work plan of the Taskforce will become the refreshed Community Action Plan and will set out the shared ambition for the city and the collective actions that will be taken to deliver on these at both city and locality levels.

(g) The Council has a defined process for responding to <u>Asset Transfer Requests</u> and <u>Participation Requests</u>, both of which build on existing channels for communities to enter into dialogue regarding service design and delivery. An annual report on progress on Asset Transfer Requests was presented to the Wellbeing, Empowerment, Community and Citizen Engagement City Policy Committee (WECCE) on <u>12 November 2020</u>. The 2019/20 annual report on Participation Requests was presented to WECCE on <u>24 September 2020</u>.

On 25 February 2021, the <u>People Make Glasgow Communities</u> programme was launched. This programme works across the Council Family and builds on the Property and Land Strategy 2020-2030 and ongoing work to empower communities to make their own decisions, and meet the changing needs of neighbourhoods.

- (h) The Council's approach to risk management is well embedded. The Corporate Risk Management Policy and Framework, and the Pentana risk management system, continue to operate across the Council Family and the Framework is subject to regular review. The Corporate Risk Register is supplemented by Service and ALEO Risk Registers; a Risk Register specifically recording the risks to the Council which arise by virtue of providing services through subsidiaries and relevant associates, and programme and project Risk Registers. The Council operates a Risk Management Forum which considers risks across the Council Family and regular reports are provided to the Corporate Management Team and the Finance and Audit Scrutiny Committee.
- (i) Implemented in July 2017, the Council's Business Continuity Policy and Framework continued to be applied across Council Services and continues to form the basis of the review and update of Business Impact Analyses and Business Continuity Plans. The Framework underpinned the Council's response to Covid-19, including the prioritisation of services, recovery and resources. Lessons learned workshops have informed opportunities for improvement in business continuity arrangements.
- (j) A publicised <u>Whistleblowing Policy</u> is in place and is publicised throughout the Council and community. Effective counter fraud and anti-corruption arrangements are in place and are consistent with the main principles set out in the CIPFA Code of Practice on Managing the Risk of Fraud and Corruption (2014).
- (k) An integral part of the stewardship of Council funds, the Financial Regulations, Management and Control: A Code of Practice aims to ensure that the Council's financial transactions are conducted in a manner which demonstrates openness, integrity and transparency. This Code of Practice was updated and approved at the first meeting of the new Council on 18 May 2017. Since 2004, financial management and reporting has been undertaken through the SAP software package which provides ledger, accounts payable, accounts receivable and banking services. In August 2019, a Financial Controls Framework was published for the Council Family, setting out the existing seven key controls and how they are applied operationally to mitigate risk and vulnerability to fraud and error.
- (I) The statutory <u>Complaints Handling Procedure</u>, which manages and monitors formal contact with members of the public, and the associated reports to senior management and the Operational Performance and Delivery Scrutiny Committee, continued to operate in 2020/21. The most recent report was presented to OPDSC on <u>27 January 2021</u>.
- (m) Approved by the City Administration Committee on 14 June 2018, the <u>Corporate Procurement and Improvement Strategy 2018-2022</u> sets out the vision, objectives and actions that direct and govern procurement activities across the Council Family. The <u>Standing Orders Relating to Contracts</u> are regularly reviewed and define how the Council will conduct the business of procuring works, goods and services.
- (n) Structural changes across the Council Family have driven the need to review and align asset governance arrangements. The Corporate Asset Management Framework for 2021-2024 creates a

consistent reporting model across the seven asset classes (property, information, ICT, infrastructure, open spaces, fleet, and the civic Collections) and key objectives for each, aligned to the Council's seven priority strategic themes, to inform how the Council shapes its assets to deliver outcomes. This will ensure the Council knows and efficiently uses assets to support service delivery and facilitate collaboration across the Council Family to achieve an improved asset base.

(o) Information and data security and records management have a high profile within the Council. In 2020/21, the Council continued to operate the Information Security and Integrity Board to oversee the development, maintenance, and operation of the information governance framework. The Board is supported by a series of sub-groups to ensure information security policies, processes and guidance continue to be fit for purpose; that these are communicated and staff receive the required training; that information security and cyber risks are identified and mitigated, and that the required levels of cyber and information security controls and defences are identified, applied and implemented. Through its ICT contract, the Council also has access to additional information security resources and expertise which has resulted in significant improvements in the control environment since 2018/19. In 2020/21, the Council did not make any reports to the Information Commissioner's Office (ICO) in relation to information security breaches.

Maintaining Public Services Network (PSN) accreditation is key to the Council's effective sharing of information with third party organisations, which in turn underpin a number of core Council services. The Council's PSN compliance was due for renewal in 2017. Technical ICT issues, primarily relating to a legacy call handling system, meant the Council was unable to apply for reaccreditation at that time. Remediation activities continue to progress. The completion of these activities has however been impacted by re-prioritisation of resources to support business continuity initiatives related to Covid-19. Business planning to progress and implement the planned remediation activities remains a high priority and has now been re-baselined. The Council continues to engage with the Government Digital Service and the formal IT Health Check is due to be undertaken in June 2021 with a report from the assessor expected in July 2021. In 2019/20, the Council secured accreditation to the Cyber Essentials Plus standard.

- (p) The Council Family structure is subject to continual review to ensure it remains fit for purpose, delivers best value and takes account of new and emerging matters and requirements, including legislative changes. In recent years, the Council Family Review programme has implemented structural changes and this continued in 2020/21. On 14 January 2021, the CAC approved the winding up of City Parking (Glasgow) LLP and the transfer of services, staff, assets and liabilities to the Council, and approved the transfer of Business and Enterprise Services delivered by Jobs and Business Glasgow, and all staff, assets and liabilities associated with this service, to the Council.
- (q) The ALEO Governance Framework operates at political, strategic and operational levels to govern and oversee the relationship between the Council and its subsidiaries and relevant associates. These arrangements continued to apply throughout 2020/21 and on <u>27 January 2021</u>, a report was presented to the OPDSC on the operation of the ALEO Governance Framework and ongoing development activity.
- (r) The impact of the Covid-19 pandemic will not be short-term. It has and will continue to affect all aspects of society and the role and operation of the Council and its workforce. It will increase demand for existing and additional Council services and will present further financial pressures over the months and years ahead. Building on the delivery of previous change programmes as an integral part of meeting financial constraints while fulfilling key priorities, the Council has developed a

Renewal Programme Strategy and Governance Framework that sets out the vision, principles and objectives for bringing together the challenges, opportunities and aspirations to support the recovery of services and wider social and economic recovery across the city for the longer-term. This is overseen by a Renewal Programme Board and Political Oversight Group and, in April 2021, the first tranche of projects was approved for progression as part of the Programme. These will unlock and enable service reform, innovation and wider partnership working across the city.

- (s) The Council regularly publishes information about itself and the services it provides and makes the information available in a wide variety of forms and formats. The Council engages with stakeholders, including citizens, in a number of ways, including the annual Household Survey of over 1,000 citizens to establish views on matters ranging from service delivery to the development of strategy. Arrangements have been made to continue this work in a Covid-19 safe way. A dedicated web page provides a Consultation Hub to co-ordinate consultation with residents and businesses.
- In May 2018, the Council produced its first City Charter, an informal agreement between the Council and citizens that lists shared commitments, aims and standards. Created and developed through consultation with citizens, it sets out citizens' vision for Glasgow, how the Council and citizens can work together and play their part in improving the city and respective roles, responsibilities and rights. The principles of the Charter underpin major programmes across the Council Family, including People Make Glasgow Communities and People Make Glasgow Greener, and will continue to shape how the Council engages with citizens and re-designs services through the Renewal Programme.

4. Review of effectiveness

- 4.1 The Council's governance arrangements set out above, including changes made in response to Covid-19, operated across 2020/21 and were regarded as fit for purpose in accordance with the governance framework. The governance framework is continually reviewed to reflect best practice, new legislative requirements and the expectations of stakeholders. The effectiveness of the framework, including the system of internal control, is considered at least annually and is informed by:
 - (a) The work of the members of the Corporate Management Team, including statutory officers, who have responsibility for the development and maintenance of the governance environment. Throughout 2020/21, arrangements continued to operate to ensure that officers were clear on their role and responsibilities and that officers were compliant with the CIPFA Statements on "The Role of the Chief Financial Officer in Local Government" and "The Role of the Head of Internal Audit in Public Service Organisations 2019".
 - (b) Oversight by the Director of Governance and Solicitor to the Council, who was the Council's Monitoring Officer for 2020/21. Following their retiral in April 2021, the role of Monitoring Officer is fulfilled by the Director of Legal and Administrative Services.
 - (c) The Head of Audit and Inspection's annual report and the work of the Internal Audit section. The latest external quality review of the section was completed in April 2021 and reported to the Finance and Audit Scrutiny Committee on <u>5 May 2021</u>. This report concluded that the section conforms with the requirements of the Public Sector Internal Audit Standards 2017 (PSIAS). The Internal Audit section continues to hold BSi quality accreditation under ISO9001:2015 and Audit Scotland continue to use the work of the section in the execution

of their annual audit plan. Following its introduction in 2019/20, Internal Audit continue to present a register of all outstanding audit recommendations to the Finance and Audit Scrutiny Committee.

- (d) Observations made by external auditors and other review agencies and inspectorates.
- (e) The completion of a self-assessment questionnaire by Service Directors and Managing Directors/Chief Executives of subsidiaries and relevant associates. This questionnaire is aligned to the principles contained in the CIPFA/SOLACE Framework: Delivering Good Governance in Local Government, and requires assessments to be made of the extent to which arrangements within each Service/organisation comply with these principles. The responses to the questionnaires are confirmed on a sample basis by Internal Audit, as part of a rolling programme of corporate governance reviews.
- (f) The completion of signed statements of internal control by all Service Directors and the Managing Directors/Chief Executives of subsidiaries and relevant associates. Such statements were received for 2020/21, declaring that "There are, in my opinion, no significant matters that require to be raised in this Certificate, which is provided to support Glasgow City Council's Statement of Internal Control for the financial year 2020/21, as it is my opinion that the procedures which have been designed to ensure proper governance and financial control are operating adequately".
- (g) The exercising, by the two Scrutiny Committees, of respective remits including scrutiny of the performance of Services, subsidiaries and relevant associates, including financial management, statutory and other performance, and outcomes set through the GCPP Community Plan, which are relevant to partnership working and monitoring internal financial control, corporate risk management and corporate governance, and receiving and considering summaries of internal and external audit reports. In accordance with the Council's Standing Orders, all Committees are required to undertake an annual evaluation of effectiveness. An independent assessment is required in year three of the Council and arrangements are progressing for these reviews to be completed by senior officers independent of the Committee to be reviewed.
- 4.2 Senior officers have been advised on the implications of the result of the review of the effectiveness of the governance framework by Internal and External Audit and plans to address weaknesses and ensure continuous improvement of the systems are in place.

5. Governance Developments and Future Activity

5.1 Following publication of a <u>Best Value Assurance Report</u> on the Council by Audit Scotland, on behalf of the Accounts Commission, the Council approved its <u>BVAR Action Plan</u> in September 2018. Updates on the BVAR Action Plan were presented to Finance and Audit Scrutiny Committee on <u>13 March 2019</u> and <u>11 September 2019</u>. The final update was presented on <u>11 March 2020</u> and noted that the majority of the specific agreed actions were complete with those actions forming part of longer-term ongoing plans, for example, homelessness and Thriving Places, continuing to progress, with oversight by, and reports to, existing governance structures, including the Corporate Management Team and City Administration Committee.

- 5.2 Since presentation of an interim report on governance and accountability arrangements and the associated action plan to Full Council on 13 September 2018, both were remitted to the Short Life Working Group who, in 2019/20, agreed the updated action plan. A follow up report on progress against all actions was presented to the Finance and Audit Scrutiny Committee on 10 February 2021 and further progress reports will be provided.
- 5.3 The following activity is planned, in relation to the governance framework, in 2021/22:
 - Progression of the Renewal Programme to drive service reform and support economic and social recovery, including the new Community Action Plan.
 - Continued implementation of the recommendations arising from the review of governance and accountability arrangements and the Best Value Assurance Report.
 - Relaunch of the Corporate Asset Management Framework.
 - Continuation of the Council Family Review.
 - Review of the Corporate Risk Management and Business Continuity Policies and Frameworks.
 - Continuation of the review of the ALEO Governance Framework.
 - Progressing implementation of a new pay and grading scheme.

6. Update on significant governance issues previously reported

Internal Audit has continued to find elements of non-compliance with expected Disaster Recovery and Business Continuity controls. In 2019/20, the Council defined its ICT business continuity (BC) requirements and an overarching service restoration plan was put in place but there remains an ongoing disconnect between BC plan assumptions for ICT recovery times, and the provisions for Disaster Recovery (DR) in DR plans. Whilst it is recognised that the inherent resilience of the corporate network and key applications has been enhanced in recent years, gaps continue to be identified between BC plan requirements and application level DR plans. There is also still inadequate formal DR plan testing taking place.

7. Significant governance issues

7.1 Where the audit opinion arising from an audit states that the control environment has been assessed as unsatisfactory the concerns highlighted are reported in the Annual Governance Statement.

During 2020/21 there were no unsatisfactory opinions issued relating to the Council's assurance.

8. Other significant Internal Audit work

- 8.1 During 2020/21, officers in Customer and Business Services identified suspicious payment activity by a third party, leading to suspicion of potential money laundering. Internal Audit were alerted in accordance with the Council's corporate procedure. Joint work between Internal Audit, Police Scotland and the National Crime Agency identified a further two suspicious cases. One case remains under ongoing joint investigation.
- In February 2021, the Strathclyde Pension Fund Office became aware of a significant potential fraud that had occurred over a lengthy timeframe. Internal Audit were promptly informed and the matter was investigated. It has been confirmed that a pension had continued to be paid to a deceased pensioner to the value of circa. £300,000. The Strathclyde Pension Fund Office was not notified of the pensioner's death, which pre-dated current data matching controls. On uncovering the overpayment, immediate action was taken to stop all future pension payments. Internal Audit reported the potential fraud to Police Scotland who are reviewing the case. In the meantime, work is ongoing between Internal Audit and officers within the Strathclyde Pension Fund to ensure there are

no other similar cases and to determine what further controls, if any, can be put in place. The matter is being reported through the Strathclyde Pension Fund Committee in the first instance.

8.3 The Internal Audit Plan approved by the Finance and Audit Scrutiny Committee (FASC) on 11 March 2020 was materially changed due to the Covid-19 pandemic. Amendments to the Plan were reported to FASC on 30 September 2020 and all required fieldwork has been completed.

9. Internal Audit Opinion

- 9.1 The Council has a system of internal control designed to manage risk to a reasonable level. Internal controls cannot eliminate the risk of failure to achieve policies, aims and objectives and can therefore only provide reasonable and not absolute assurance of effectiveness.
- 9.2 Based on the audit work undertaken, the assurances provided by Service Directors and Managing Directors/Chief Executives of subsidiaries and relevant associates, and excluding the significant issues noted above, it is the Head of Audit and Inspection's opinion that reasonable assurance can be placed upon the adequacy and effectiveness of the governance and control environment which operated during 2020/21 in the council and its subsidiaries and relevant associates.

10. Certification

It is our opinion that reasonable assurance can be placed upon the adequacy and effectiveness of the systems of governance and internal control that operate in Glasgow City Council and its subsidiaries and relevant associates and that the arrangements in place for the whole of 2020/21, both business as usual governance arrangements and those in place in response to Covid-19, were fit for purpose. The self-assessments, the statements of internal control signed by Service Directors and Managing Directors (of subsidiaries and relevant associates) and the work undertaken by Internal Audit has shown that, with the exception of those matters listed above, the arrangements in place are operating as planned. We propose over the coming year to take steps to address these matters and officers will monitor and report on their implementation.

We will continue to review and enhance, as necessary, our governance arrangements.

Councillor Susan Aitken

Leader of the Administration

Annemarie O'Donnell

Chief Executive

Remuneration report for the year ended 31 March 2021

1. Introduction

The remuneration report is set out in accordance with the Local Government Accounts (Scotland) Regulations 1985 (as amended by the Local Authority Accounts (Scotland) Amendment Regulations 2011). These Regulations require various disclosures about the remuneration and pension benefits of senior councillors and senior employees.

All information disclosed in the tables at 4.1 to 4.6 and 5.1 to 5.3 in this remuneration report will be audited by Audit Scotland. The other sections of the remuneration report will also be reviewed by Audit Scotland to ensure that they are consistent with the Financial Statements.

2. Definitions

The term senior councillor means the Leader of the Council, the Lord Provost or a councillor who holds a significant position of responsibility in the council's management structure, all as defined by regulation 2 of the Local Governance (Scotland) Act 2004 (Remuneration) Regulations 2007(3).

The term senior employee means any employee of Glasgow City Council and its subsidiaries:

- Who has responsibility for the management of the local authority to the extent that the person has the
 power to direct or control the major activities of the authority (including activities involving the
 expenditure of money), during the year to which the report relates, whether solely or collectively with
 other persons;
- Who holds a post that is politically restricted by reason of section 2(1) (a), (b) or (c) of the Local Government and Housing Act 1989 (4); or
- Whose annual remuneration, including any remuneration from a local authority subsidiary body, is £150,000 or more.

The term 'remuneration' means gross salary, fees and bonuses, taxable allowances and expenses and compensation for loss of employment. It excludes pension contributions paid by the council. Pension contributions made to a person's pension are disclosed as part of the pension benefits disclosure.

The term 'pension benefits' covers in-year pension contributions for the employee or councillor by the council and the named person's accrued pension benefits at the reporting date.

3. Remuneration policy

Elected members

The full council sets the remuneration levels for senior councillors and senior officers. Its role is to ensure the application and implementation of fair and equitable systems for pay and for performance management within the guidelines of, and as determined by, Scottish Ministers and the Scottish Government. In reaching its decisions, the council has regard to the need to recruit, retain and motivate suitably able and qualified people to exercise their different responsibilities; the council's policies for the improvement of the delivery of public services; and the funds available to the council.

The remuneration of senior councillors is regulated by the Local Governance (Scotland) Act 2004 (Remuneration) Regulations 2007(SSI No. 2007/183) and amendments. The regulations provide for the grading of councillors for the purposes of remuneration arrangements, as either the Leader of the Council, the Civic Head (which is the Lord Provost in Glasgow), senior councillors or councillors. The Leader of the Council and the Civic Head cannot be the same person for the purposes of payment of remuneration. A senior councillor is a councillor who holds a significant position of responsibility in the council's political management structure.

For the purposes of payment of remuneration to councillors, the regulations state that the Council is a Band D authority and this banding governs the maximum salary that can be paid for the Leader of the Council and the Civic Head, and the total number of senior councillors we may have at any one time. For 2020/21, the maximum salary for the Leader of the Council is £53,567. For 2020/21, the maximum salary for the Civic Head is £40,175. The regulations also allow for a maximum of 24 senior councillors at any one time.

The regulations also set out that the maximum yearly amount that may be paid to a senior councillor is 75% of the total yearly amount payable to the Leader of the Council. The council is able to exercise local flexibility in the determination of the precise number of senior councillors and their salaries within these maximum limits. The council pays senior councillor supplements to city conveners, deputy city conveners and chairs of committees. In 2020/21 the council had no more than 24 senior councillors at any one time (excluding the Leader of the Council and the Civic Head) and the total senior councillor salary paid to these councillors did not exceed £696,351. The table at 4.1 shows the total remuneration paid to any councillors that held a senior council post at any point in 2020/21 and includes the remuneration of the Leader of the Council and the Civic Head.

The regulations also permit the council to pay contributions or other payments as required to the Local Government Pension Scheme in respect of those councillors who elect to become councillor members of the pension scheme. The Glasgow City Council Members' Allowances Scheme, for those councillors who elect to join the scheme, was agreed at a meeting of the full council on 17 May 2007.

Glasgow City Council - Remuneration report

Senior officers

The salaries of senior employees within the council are set based upon the salary points of the leadership job

family, as set out in the council's Pay, Grading and Benefits Structure. These arrangements were originally

agreed through approval of the Workforce Pay and Benefits Review report at a special meeting of the council's Executive Committee on 13 October 2006 and may be amended each year to allow for cost of living

increases as negotiated by the Scottish Joint Council (SJC), for the general workforce and the Scottish

Negotiating Council for Teachers (SNCT). The council does not pay bonuses or performance related pay. All

council officers are eligible to join the Local Government Pension Scheme (LGPS). The scheme is described

in section 5 entitled 'Pension Benefits'.

Subsidiaries

The council has a number of subsidiary bodies, which are governed via their company documents, service

agreements and boards of directors. The council has responsibility for appointing directors and chairpersons

to subsidiary boards. Since the introduction of the Local Governance (Scotland) Act 2004 (Remuneration) Amendment Regulations 2011, on the 1 July 2011, there has been no remuneration paid to councillors on the

board of any subsidiary or any other group entity.

The council does not have any influence over the remuneration arrangements for the employees of any of

these subsidiary bodies. The powers to set remuneration for employees lies solely with the board of each

subsidiary body.

Councillor Susan Aitken

Annemarie O'Donnell

Leader of the Administration

Chief Executive

4. Remuneration

4.1. Remuneration of senior councillors

2019/20 Total Remuneration £	Remuneration of senior councillors (includes the basic councillor salary of £17,854)	Date from	Date to	Year ended 31 March 2021 Total Remuneration £
52,216	Susan Aitken Leader and City Convener for Inclusive Economic Growth	April 2020	March 2021	53,367
30,691	Phillip Braat Lord Provost	April 2020	March 2021	40,025
38,476	David McDonald Deputy Leader and City Convener for Culture, Vibrancy & International Cooperation	April 2020	March 2021	39,200
-	Malcolm Cunning Leader of the Majority Opposition (Labour Group)	September 2020	March 2021	21,730
25,027	Richard Bell City Treasurer	April 2020	March 2021	33,341
17,404	Christina Cannon Chair of General Purposes City Policy Committee	April 2020	March 2021	25,328
17,404	Allan Casey Chair of Neighbourhoods, Housing & Public Realm City Policy Committee	April 2020	March 2021	25,328
24,624	Annette Christie Chair of Wellbeing, Community & Citizen Engagement City Policy Committee	April 2020	March 2021	25,579
32,958	Chris Cunningham City Convener for Education, Skills & Early Years	April 2020	March 2021	33,600
25,027	Glenn Elder Chair of Planning Applications Committee	April 2020	March 2021	25,579
32,958	Michelle Ferns City Convener for Workforce	April 2020	March 2021	33,600
25,027	Greg Hepburn Business Manager & City Convener for Democratic Renewal	April 2020	March 2021	38,760
25,027	Mhairi Hunter City Convener for Health and Social Care Integration	April 2020	March 2021	25,579
24,787	Ruairi Kelly Chair of Contracts and Property	April 2020	March 2021	25,579
25,027	Matt Kerr Chair of Licensing Board	April 2020	March 2021	25,579
23,756	Thomas Kerr Leader of the Opposition (Conservative Group)	April 2020	March 2021	25,579
32,958	Jennifer Layden City Convener for Community Empowerment, Equalities & Human Rights	April 2020	March 2021	33,600

2019/20 Total Remuneration £	Remuneration of senior councillors (includes the basic councillor salary of £17,854)	Date from	Date to	Year ended 31 March 2021 Total Remuneration £
-	Kim Long Senior Councillor (Green Group)	June 2020	December 2020	21,563
25,027	Frank McAveety Leader of the Majority Opposition (Labour Group)	April 2020	September 2020	21,637
32,958	Kenneth McLean City Convener for Housing, Neighbourhoods and Public Realm	April 2020	March 2021	33,600
23,756	David Meikle Chair of Finance and Audit Scrutiny Committee	April 2020	March 2021	25,579
24,787	Angus Millar Chair of Environment, Sustainability and Carbon Reduction City Policy Committee	April 2020	March 2021	25,579
-	Jon Molyneux Senior Councillor (Green Group)	December 2020	March 2021	19,780
23,756	Jane Morgan Chair of Operational Delivery and Performance Scrutiny Committee	April 2020	March 2021	25,579
32,958	Anna Richardson City Convener for Sustainability and Cardon Reduction	April 2020	March 2021	33,600
17,404	Rhiannon Spear Chair of Education, Skills and Early Years City Policy Committee	April 2020	March 2021	25,328
25,027	Alex Wilson Chair of Licensing and Regulatory Committee	April 2020	March 2021	25,579
18,473	Allan Young Senior Councillor (Green Group)	April 2020	June 2020	19,837
677,513	Total			809,014

Notes:

- 1. Payments include salaries, there were no payments for bonuses or compensation for loss of office. Business expenses are disclosed at note 4.2.
- 2. Salaries are paid four weekly and this can give rise to small differences in the actual payments made from one financial year to the next.
- 3. During 2020/21, there were changes to the senior councillor positions within the council. These changes have been reflected in table 4.1 and throughout this remuneration report. Further information is available in the public minutes of the council and the City Administration Committee.

www.glasgow.gov.uk/CouncillorsandCommittees

4.2. Remuneration paid to councillors

The council paid the following salaries, allowances and expenses to all councillors (including the senior councillors above) during the year:

2019/20 £000	Remuneration	2020/21 £000
1,790	Salaries	1,818
10	Allowances	0
104	Expenses	17
1,904	Total	1,835

Note:

The annual return of councillors' salaries and expenses for 2020/21 is available for any member of the public to view on the council's website at:

https://www.glasgow.gov.uk/index.aspx?articleid=17107

4.3. Remuneration of senior employees

0040/00		Onland form	Year ended 31	March 2021	
2019/20 Total Remuneration £	Remuneration of senior employees	Salary, fees and allowances £	Compensation for loss of office £	Election duties £	Total Remuneration £
228,077	Annemarie O'Donnell (note 1) Chief Executive	186,860	0	0	186,860
134,194	Martin Booth Executive Director of Finance	141,716	0	0	141,716
118,938	Carole Forrest Director of Corporate Governance and Solicitor to the Council	121,516	95,000	0	216,516
142,246	Maureen McKenna Executive Director of Education Services	146,548	0	0	146,548
139,025	George Gillespie Executive Director of Neighbourhoods and Sustainability	146,548	0	0	146,548
66,318 (FYE 96,434)	Mike Burns Interim Chief Social Work Officer (to 10 January 2021)	82,050	0	0	82,050
-	Jackie Kerr Interim Chief Social Work Officer (from 11 January 2021)	16,872 (FYE £99,327)	0	0	16,872
94,800	Anne Connolly (note 2) Strategic Adviser to the Chief Executive	97,689	0	0	97,689
96,800	Colin Edgar (note 2) Head of Communication and Strategic Partnerships	97,689	0	0	97,689
1,020,398	Total	1,037,488	95,000	0	1,132,488

Notes:

- 1. During 2020/21 management of Development and Regeneration Services was undertaken by the Chief Executive at no additional remuneration.
- 2. Employee included as post is politically restricted by reason of section 2(1) (a), (b) or (c) of Local Government and Housing Act 1989 (4).
- 3. There were no payments in the form of bonuses, taxable allowances or expenses, or other benefits in kind.

4.4. Remuneration of senior employees of subsidiaries

			١	ear ended 31	March 2021		
2019/20 Total Remuneration £	Remuneration of senior employees of subsidiaries	Salary, fees and allowances	Bonus £	Taxable allowances and expenses £	Comp. for loss of office £	Payment in Lieu of Employer Pension Contributions £	Total Remuneration £
266,807	Peter Duthie (notes 1 & 2) Chief Executive Officer, Scottish Event Campus Ltd	184,861	0	19,669	0	27,729	232,259
194,142	William McFadyen (notes 1 & 2) Director of Finance & Development, Scottish Event Campus Ltd	136,357	0	16,247	0	591	153,195
160,804	Dr Graham Paterson (note 3) Executive Director, (to 12 th March 2021) City Building (Contracts) LLP	165,070	0	5,005	79,181	0	249,256
-	Alan Burns (note 3) Executive Director, (from 15 th December 2020) City Building (Contracts) LLP	35,177 (FYE £150,135)	0	1,155	0	0	36,332
144,315	Dr Bridget McConnell Chief Executive, Culture and Sport Glasgow t/a 'Glasgow Li	146,974 fe'	0	0	0	0	146,974
77,820	William Taggart Managing Director, City Parking (Glasgow) LLP	80,109	0	0	0	0	80,109
108,254	Pauline Barclay Managing Director, City Property (Glasgow) LLP	111,543	0	0	0	0	111,543
73,339	Gary Hay Managing Director, Jobs & Business Glasgow	77,377	0	0	0	0	77,377
1,025,481	Total	937,468	0	42,076	79,181	28,320	1,087,045

Notes:

- 1. The Scottish Event Campus Ltd provides a cash alternative in lieu of employer pension contributions which was fully exercised by Peter Duthie and partly exercised by William McFadyen during 2020/21. The cash alternative is not taken into consideration for any bonus calculations.
- 2. The Scottish Event Campus Remuneration Committee agreed that no bonus will be payable for 2020/21.
- 3. These officers are employed by City Building (Glasgow) LLP but are the Executive Director of City Building (Glasgow) LLP and City Building (Contracts) LLP.

4.5. Remuneration of employees receiving more than £50,000

In accordance with the disclosure requirement of the regulations, the number of employees receiving more than £50,000 remuneration for the year (excluding employer's pension contributions) are shown in the table below in bands of £5,000. This information includes those senior officers who are subject to the fuller disclosure requirements in table 4.3.

			Remuneration	in 2020/21	
Total 2019/20	£5,000 band	Teachers	Those receiving compensation for loss of office	Staff (excl teachers)	Total
599	50,000 - 54,999	480	1	482	963
271	55,000 - 59,999	228	2	79	309
254	60,000 - 64,999	111	1	141	253
36	65,000 - 69,999	80	0	23	103
18	70,000 – 74,999	7	0	16	23
39	75,000 – 79,999	4	1	40	45
11	80,000 - 84,999	9	0	8	17
5	85,000 - 89,999	2	1	2	5
18	90,000 - 94,999	5	0	2	7
13	95,000 - 99,999	2	0	25	27
2	100,000 - 104,999	0	0	1	1
3	105,000 - 109,999	0	0	6	6
1	115,000 – 119,999	0	0	0	0
1	120,000 - 124,999	0	0	1	1
2	130,000 - 134,999	0	0	0	0
1	135,000 – 139,999	0	0	0	0
1	140,000 – 144,999	0	0	1	1
0	145,000 – 149,999	0	0	2	2
0	185,000 – 189,999	0	0	1	1
0	215,000 - 219,999	0	1	0	1
1	225,000 - 229,999	0	0	0	0
1,276	Total	928	7	830	1,765

4.6. Exit packages

The Code requires disclosure of all exit packages agreed, in rising bands. The table below shows all exit packages that were accrued in the year, of which all were voluntary. Exit package values include redundancy, compensatory lump sum, pension strain, and notional capitalised compensatory added years costs (CAY). The notional capitalised compensatory added years costs are based on an assessment of the present value of all future payments to the retiree until death. Notional capitalised compensatory added years and pension strain costs relating to teachers are based on a calculation provided by the Scottish Public Pensions Agency.

	201	19/20		Exit packages bands		202	0/21	
Number	Cash value £000	Notional CAY value £000	Total £000		Number	Cash value £000	Notional CAY value £000	Total £000
1	14	0	14	£1 - £20,000	8	66	0	66
1	20	0	20	£20,001 - £40,000	3	93	0	93
1	47	0	47	£40,001 - £60,000	3	155	0	155
0	0	0	0	£60,001 - £80,000	2	148	0	148
0	0	0	0	£80,001 - £100,000	3	235	40	275
0	0	0	0	£100,001 - £150,000	5	574	44	618
0	0	0	0	£150,001 - £200,000	1	161	0	161
1	135	91	226	£200,001 - £250,000	0	0	0	0
0	0	0	0	£300,001 - £350,000	1	225	120	345
4	216	91	307	Total	26	1,657	204	1,861

5. Pension benefits

Pension scheme benefits for councillors and local government employees (excluding teachers) are provided through the Local Government Pension Scheme (LGPS). The LGPS is a funded scheme whereby fund balances are maintained from employee / employer contributions and returns on investments to meet the ongoing and anticipated future costs. Benefits are then paid out of this fund. The LGPS is therefore unique in the Scottish public sector. The other five Scottish public sector schemes (NHS, civil service, police, fire fighter, and teachers) are unfunded, also known as 'pay-as-you-go', where no fund is built up to help cover future payments and employers and employees contribute as if the scheme were funded. One of the objectives of a funded scheme is to reduce the variability of costs over time for employers compared with an unfunded (pay-as-you-go) alternative. The funding mechanism should also minimise inter-generational transfer of liabilities. The LGPS is subject to an actuarial revaluation every three years, and employer contribution rates are re-assessed.

Councillors' benefits earned up to 31 March 2015 are based on career average pay. Pay for each year or part year ending 31 March (other than the pay in final year commencing 1 April) is increased by the increase in the cost of living, as measured by the appropriate indices between the end of that year and the last day of the month in which their membership of the scheme ends. The total of the revalued pay is then divided by the period of membership to calculate average career pay. This is used to calculate the benefits.

For local government employees the LGPS was a final salary pension scheme up to 31 March 2015. This means that benefits are based on the final year's pay and the number of years the person has been a member of the scheme.

For service from 1 April 2015 both Councillors and local government employees are in a career average revalued pension scheme. Each year an amount of pension is earned that is then revalued for inflation until retirement.

From 1 April 2009 a five tier contribution system was introduced with contributions from members being based on how much pay falls into each tier. This is designed to give more equality between the cost and benefits of scheme membership. Up to 31 March 2015 if a person worked part-time their contribution rate was worked out on the whole-time pay rate for the job, with actual contributions paid on actual pay earned. From 1 April 2015 contribution rates are worked out on actual pay. The tiers and member / Councillor contribution rates for 2019/20 and 2020/21 are as follows:

Whole time pay 2019/20 bandings	Employee contribution rate	Whole time pay 2020/21 bandings
On earnings up to and including £21,800	5.50%	On earnings up to and including £22,200
On earnings above £21,800 and up to £26,700	7.25%	On earnings above £22,200 and up to £27,100
On earnings above £26,700 and up to £36,600	8.50%	On earnings above £27,100 and up to £37,200
On earnings above £36,600 and up to £48,800	9.50%	On earnings above £37,200 and up to £49,600
On earnings above £48,800	12.00%	On earnings above £49,600

At retirement members may opt to give up (commute) pension for lump sum up to the limit set by the Finance Act 2004. The pension accrual rate from 1 April 2015 is 1/49th of pensionable pay. The pension accrual rate from 1 April 2009 to 31 March 2015 was a pension based on 1/60th of final pensionable salary for each year of pensionable service. Prior to 2009 the accrual rate was a pension based on 1/80th and a lump sum based on 3/80th of final pensionable salary and years of pensionable service.

For benefits earned up to 31 March 2015, the LGPS normal pension age for both councillors and employees was 65. Benefits earned from 1 April 2015 have a normal pension age equal to the member's state pension age (or 65 if higher).

The tables at 5.1 and 5.2, on pages 135 to 137, summarise the in-year employer contributions and the accrued benefits for all senior councillors and senior employees that held post at some point during 2020/21. The tables do not include contributions made by employees or councillors to the pension fund. All councillors that held senior posts at any time are included, where they are members of the scheme.

The value of accrued benefits has been calculated using the age at which the person will first become entitled to receive a full pension on retirement, without reduction, on account of its payment at that age; without exercising any option to commute pension entitlement into a lump sum; without any adjustments for the effects of future inflation; and total local government service (not just their current appointment). Membership of the pension scheme is voluntary and not all councillors or employees are members.

5.1. Pension benefits of senior councillors

	In year p					
	Contrib	utions		Benefits Difference		
Pension benefits of senior councillors	For year to 31 March 2020 £	For year to 31 March 2021 £		from 31 March 2020 £000	As at 31 March 2021 £000	
Susan Aitken	10,078	10,300	Pension	1	7	
			Lump Sum	0	0	
Philip Braat	5,923	7,725	Pension	1	7	
			Lump Sum	0	0	
David McDonald	7,426	7,566	Pension	1	8	
			Lump Sum	0	1	
Malcolm Cunning	3,359	4,194	Pension	1	4	
			Lump Sum	0	0	
Richard Bell	4,830	6,435	Pension	1	2	
			Lump Sum	0	0	
Christina Cannon	3,359	4,888	Pension	1	2	
			Lump Sum	0	0	
Allan Casey	3,359	4,888	Pension	1	2	
			Lump Sum	0	0	
Annette Christie	4,752	4,937	Pension	1	2	
			Lump Sum	0	0	
Chris Cunningham	6,361	6,485	Pension	1	3	
			Lump Sum	0	0	
Glenn Elder	4,830	4,937	Pension	1	4	
			Lump Sum	0	0	
Michelle Ferns	6,361	6,485	Pension	0	2	
			Lump Sum	0	0	
Greg Hepburn	4,830	7,481	Pension	1	3	
			Lump Sum	0	0	
Mhairi Hunter	4,830	4,937	Pension	1	4	
			Lump Sum	0	0	
Ruairi Kelly	4,784	4,937	Pension	1	2	
			Lump Sum	0	0	
Matt Kerr	4,830	4,937	Pension	1	2	
			Lump Sum	0	0	
Thomas Kerr	4,585	4,937	Pension	1	2	
			Lump Sum	0	0	

	In year pension Contributions		Accrued pension Benefits Difference		
Pension benefits of senior councillors	For year to 31 March 2020 £	For year to 31 March 2021 £		from 31 March 2020 £000	As at 31 March 2021 £000
Jennifer Layden	4,886	6,485	Pension	0	2
			Lump Sum	0	0
Kim Long	3,359	4,162	Pension	0	1
			Lump Sum	0	0
Frank McAveety	4,830	4,176	Pension	1	6
			Lump Sum	0	0
Kenneth McLean	6,361	6,485	Pension	0	2
			Lump Sum	0	0
David Meikle	4,585	4,937	Pension	1	5
			Lump Sum	0	1
Angus Millar	4,784	4,937	Pension	0	2
_			Lump Sum	0	0
Jon Molyneux	3,359	3,818	Pension	0	1
			Lump Sum	0	0
Jane Morgan	4,585	4,937	Pension	1	2
-			Lump Sum	0	0
Anna Richardson	6,361	6,485	Pension	0	3
			Lump Sum	0	0
Rhiannon Spear	3,359	4,888	Pension	1	2
•			Lump Sum	0	0
Alex Wilson	4,830	4,937	Pension	1	3
	·		Lump Sum	0	0
Allan Young	3,565	3,828	Pension	0	1
-	,	, -	Lump Sum	0	0
Total	139,361	156,144	Pension	20	86
			Lump Sum	0	2

5.2. Pension benefits of senior employees

	In year pension contributions		Accrued pension Benefits		
Pension benefits of senior employees	For year to 31 March 2020 £	For year to 31 March 2021 £		Difference from 31 March 2020 £000	As at 31 March 2021 £000
Annemarie O'Donnell	35,857	36,064	Pension	3	83
			Lump Sum	4	128
Martin Booth	26,047	27,351	Pension	7	46
			Lump Sum	3	53
Carole Forrest	23,071	23,453	Pension	6	54
			Lump Sum	2	73
Maureen McKenna	27,762	28,284	Pension	5	86
			Lump Sum	5	176
George Gillespie	27,141	28,284	Pension	7	63
			Lump Sum	2	88
Mike Burns	18,765	19,092	Pension	5	49
			Lump Sum	1	76
Jackie Kerr	18,765	19,092	Pension	6	54
			Lump Sum	3	90
Anne Connolly	18,605	18,854	Pension	5	52
			Lump Sum	3	87
Colin Edgar	18,605	18,854	Pension	5	28
			Lump Sum	0	13
Total	214,618	219,328	Pension	49	515
			Lump sum	23	784

5.3. Pension benefits of senior employees of subsidiaries

	In year pension contributions		Accrued pension Benefits		
Pension benefits of senior employees of Glasgow City Council subsidiaries	For year to 31 March 2020 £	For year to 31 March 2021 £		Difference from 31 March 2020 £000	As at 31 March 2021 £000
Peter Duthie (note 1) Chief Executive, Scottish Event Campus Ltd	2,500	0	Pension Lump sum	n/a n/a	n/a n/a
William McFadyen (note 1) Director of Finance and Development, Scottish Event Campus Ltd	5,000	18,499	Pension Lump sum	n/a n/a	n/a n/a
Dr Graham Paterson (note 2) Executive Director, City Building (Contracts) LLP	28,018	363,156	Pension Lump sum	5 4	83 150
Alan Burns Executive Director City Building (Contracts) LLP	20,406	22,950	Pension Lump sum	15 28	58 94
Dr Bridget McConnell Chief Executive, Culture and Sport Glasgow T/A 'Glasgow Life'	22,928	24,410	Pension Lump sum	2	76 136
William Taggart Managing Director, City Parking (Glasgow) LLP	15,019	15,461	Pension Lump sum	2 0	45 81
Pauline Barclay Managing Director, City Property (Glasgow) LLP	20,893	21,527	Pension Lump sum	2 0	36 35
Gary Hay Managing Director, Jobs and Business Glasgow	11,654	11,780	Pension Lump sum	2 0	12 0
Total	126,418	477,783	Pension Lump sum	28 32	310 496

Notes:

- 1. All senior councillors and senior employees shown in the tables above are members of the Local Government Pension Scheme (LGPS), with the exception of Scottish Event Campus (SEC) Ltd employees who are all members of a group stakeholder scheme with SEC Ltd. This is a defined contribution scheme and so accrued pension benefits information is not applicable. The SEC provides a cash alternative in lieu of employer pension contributions which was fully exercised by Peter Duthie and partly exercised by William McFadyen during 2020/21.
- 2. Contributions include one-off pension strain on the fund costs arising from early retirement agreements made in the year

6. Trade Union (Facility Time Publication Requirements) Regulations 2017

The Trade Union (Facility Time Publication Requirements) Regulations 2017 came into force on the 1st April 2017. These regulations place a legislative requirement on the Council to collate and publish, on an annual basis, a range of data on the amount and cost of facility time.

For reporting year 2020/21 233 employees were relevant trade union officials, all of which could have spent a proportion of their working hours on facility time. In terms of facility time as a proportion of their working hours 121 spent 0%, 94 spent 1%-50%, 7 spent 51%-99% and 11 spent 100%. The percentage of the total pay bill spent on facility time was 0.1%. The time spent on paid trade union activities as a percentage of total paid facility hours was 3.76%.



Independent auditor's report to the members of Glasgow City Council and the Accounts Commission

Reporting on the audit of the financial statements

Opinion on financial statements

I certify that I have audited the financial statements in the annual accounts of Glasgow City Council and its group for the year ended 31 March 2021 under Part VII of the Local Government (Scotland) Act 1973. The financial statements comprise the group and council-only Comprehensive Income and Expenditure Statements, Movement in Reserves Statements, Balance Sheets, and Cash-Flow Statements, the council-only Council Tax Income Account, Non-domestic Rates Income Account, Common Good Fund, Sundry Trusts and Funds, and notes to the financial statements, including a summary of significant accounting policies. The financial reporting framework that has been applied in their preparation is applicable law and International Financial Reporting Standards (IFRSs) as adopted by the European Union, and as interpreted and adapted by the Code of Practice on Local Authority Accounting in the United Kingdom 2020/21 (the 2020/21 Code).

In my opinion the accompanying financial statements:

- give a true and fair view in accordance with applicable law and the 2020/21 Code of the state of affairs of the council and its group as at 31 March 2021 and of the income and expenditure of the council and its group for the year then ended;
- have been properly prepared in accordance with IFRSs as adopted by the European Union, as interpreted and adapted by the 2020/21 Code; and
- have been prepared in accordance with the requirements of the Local Government (Scotland) Act 1973, The Local Authority Accounts (Scotland) Regulations 2014, and the Local Government in Scotland Act 2003.

Basis for opinion

I conducted my audit in accordance with applicable law and International Standards on Auditing (UK) (ISAs (UK)), as required by the Code of Audit Practice approved by the Accounts Commission for Scotland. My responsibilities under those standards are further described in the auditor's responsibilities for the audit of the financial statements section of my report. I was appointed under arrangements approved by the Accounts Commission on 7 January 2019. The period of total uninterrupted appointment is three years. I am independent of the council and its group in accordance with the ethical requirements that are relevant to my audit of the financial statements in the UK including the Financial Reporting Council's Ethical Standard, and I have fulfilled my other ethical responsibilities in accordance with these requirements. Non-audit services prohibited by the Ethical Standard were not provided to the council. I believe that the audit evidence I have obtained is sufficient and appropriate to provide a basis for my opinion. My audit opinion is consistent with the Annual Audit Report to the Finance and Audit Scrutiny Committee and the City Administration Committee.



Conclusions relating to going concern basis of accounting

I have concluded that the use of the going concern basis of accounting in the preparation of the financial statements is appropriate.

My evaluation of the Executive Director of Finance's assessment of the council's ability to continue to adopt the going concern basis of accounting included:

- considering the requirements of the Code of Practice on Local Authority
 Accounting in the United Kingdom for a council's financial statements to be
 prepared on a going concern basis on the assumption that the functions of the
 council will continue in operational existence for the foreseeable future
 because it can only be discontinued under statutory prescription
- considering whether the going concern disclosure in note 1 to the financial statements gives a full and accurate description of the Executive Director of Finance's assessment of going concern, including the identified risks and dependencies
- assessing the completeness of the going concern disclosures.

Based on the work I have performed, I have not identified any material uncertainties relating to events or conditions that, individually or collectively, may cast significant doubt on the council's ability to continue to adopt the going concern basis of accounting for a period of at least twelve months from when the financial statements are authorised for issue.

My approach to the audit

The scope of my audit of the financial statements includes:

- understanding the business of the council and the associated risks which could impact on the financial statements
- assessing the key systems of internal control, and establishing how weaknesses in these systems could impact on the financial statements
- identifying major transaction streams, balances and areas of estimation and understanding how the council will include these in the financial statements
- assessing the risks of material misstatement in the financial statements
- determining the nature, timing and extent of audit procedures necessary to provide me with sufficient audit evidence as to whether the financial statements are free of material misstatement.

Key audit matters: my assessment of risks of material misstatement

Key audit matters are those matters that, in my professional judgment, were of most significance in my audit of the financial statements of the current period and include the most significant assessed risks of material misstatement (whether or not due to fraud) I identified, including those which had the greatest effect on: the overall audit strategy, the allocation of resources in the audit; and directing the efforts of the audit team. These matters were addressed in the context of my audit of the financial



statements as a whole, and in forming my opinion thereon, and I do not provide a separate opinion on these matters.

separate opinion on these matters.				
Key audit matter and risk	Response			
	Audit procedures included: Understanding arrangements • obtaining an understanding of how the council has processed and controlled the Covid-19 related funding streams and payments. • obtaining an understanding of the controls in place to mitigate the risk of fraudulent claims against Covid-19 support grants and schemes. Testing • challenging the judgement of whether to account for various support grants as 'agent' or 'principal'. • assessing the accounting treatment of a sample of 'agent' and 'principal' transactions. • assessing whether any accruals, provisions or prepayments have been properly made in respect of the 2020/21 Code. Disclosures • assessing whether the additional income and expenditure has been properly disclosed in the financial			
financial statements. I considered there to be a significant risk that Covid-19 funding and expenditure was not recognised or disclosed appropriately in the financial statements.	statements in line with the 2020/21 Code and relevant guidance. • considering the management commentary reports on the Covid-19 related income and expenditure. Results			
	I found that Covid-19 funding streams were appropriately accounted for and disclosed in the financial statements.			
Valuation of Single Entity land and buildings	Audit procedures included:			
£2,243 million (2019/20 £2,314 million)	Controls			
Refer to	 obtaining an understanding of management's involvement in the 			



- Pages 25-36: Note 1 Statement of Accounting Policies
- Page 36: Note 3 Critical judgements made in applying accounting policies
- Pages 58 61: Note 19 Long Term Assets

Risk

Land and buildings are revalued on a five-year rolling basis.

The council held land and buildings with a Net Book Value of £2,243 million as at 31 March 2021. I consider this to be a significant risk due to the substantial degree of subjectivity in the valuation of land and buildings. Valuations are based on specialist and management assumptions and changes in these can result in material changes to valuations.

In addition, the council requires to satisfy itself that the carrying amounts of those assets not revalued at 31 March 2021 are not materially different to their current value.

As part of my risk assessment, I established that the latest guidance issued by the Royal Institute of Surveyors suggested that there may not be a requirement to report material uncertainty for 2020/21 valuations due to the impact of Covid-19. However, I recognised that this position could change through the period.

- valuation process to assess if appropriate oversight has occurred.
- critically assessing the approach that the council has adopted to assess the risk that assets not subject to valuation are materially misstated and consider the robustness of that approach.

Management Expert

 evaluating the competence, capabilities and objectivity of the professional valuer.

Assessing methodology and assumptions

- critically assessing the methodology used by the valuer by considering whether the valuations are in accordance with the RICS Valuation Professional Standards 'the Red Book'.
- critically assessing the reasonableness of valuations conducted by the professional valuer, including the use of any assumptions.
- challenging management's assessment of why it considers that land and buildings not revalued in 2020-21 are not materially misstated, including critically assessing the appropriateness of any assumptions.
- critically assessing the council's response to any changes in guidance issued by RICS.

Testing

 substantively testing the reconciliation between the financial ledger and the property asset register, including a sample of land and building assets revalued in the year.

Disclosures

 critically assessing the adequacy of the council's disclosures regarding the assumptions in relation to the valuation of land and buildings.

Results

I did not identify any material issues around the valuation of land and buildings.



Estimation in the valuation of the single entity pension liability

(£1,147 million, 19/20 £1,050 million)

Refer to

- Pages 25-36: Note 1 Statement of Accounting Policies
- Page 37: Note 4 Assumptions about the future and other sources of estimation uncertainty
- Page 47: Note 10 Material Items
- Pages 49 54: Note 13 Pension Costs

Risk

The council is an admitted body of Strathclyde Pension Fund and recognised a net pension liability of £1,147million as at 31 March 2021.

The Fund's latest triennial valuation was completed during the financial year and reflected in the updated pension liability at 31 March 2021.

The liability requires the use of an actuarial methodology using a number of assumptions including financial and demographic assumptions. These assumptions should reflect the profile of the council's employees and be based on appropriate data.

I consider this to be a significant risk because the methodology applied could have a material impact on the net pension liability accounted for in the financial statements. The basis of the assumptions should also be derived on a consistent basis year to year.

There is a risk that the assumptions and methodology used in the valuation of the council's pension obligation are not reasonable.

Risk of material misstatement in relation to the group accounts

Refer to

- Pages 91-92: Group Note 1 Group accounting policies
- Page 92: Group Note 2 Assumptions about the future and other sources of estimation uncertainty

Audit procedures included:

Controls

 critically assessing the arrangements for the provision of membership information to the actuary, together with any assumptions, to calculate the pension obligation.

Management Expert

 evaluating the competence, capabilities and objectivity of the actuary.

Benchmarking Assumptions

 through the work of an independent expert, challenging the key assumptions applied.

Testing

 agreeing the data provided by the council to the Strathclyde Pension Fund for use within the calculation of the scheme valuation.

Disclosures

- considering the adequacy of the disclosures regarding the sensitivity of the liability to the assumptions.
- assessing whether the disclosures are in accordance with the Code's requirements.

Results

I did not identify any material issues around the valuation of the pension liability.

Audit procedures included:

- In line with ISA 600, evaluating and reviewing the work performed by the component auditors in relation to the identified risks, including:
 - discussion with the component auditors on the audit approach to the risks identified



- Pages 105 109: Group Note 10 Pension Costs
- Page 110: Group Note 13 Long-term assets
- Page 111: Group Note 14 Investment Property

SEC Land and Buildings

£88 million (2019/20 £90 million)

The value of Scottish Events Campus land and buildings incorporated into the group is above group materiality.

Valuations are based on specialist and management assumptions and changes in these can result in material changes to valuations.

There is a risk that the assumptions used in the valuation estimates are unreasonable.

City Property Investments

£326 million (2019/20 £315 million)

The value of property investments incorporated into the group from City Property Glasgow (Investments) is above group materiality.

Valuations are based on specialist and management assumptions and changes in these can result in material changes to valuations.

There is a risk arising to valuation estimates from the use of assumptions in the valuations.

Glasgow Life Pension Liability

£109 million (2019/20 £53 million)

The value of the net pension liability incorporated into the group from Glasgow Life is above group materiality.

The liability requires the use of an actuarial methodology using a number of assumptions including financial and demographic assumptions.

There is a risk that the assumptions and methodology used in the valuation of Glasgow Life's pension obligation are not reasonable.

- assessment of relevant work of the component auditors and their judgements on the identified risks
- assessment on whether any further audit procedures are required.

Results

My planned audit procedures did not identify any issues around the material valuations in relation to the Group.



My application of materiality

Materiality for the single entity financial statements as a whole was set at £26.0m (19/20: £24.5m), based on 1% of gross expenditure on provision of services, with performance materiality set at £17.0M (19/20: £12.25m) and a reporting threshold of £0.25m (19/20: £0.25m).

Materiality for the group financial statements as a whole was set at £27.0m (19/20: £25.5m), based on 1% of gross expenditure on provision of services, with performance materiality set at £18.0M (19/20: £12.75m) and a reporting threshold of £0.25m (19/20: £0.25m).

In determining the levels of materially to be applied, I have taken account of my cumulative knowledge and understanding of Glasgow City Council, the specific control environment in operation during the year, and wider risks in the environment it operates in.

Responsibilities of the Executive Director of Finance, the Finance and Audit Scrutiny Committee and the City Administration Committee for the financial statements

As explained more fully in the Statement of Responsibilities, the Executive Director of Finance is responsible for the preparation of financial statements that give a true and fair view in accordance with the financial reporting framework, and for such internal control as the Executive Director of Finance determines is necessary to enable the preparation of financial statements that are free from material misstatement, whether due to fraud or error.

In preparing the financial statements, the Executive Director of Finance is responsible for assessing the council's ability to continue as a going concern, disclosing, as applicable, matters related to going concern and using the going concern basis of accounting unless deemed inappropriate.

The Finance and Audit Scrutiny Committee and the City Administration Committee are responsible for overseeing the financial reporting process.

Auditor's responsibilities for the audit of the financial statements

My objectives are to obtain reasonable assurance about whether the financial statements as a whole are free from material misstatement, whether due to fraud or error, and to issue an auditor's report that includes my opinion. Reasonable assurance is a high level of assurance, but is not a guarantee that an audit conducted in accordance with ISAs (UK) will always detect a material misstatement when it exists. Misstatements can arise from fraud or error and are considered material if, individually or in the aggregate, they could reasonably be expected to influence the economic decisions of users taken on the basis of these financial statements.

Irregularities, including fraud, are instances of non-compliance with laws and regulations. I design procedures in line with my responsibilities outlined above to detect material misstatements in respect of irregularities, including fraud. Procedures include:



- obtaining an understanding of the applicable legal and regulatory framework and how the council is complying with that framework;
- identifying which laws and regulations are significant in the context of the council;
- assessing the susceptibility of the financial statements to material misstatement, including how fraud might occur; and
- considering whether the audit team collectively has the appropriate competence and capabilities to identify or recognise non-compliance with laws and regulations.

The extent to which my procedures are capable of detecting irregularities, including fraud, is affected by the inherent difficulty in detecting irregularities, the effectiveness of the council's controls, and the nature, timing and extent of the audit procedures performed.

Irregularities that result from fraud are inherently more difficult to detect than irregularities that result from error as fraud may involve collusion, intentional omissions, misrepresentations, or the override of internal control. The capability of the audit to detect fraud and other irregularities depends on factors such as the skilfulness of the perpetrator, the frequency and extent of manipulation, the degree of collusion involved, the relative size of individual amounts manipulated, and the seniority of those individuals involved.

A further description of the auditor's responsibilities for the audit of the financial statements is located on the Financial Reporting Council's website www.frc.org.uk/auditorsresponsibilities. This description forms part of my auditor's report.

Reporting on other requirements

Opinion prescribed by the Accounts Commission on the audited part of the Remuneration Report

I have audited the part of the Remuneration Report described as audited. In my opinion, the audited part of the Remuneration Report has been properly prepared in accordance with The Local Authority Accounts (Scotland) Regulations 2014.

Statutory other information

The Executive Director of Finance is responsible for the statutory other information in the annual accounts. The statutory other information comprises the Management Commentary, Annual Governance Statement, Statement of Responsibilities and the unaudited part of the Remuneration Report.

My responsibility is to read all the statutory other information and, in doing so, consider whether the statutory other information is materially inconsistent with the financial statements or my knowledge obtained in the audit or otherwise appears to be materially misstated. If I identify such material inconsistencies or apparent material misstatements, I am required to determine whether this gives rise to a material misstatement in the financial statements themselves. If, based on the work I have performed, I conclude that there is a material misstatement of this statutory other information, I am required to report that fact. I have nothing to report in this regard.



My opinion on the financial statements does not cover the statutory other information and I do not express any form of assurance conclusion thereon except on the Management Commentary and Annual Governance Statement to the extent explicitly stated in the following opinions prescribed by the Accounts Commission.

Opinions prescribed by the Accounts Commission on Management Commentary and Annual Governance Statement

In my opinion, based on the work undertaken in the course of the audit:

- the information given in the Management Commentary for the financial year for which the financial statements are prepared is consistent with the financial statements and that report has been prepared in accordance with statutory guidance issued under the Local Government in Scotland Act 2003; and
- the information given in the Annual Governance Statement for the financial year for which the financial statements are prepared is consistent with the financial statements and that report has been prepared in accordance with the Delivering Good Governance in Local Government: Framework (2016).

Matters on which I am required to report by exception

I am required by the Accounts Commission to report to you if, in my opinion:

- adequate accounting records have not been kept; or
- the financial statements and the audited part of the Remuneration Report are not in agreement with the accounting records; or
- I have not received all the information and explanations I require for my audit
- there has been a failure to achieve a prescribed financial objective.

I have nothing to report in respect of these matters.

Conclusions on wider scope responsibilities

In addition to my responsibilities for the annual accounts, my conclusions on the wider scope responsibilities specified in the Code of Audit Practice, including those in respect of Best Value, are set out in my Annual Audit Report.

Use of my report

This report is made solely to the parties to whom it is addressed in accordance with Part VII of the Local Government (Scotland) Act 1973 and for no other purpose. In accordance with paragraph 120 of the Code of Audit Practice, I do not undertake to have responsibilities to members or officers, in their individual capacities, or to third parties.

John Cornett, FCPFA
Audit Director

4th Floor

8 Nelson Mandela Place

Glasgow G2 1BT

❖ The Scottish Public Services Ombudsman

If you have gone through the council's complaints process and are still unhappy, you have the right to take your complaint to the Scottish Public Services Ombudsman, Bridgeside House, 99 McDonald Road, Edinburgh, EH7 4NS. Tel: 0800 377 7330.

Generally, if you want to do this, you must contact the Ombudsman within one year.